





Distr. general 17 de septiembre de 2021 Español Original: inglés

Conferencia de las Partes en calidad de reunión de las Partes en el Acuerdo de París

Tercer período de sesiones

Glasgow, 31 de octubre a 12 de noviembre de 2021

Contribuciones determinadas a nivel nacional presentadas en virtud del Acuerdo de París

Informe de síntesis de la secretaría*

Resumen

Esta versión del informe de síntesis condensa la información de las 164 contribuciones determinadas a nivel nacional más recientes, comunicadas por las 191 Partes en el Acuerdo de París e inscritas en el registro provisional de contribuciones determinadas a nivel nacional al 30 de julio de 2021.

^{*} Se acordó publicar el presente documento tras la fecha de publicación prevista debido a circunstancias que escapan al control de quien lo presenta.



Índice

			Página							
	Abı	reviaciones	3							
I.	Res	umen	5							
II.	Ma	ndate	12							
III.	Background, scope and approach									
	A.	A. Background								
	B.	Scope	13							
	C.	Approach	14							
IV.	Synthesis of information contained in nationally determined contributions									
	A.	Overview	14							
	B.	Scope and coverage	15							
	C.	Time frames and/or periods of implementation	19							
	D.	D. Quantifiable information on the reference point (including, as appropriate, a base year)								
	E.	Assumptions and methodological approaches, including for estimating and accounting for anthropogenic greenhouse gas emissions and, as appropriate, removals								
	F.	Planning and implementation processes								
	G.	Mitigation co-benefits resulting from adaptation action and/or economic diversification plans								
	H.	Fairness and ambition in the light of national circumstances								
	I.	Contribution towards achieving the objective of the Convention as set out in its Article 2, and towards Article 2, paragraph 1(a), and Article 4, paragraph 1, of the Paris Agreement								
	J.	Adaptation	31							
	K.	Domestic mitigation measures	38							
	L.	Means of implementation	42							

Abreviaciones

AEC Acción para el Empoderamiento Climático

CDM clean development mechanism (mecanismo para un desarrollo limpio)

CDN contribución determinada a nivel nacional

CH₄ metano

CO₂ dióxido de carbono

CO₂ eq dióxido de carbono equivalente

COVID-19 enfermedad por el coronavirus de 2019

CP Conferencia de las Partes

CP/RA Conferencia de las Partes en calidad de reunión de las Partes en el

Acuerdo de París

CPDN contribución prevista determinada a nivel nacional

Directrices del Directrices del IPCC de 2006 para los inventarios nacionales de gases

IPCC de 2006 de efecto invernadero

GDP gross domestic product (producto interno bruto)

GEI gas de efecto invernadero

GWP-100† global warming potential values with a 100-year time-horizon

(valores del potencial de calentamiento atmosférico con un horizonte

temporal de 100 años)

HFC hidrofluorocarburo

IPCC Grupo Intergubernamental de Expertos sobre el Cambio Climático

IPPU industrial processes and product use (procesos industriales y uso de

productos)

IQR† interquartile range (intervalo entre cuartiles)

LT-LEDS long-term low-emission development strategies (estrategias de

desarrollo a largo plazo con bajas emisiones)

N₂O óxido nitroso

NF₃ trifluoruro de nitrógeno

ODS Objetivo de Desarrollo Sostenible

PCA potencial de calentamiento atmosférico

PFC perfluorocarburo

PNAD plan nacional de adaptación

REDD+ reducción de las emisiones debidas a la deforestación; reducción de las

emisiones debidas a la degradación forestal; conservación de las reservas forestales de carbono; gestión sostenible de los bosques; y aumento de las reservas forestales de carbono (decisión 1/CP.16,

párr. 70)

SF₆ hexafloruro de azufre

[†] Se utiliza únicamente en las figuras (en inglés).

SLCP†	short-lived climate pollutant (contaminante climático de corta vida)
SR1.5	Informe especial del Grupo Intergubernamental de Expertos sobre el Cambio Climático relativo al calentamiento global de 1,5 °C
SSP	Shared Socioeconomic Pathway (trayectoria socioeconómica compartida)
UTS	uso de la tierra, cambio de uso de la tierra y silvicultura

I. Resumen

- 1. El presente informe se ha elaborado atendiendo a las peticiones formuladas en la CP 21 y la CP/RA 2 de que la secretaría preparase un informe de síntesis sobre las CDN presentadas por las Partes¹. En vista de que la Conferencia de las Naciones Unidas sobre el Cambio Climático que debía celebrarse en Glasgow se aplazó de 2020 a 2021, y ante el impacto de la pandemia de COVID-19 en la preparación de las CDN, la secretaría informó a las Partes de que publicaría dos ediciones del informe de síntesis de las CDN: una versión inicial antes del 28 de febrero de 2021, y la versión completa antes de la reunión previa a la CP, prevista del 30 de septiembre al 2 de octubre de 2021.
- 2. En la presente versión completa del informe se sintetiza la información de las 164 CDN más recientes disponibles, correspondientes a las 191 Partes del Acuerdo de París, incluidas las 86 CDN nuevas o actualizadas comunicadas por 113 Partes, que estaban inscritas en el registro provisional de las CDN al 30 de julio de 2021, y que representan el 93,1 % del total de las emisiones mundiales de 2019, cuya cifra estimada es de 52,4 Gt de CO₂ eq, sin contar el UTS².
- 3. Las orientaciones impartidas por la CP y la CP/RA³ acerca de la información necesaria para los fines de la claridad, la transparencia y la comprensión de las CDN sirvieron de marco para sintetizar la información pertinente recogida en las CDN comunicadas, que se complementó con la síntesis de otra información incluida en las CDN pero no abarcada en las orientaciones. La información sintetizada se presenta de manera conjunta para todas las Partes representadas.
- 4. Casi todas las Partes⁴ proporcionaron la información necesaria para facilitar la claridad, la transparencia y la comprensión de sus CDN con arreglo a las orientaciones impartidas por la CP, y casi todas las Partes que presentaron CDN nuevas o actualizada aplicaron ya las orientaciones adicionales pertinentes formuladas por la CP/RA.
- 5. Todas las Partes proporcionaron información sobre las metas de mitigación o los beneficios secundarios de mitigación derivados de medidas de adaptación y/o los planes de diversificación económica. Las metas de mitigación van desde metas absolutas de reducción de las emisiones para el conjunto de la economía hasta estrategias, planes y medidas para el desarrollo con bajas emisiones. En sus CDN:
- a) La mayoría de las Partes presentaron metas de mitigación cuantificadas en forma de metas numéricas claras, mientras que algunas incluyeron entre los componentes de sus CDN estrategias, medidas y planes sobre los que no hay información cuantificable;
- b) La mayoría de las Partes comunicaron metas para el conjunto de la economía, que abarcaban todos o casi todos los sectores definidos en las Directrices del IPCC de 2006, y aumentó el número de Partes que pasaron a establecer metas absolutas de reducción de las emisiones en sus CDN nuevas o actualizadas;
- c) En lo que respecta a los GEI, casi todas las CDN abarcan las emisiones de CO_2 , la mayoría de ellas cubre las de CH_4 y N_2O , muchas, las de HFC y algunas, las de PFC, SF_6 y NF_3 ;
- d) Algunas Partes proporcionaron información sobre los beneficios secundarios de mitigación resultantes de sus medidas de adaptación y/o planes de diversificación económica, mayoritariamente en combinación con otras metas;

¹ Decisión 1/CMA.2, párr. 10.

² A menos que se indique lo contrario, en este informe los totales de emisiones de GEI mundiales y submundiales excluyen las emisiones procedentes de la silvicultura y el uso de la tierra o UTS.

³ Decisiones 1/CP.21, párr. 27, y 4/CMA.1 y su anexo I.

⁴ En este informe se utilizan los siguientes términos para indicar el porcentaje de Partes cuyas CDN mencionan una información determinada: "unas pocas" cuando son menos del 10 %; "algunas" cuando son del 10 % al 40 %; "muchas" cuando son del 41 % al 70 %; "la mayoría" cuando la proporción es del 71 % al 90 %; y "casi todas" cuando el porcentaje es superior al 90 %.

- e) La mayoría de las Partes que presentaron CDN nuevas o actualizadas han reforzado su compromiso de reducir o limitar las emisiones de GEI para 2025 y/o 2030, demostrando así un aumento de la ambición para hacer frente al cambio climático.
- 6. Casi todas las Partes comunicaron un plazo de aplicación de sus CDN que finalizaba en 2030, mientras que, en el caso de unas pocas, el plazo finalizaba en 2025, 2035, 2040 o 2050. Muchas Partes señalaron el 1 de enero de 2021 como fecha de inicio de la aplicación de su CDN; muchas otras indicaron que habían empezado a aplicar su CDN en 2020 o antes; y algunas Partes empezarán a hacerlo a partir de 2022.
- 7. La mayoría de las Partes proporcionaron información cuantificada sobre sus metas de mitigación y puntos de referencia. De las Partes que presentaron CDN nuevas o actualizadas, la mayoría actualizaron la base para definir sus metas, incluidos los puntos de referencia y/o los "escenarios en que todo sigue igual". Aunque esas actualizaciones permiten presentar CDN de mayor calidad, en el caso de algunas Partes dan lugar a cambios significativos en los niveles de emisión estimados para 2025 y 2030, por razones distintas de la introducción de cambios en los niveles de las metas.
- 8. La mayoría de las Partes proporcionaron información sobre la cooperación voluntaria en el marco del artículo 6 del Acuerdo de París. Casi todas ellas declararon que tenían previsto utilizar o posiblemente utilizarían al menos un tipo de cooperación voluntaria. Al mismo tiempo, algunas Partes establecieron límites cualitativos al recurso a la cooperación voluntaria para alcanzar sus metas de mitigación.
- 9. De las Partes que comunicaron CDN nuevas o actualizadas, la proporción que indicó prever o considerar posible recurrir a al menos un tipo de cooperación voluntaria casi se ha duplicado (del 44% al 87 %) desde sus CDN anteriores. Del mismo modo, la proporción de las Partes que han establecido límites cualitativos a su recurso a la cooperación voluntaria se ha duplicado (del 19 % al 39 %) desde sus CDN anteriores.
- 10. El nivel total de emisiones de GEI a escala mundial (sin UTS), teniendo en cuenta la aplicación de las últimas CDN de todas las Partes en el Acuerdo de París, se estima en unas 54,8 (52,8-56,8) Gt de CO₂ eq en 2025⁵ y 55,1 (51,7-58,4) Gt de CO₂ eq en 2030⁶, lo cual significa que:
- a) En 2025, serán un 58,6 % superiores al nivel de 1990 (34,6 Gt de CO_2 eq), un 15,8 % superiores al nivel de 2010 (47,3 Gt de CO_2 eq) y 4,5 % superiores al nivel de 2019 (52,4 Gt de CO_2 eq);
- b) En 2030, serán un 59,3 % superiores al nivel de 1990, un 16,3 % superiores al nivel de 2010 y un 5,0 % superiores al nivel de 2019.
- 11. En comparación, se estima que las emisiones totales de GEI de las Partes que comunicaron CDN nuevas o actualizadas serán de 24,4 Gt de CO₂ eq en 2019, y que los niveles totales de emisiones de GEI resultantes de la aplicación de sus CDN serán aproximadamente 23,5 (22,8-24,2) Gt de CO₂ eq en 2025 y 21,4 (20,3-22,6) Gt de CO₂ eq en 2030, lo que supone una reducción del 3,5 % (3,1-3,8 %) para 2025 y del 11,3 % (10,6-12,1 %) para 2030 con respecto a las emisiones totales de GEI estimadas para esos años según sus CDN anteriores. En términos absolutos, los niveles de emisión de este grupo de Partes previstos para 2025 y 2030 son ahora inferiores a los de sus anteriores CDN en 0,84 (0,77-0,91) Gt de CO₂ eq y 2,73 (2,68-2,78) Gt de CO₂ eq, respectivamente. En comparación

A menos que se indique otra cosa, en este informe se han utilizado los valores de PCA con un horizonte temporal de 100 años recogidos en el AR6. En el caso de las CDN que incluyen estimaciones de emisiones de GEI calculadas utilizando otros valores de PCA (por ejemplo, los recogidos en anteriores informes de evaluación), se ha aplicado un factor de conversión. En el apéndice 3 del presente documento se puede obtener más información, entre otras cosas sobre los métodos y enfoques de estimación.

⁶ A menos que se indique otra cosa, en este informe, el promedio de la cuantificación va seguido de un intervalo que representa los valores mínimo y máximo tras la agregación, ya que varias Partes incluyeron elementos condicionales e incondicionales en sus CDN y, en algunos casos, presentaron intervalos de valores para ambos.

con el nivel de 2010, se estima ahora que las emisiones totales de GEI de estas Partes serán un 3,4 % (0,6-6,2 %) inferiores en 2025 y un 11,9 % (7,3-16,6 %) inferiores en 2030.

- 12. El nivel total de emisiones de GEI a nivel mundial, teniendo en cuenta la aplicación plena de las últimas CDN en su totalidad (incluidos sus elementos condicionales), implica la posibilidad de que las emisiones mundiales alcancen su punto máximo antes de 2030, pues se estima que el límite inferior del nivel de emisiones para 2030 (51,76 Gt de CO₂ eq) sería hasta un 1,4 % inferior al nivel de emisiones de 2019 (52,4 Gt de CO₂ eq) y un 2,1 % inferior al límite inferior del nivel de emisiones estimado para 2025 (52,8 Gt de CO₂ eq). La aplicación de los elementos más condicionales depende del acceso a mayores recursos financieros, la transferencia de tecnología, la cooperación técnica y el apoyo para el fomento de la capacidad; de la disponibilidad de mecanismos de mercado; y de la capacidad de absorción de los bosques y otros ecosistemas.
- 13. Se espera que el nivel total de emisiones de GEI en 2030, teniendo en cuenta la aplicación de las últimas CDN en su totalidad, sea un 16,3 % superior al nivel de 2010. Según el SR1.5⁷, para estar en correspondencia con las trayectorias de las emisiones mundiales que evitan rebasar el objetivo de los 1,5 °C o lo rebasan de manera limitada, las emisiones antropógenas netas de CO₂ a nivel mundial deben disminuir en un 45 % aproximadamente con respecto al nivel de 2010 para el año 2030, y alcanzar el valor cero neto en torno a 2050. A fin de mantener el calentamiento global por debajo de los 2 °C, para 2030 las emisiones de CO₂ tienen que disminuir aproximadamente en un 25 % con respecto al nivel de 2010 y alcanzar el valor cero neto alrededor de 2070.
- 14. En el contexto del presupuesto de carbono que se correspondería con un 50 % de probabilidad de limitar el calentamiento a 1,5 °C, las emisiones acumuladas de CO₂ en 2020-2030, según las CDN más recientes, probablemente utilizarían el 89 % del presupuesto de carbono restante, dejando un presupuesto de carbono para después de 2030 de alrededor de 55 Gt de CO₂, lo que equivale a las emisiones medias anuales de CO₂ en 2020-2030. Del mismo modo, en el contexto del presupuesto que se correspondería con una buena probabilidad de mantener el calentamiento por debajo de los 2 °C, las emisiones acumuladas de CO₂ en 2020-2030, según las CDN más recientes, probablemente utilizarían alrededor del 39 % del presupuesto de carbono restante.
- 15. De la información recogida en los párrafos 10, 13 y 14 se desprende que urge aumentar significativamente el nivel de ambición de las CDN de aquí a 2030 o sobrepasar considerablemente las cifras previstas en las CDN más recientes, o una combinación de ambas cosas, para alcanzar los niveles de emisión óptimos en términos de costes que se sugieren en muchos de los escenarios considerados por el IPCC para mantener el calentamiento muy por debajo de los 2 °C o limitarlo a 1,5 °C. Si las emisiones no se reducen de aquí a 2030, tendrán que reducirse sustancialmente a partir de entonces para compensar la lentitud con la que se inicia el camino hacia las emisiones netas cero. El SR1.5 señala que lograr unas emisiones netas de CO₂ de valor cero constituye un requisito previo para detener el calentamiento a cualquier nivel.
- 16. Algunas Partes proporcionaron información sobre visiones, estrategias y metas de mitigación a largo plazo hasta 2050 y más allá, en las que hacían referencia a la neutralidad climática, la neutralidad en carbono, la neutralidad de los GEI o las emisiones netas de valor cero. Se estima que el nivel total de emisiones de GEI de estas Partes será de 14,2 (13,6 a 14,8) Gt de CO₂ eq en 2030, lo que supone una reducción del 26 % (23-29 %) con respecto al nivel de 2010.

⁷ IPCC. 2018. IPCC Special Report on the Impacts of Global Warming of 1.5 °C above Pre-industrial Levels and Related Global Greenhouse Gas Emission Pathways in the Context of Strengthening the Global Response to the Threat of Climate Change, Sustainable Development, and Efforts to Eradicate Poverty. Masson-Delmotte, P. Zhai, H-O. Pörtner y otros. (eds.). Ginebra: Organización Meteorológica Mundial. Puede consultarse en https://www.ipcc.ch/sr15/.

- 17. Teniendo presente la incertidumbre inherente a estas estimaciones a largo plazo, la información indica que el nivel total de emisiones de GEI de estas Partes podría ser entre un 84 % y un 89 % inferior en 2050 que en 2019, con unas emisiones anuales per cápita estimadas en 1,0-1,3 t de CO₂ eq. Los niveles mundiales de emisión per cápita para 2050 correspondientes a un calentamiento muy inferior a los 2 °C y que se limite a 1,5 °C son muy similares: 1,6-2,4 t de CO₂ eq y 0,6-1,2 t de CO₂ eq, respectivamente.
- 18. Casi todas las Partes explicaron su enfoque para la preparación y aplicación de las CDN. Muchas vincularon sus CDN a su compromiso de transición hacia una economía sostenible y/o con bajas emisiones de carbono y resiliente, teniendo en cuenta factores sociales, ambientales y económicos, además de los ODS. Además, muchas Partes indicaron haber integrado las metas, objetivos y políticas de sus CDN en los procesos legislativos, regulatorios y de planificación nacionales a fin de asegurar su implementación.
- 19. Muchas Partes destacaron la coherencia de políticas y las sinergias existentes entre sus medidas nacionales de mitigación⁸ y sus prioridades de desarrollo, entre ellas los ODS y, en algunos casos en los que las Partes habían comunicado CDN nuevas o actualizadas, las estrategias de desarrollo a largo plazo con bajas emisiones y la recuperación verde tras la pandemia de COVID-19.
- 20. Muchas Partes hicieron alusión a arreglos formales existentes para la consulta con los interesados del ámbito nacional. La mayoría de ellas indicaron que las medidas para consultar con los interesados y recabar su implicación se llevaban a cabo de manera inclusiva y participativa, y algunas Partes mencionaron específicamente la celebración de consultas con perspectiva de género.
- 21. Las Partes son cada vez más conscientes⁹ de que la integración de la perspectiva de género puede ser un medio de aumentar la ambición y la eficacia de su acción climática. Muchas Partes proporcionaron información relacionada con el género en sus CDN y muchas afirmaron que tendrían en cuenta el género al aplicarlas¹⁰. De las Partes que habían mencionado el género en sus anteriores CDN, la mayoría hicieron un tratamiento más detallado de la cuestión en sus CDN nuevas o actualizadas. Algunas incluyeron información sobre cómo se había incorporado o se preveía incorporar la perspectiva de género en la aplicación de las CDN.
- 22. Algunas Partes describieron el papel de las comunidades locales y el papel, la situación y los derechos de los pueblos indígenas en el contexto de sus CDN, para lo cual detallaron aquellas vulnerabilidades específicas de los pueblos indígenas que eran propias de sus circunstancias, señalaron la importancia de aprovechar los conocimientos indígenas y locales para reforzar la acción en la esfera climática, y explicaron los arreglos que permitían una mayor participación y contribución de los pueblos indígenas a la acción climática.
- 23. Casi todas las Partes proporcionaron información sobre el uso de uno o más elementos de la AEC¹¹ para promover la aplicación de actividades de mitigación y adaptación y, en sus CDN nuevas o actualizadas, las Partes, de manera general, comunicaron con mayor claridad y detalle sus principios generales, logros pasados, compromisos futuros y necesidades y carencias en relación con la AEC.

⁸ En este informe, por medidas (nacionales) de mitigación se entienden las políticas y medidas específicas de ámbito nacional que contribuyen a lograr los objetivos de mitigación señalados en las CDN, incluidas las medidas de adaptación y los planes de diversificación económica que tienen beneficios secundarios de mitigación.

⁹ La proporción de Partes que aluden al género y lo consideran una cuestión transversal en las CDN nuevas o actualizadas ha aumentado significativamente respecto de sus CDN anteriores.

Para obtener más información sobre el género en el contexto de la Convención Marco, véase https://unfccc.int/topics/gender/workstreams/chronology-of-gender-in-the-intergovernmental-process.

Por AEC se entiende la labor que se realiza en virtud del artículo 12 del Acuerdo de París; su objetivo es empoderar a todos los miembros de la sociedad para que participen en la acción climática a través de la educación, la formación, la sensibilización del público, la participación del público, el acceso del público a la información y la cooperación internacional en estas cuestiones (los seis elementos de la AEC).

- 24. La mayoría de las Partes incluyeron información relacionada con la adaptación en sus CDN. Algunos de los componentes de adaptación fueron denominados comunicaciones de adaptación. Las Partes proporcionaron información, en particular, sobre la investigación relacionada con la adaptación; las vulnerabilidades; las medidas de adaptación, en particular los PNAD y las medidas sectoriales; las medidas de contingencia; las sinergias con la mitigación y con otros marcos mundiales; y la vigilancia y evaluación de la labor de adaptación.
- 25. En comparación con las CPDN, son más las CDN que contienen información sobre la adaptación. Los componentes de adaptación de las CDN, cuando se incluyen, indican una mayor atención a la planificación nacional de la adaptación, en particular al proceso de formulación y ejecución de los PNAD. Las CDN nuevas o actualizadas incluyen, en comparación con las CDN anteriores de las mismas Partes, más información sobre las metas cuantitativas de adaptación con un plazo determinado y los marcos de indicadores asociados a ellas, vínculos más específicos entre la labor de adaptación y la destinada al logro de los ODS, e información más específica sobre las sinergias y los beneficios mutuos entre la adaptación y la mitigación.
- 26. En cuanto a las prioridades de adaptación, las CDN revelan que las Partes siguen centrándose en la producción de alimentos y la seguridad nutricional, los recursos de agua dulce, los ecosistemas terrestres y de humedales, la salud humana, los sectores económicos y servicios clave, la gestión del riesgo de desastres y la alerta temprana, los hábitats humanos y las zonas urbanas, las zonas costeras y la elevación del nivel del mar, los ecosistemas oceánicos, y los medios de vida y la pobreza.
- 27. Casi todas las Partes destacaron que las medidas nacionales de mitigación constituían instrumentos clave para alcanzar las metas de mitigación de sus CDN y/o sus metas para sectores o esferas como el abastecimiento de energía, el transporte, los edificios, la industria, la agricultura, la UTS y los residuos. De las Partes que proporcionaron información sobre sus metas por sectores o esferas, solo algunas indicaron medidas para la industria.
- 28. Las medidas nacionales de mitigación para la generación de energía renovable fueron las más mencionadas por las Partes, seguidas de las medidas para aumentar la eficiencia energética. Algunas Partes comunicaron metas cuantitativas para la proporción de energía renovable en la generación de electricidad para 2030 (del 15 % al 100 %); y muchas de esas metas porcentuales se sitúan dentro o por encima del intervalo del 47-65 % que, según el IPCC, se corresponde con trayectorias que limitan el calentamiento a 1,5 °C¹². En el caso de las Partes que comunicaron CDN nuevas o actualizadas, la generación de energía renovable siguió siendo, como en las CDN anteriores, la opción de mitigación más frecuente, y la proporción de Partes que indicaron esta opción aumentó considerablemente desde las CDN anteriores (del 48 % al 85 %).
- 29. Con frecuencia se señaló que la generación de energía renovable y la transición hacia combustibles con bajas o nulas emisiones de carbono eran relevantes para reducir la intensidad de carbono de la electricidad y otros combustibles, por ejemplo aumentando la tasa de electrificación del abastecimiento y electrificando el uso final de la energía. El aumento de la eficiencia energética y la transición a modos de transporte más eficientes se mencionaron a menudo en relación con la reducción de la demanda energética. En todas las esferas prioritarias de mitigación, las Partes indicaron con frecuencia la valorización energética de los desechos, la mejora de la gestión del estiércol y de los rebaños, y la sustitución de los gases fluorados como opciones clave de mitigación para la reducción de las emisiones distintas del CO₂. Las Partes suelen vincular las medidas al concepto de economía circular¹³, lo que incluye la reducción y el reciclaje de residuos. Con frecuencia, la tarificación del carbono figuraba entre los medios para incentivar eficazmente los

¹² Intervalo entre cuartiles de la proporción mundial de energía renovable en la generación de electricidad para 2030 que, según el SR1.5, se corresponde con las trayectorias de emisión que limitan el calentamiento a 1,5 °C con un rebasamiento nulo o limitado.

Por economía circular se entiende el uso continuo de los recursos y la minimización de los desechos con el fin de reducir la demanda de explotación de nuevos recursos, entre ellos los recursos minerales, los combustibles fósiles y la biomasa.

comportamientos y tecnologías con bajas emisiones de carbono, pues ponía precio a las emisiones de GEI.

- 30. En cuanto a las medidas para mejorar el secuestro de carbono en el suelo o la vegetación, las medidas declaradas con más frecuencia fueron la forestación, la reforestación y la revegetación, la gestión sostenible de los bosques y la reducción de la deforestación y de la degradación de los bosques. Muchas Partes que son países en desarrollo calificaron la reducción de la deforestación de prioridad con alto potencial de mitigación, entre otras cosas mediante la ejecución de actividades de REDD+.
- 31. En el SR1.5 se señalan las opciones de mitigación que se consideran pertinentes para emprender trayectorias compatibles con limitar el calentamiento a 1,5 °C, entre ellas:
- a) Detener para 2030 las inversiones en procesos que utilicen carbón sin medidas de mitigación. Unas pocas Partes comunicaron medidas en este sentido, como la eliminación progresiva, para 2025, de la generación de electricidad con carbón sin medidas de mitigación;
- b) Eliminar progresivamente la venta de vehículos de pasajeros propulsados por combustibles fósiles para 2035-2050. Unas pocas Partes comunicaron medidas en este sentido, entre ellas la prohibición de matricular vehículos diésel y de gasolina nuevos después de 2030;
- c) Exigir que los edificios de nueva construcción presenten un consumo energético con emisiones próximas a cero para 2020. Algunas Partes comunicaron medidas en este sentido, como la de exigir que los nuevos edificios construidos a partir del 1 de enero de 2020 tengan un consumo de energía con emisiones próximas a cero;
- d) Ampliar la cubierta forestal para 2030. Unas pocas Partes comunicaron metas cuantitativas para aumentar la cubierta forestal nacional, como aumentar la cubierta forestal hasta el 60 % del territorio nacional sin competir por la tierra con el sector agrícola.
- 32. Algunas Partes tuvieron en consideración los beneficios secundarios de mitigación resultantes de sus medidas de adaptación y/o planes de diversificación económica. En sus CDN nuevas o actualizadas, fueron más las Partes que informaron sobre los beneficios secundarios de mitigación derivados de las medidas de adaptación y los planes de diversificación económica, y aportaron información sobre proyectos, medidas y actividades específicas y sobre los beneficios secundarios resultantes, en comparación con la información aportada en sus CDN anteriores. También fueron más las Partes que proporcionaron información sobre su apreciación de las consecuencias sociales y económicas de las medidas de respuesta al cambio climático, y de la transición justa y/o la diversificación económica.
- 33. Entre las medidas de adaptación y los planes de diversificación económica con beneficios secundarios de mitigación se citaron las actividades de forestación y reforestación, la agricultura climáticamente inteligente, la reducción del desperdicio de alimentos, la agricultura vertical, la adaptación de los ecosistemas costeros, los planes de conservación para las zonas protegidas, las soluciones basadas en la naturaleza, el aumento de la proporción de fuentes renovables en la generación de energía, el aumento de la eficiencia energética, la captura y el almacenamiento de dióxido de carbono, el cambio de combustibles y las reformas del precio de los combustibles en el sector del transporte y la transición a la economía circular en aras de una mejor gestión de los residuos.
- 34. Casi todas las Partes mencionaron algunos o todos los medios de aplicación en sus CDN, aunque con importantes variaciones en cuanto la estructura y el grado de detalle de esa información. Si bien algunas Partes incluyeron una sección específicamente dedicada a los medios de aplicación o secciones aparte para la financiación, la tecnología y/o el fomento de la capacidad, muchas hicieron mención o alusión a aspectos relacionados con los medios de aplicación en otras secciones de sus CDN.
- 35. Algunas Partes proporcionaron estimaciones cuantitativas de las necesidades de apoyo financiero para la aplicación de sus CDN. En sus CDN nuevas o actualizadas, algunas Partes aportaron estimaciones cuantitativas de las necesidades de apoyo financiero, que en muchos casos eran estimaciones cuantitativas actualizadas y en muchas otras estimaciones presentadas por primera vez.

- 36. Muchas Partes señalaron ciertas tecnologías a las que tenían intención de recurrir para aplicar sus medidas de adaptación y mitigación, como los electrodomésticos energéticamente eficientes, las tecnologías de energía renovable, los vehículos de emisiones cero o muy bajas, los combustibles mezclados y la agricultura climáticamente inteligente. Además, las principales esferas en que las Partes declararon tener necesidades tecnológicas fueron la energía, la agricultura, el agua, los residuos, el transporte y la observación del clima y la alerta temprana.
- 37. Muchas Partes señalaron que el fomento de la capacidad era un requisito previo para la aplicación de las CDN. Se señalaron necesidades de fomento de la capacidad para formular políticas, integrar la mitigación y la adaptación en los procesos de planificación sectorial, acceder a la financiación y aportar la información necesaria a los fines de la claridad, la transparencia y la comprensión de las CDN. En comparación con las CDN anteriores, en las CDN nuevas o actualizadas fueron más las Partes que declararon sus necesidades de fomento de la capacidad para la adaptación.
- 38. Algunas Partes se refirieron a las posibles repercusiones de pandemia de COVID-19 en sus CDN nuevas o actualizadas. Los efectos a largo plazo de la correspondiente modificación de las emisiones nacionales y mundiales de GEI dependerán de la duración de la pandemia y de la naturaleza y la escala de las medidas de recuperación. En este momento, no está clara la manera en que la caída observada en las emisiones totales de CO₂ en 2019 y 2020 (estimada en alrededor del 7 % en la contribución del Grupo de Trabajo I al AR6 (recuadro temático, o *cross-chapter box*, 6.1)¹⁴) asociada a las repercusiones de la COVID-19 y al efecto de los paquetes de recuperación global podría afectar a los niveles de las emisiones mundiales GEI en 2025 y 2030.

¹⁴ IPCC. 2021. Climate Change 2021: The Physical Science Basis. Contribution of Working Group I to the Sixth Assessment Report of the Intergovernmental Panel on Climate Change. Masson-Delmotte, P. Zhai, H-O. Pörtner y otros. (eds.). Cambridge: Cambridge University Press. Puede consultarse en: https://www.ipcc.ch/report/ar6/wg1/.

II. Mandate

- 39. Under Article 4, paragraph 2, of the Paris Agreement, each Party is to prepare, communicate and maintain successive NDCs that it intends to achieve. The communicated NDCs are to be recorded in a public registry maintained by the secretariat.¹⁵
- 40. COP 21 invited Parties to communicate their first NDC no later than when the Party submits its respective instrument of ratification, acceptance or approval of or accession to the Paris Agreement. A Party is also considered to have satisfied this provision, unless the Party decides otherwise, if it had communicated an INDC prior to becoming a Party to the Paris Agreement.¹⁶
- 41. COP 21 requested Parties whose INDC pursuant to decision 1/CP.20 contains a time frame:
- (a) Up to 2025: to communicate by 2020 a new NDC, and to do so every five years thereafter pursuant to Article 4, paragraph 9, of the Paris Agreement;
- (b) Up to 2030: to communicate or update by 2020 their NDC, and to do so every five years thereafter pursuant to Article 4, paragraph 9, of the Paris Agreement.¹⁷
- 42. COP 21 decided that Parties shall submit their NDCs to the secretariat at least 9–12 months in advance of the relevant CMA session with a view to facilitating the clarity, transparency and understanding of the NDCs, including through a synthesis report prepared by the secretariat.¹⁸
- 43. Recalling that decision, CMA 2 requested the secretariat to make the synthesis report available to COP 26.¹⁹

III. Background, scope and approach

A. Background

- 44. Owing to the circumstances related to the COVID-19 pandemic, the Bureau of the governing bodies, at its meeting on 28 May 2020, decided to postpone from November 2020 to November 2021 the Glasgow Conference, including COP 26.²⁰
- 45. The pandemic has had an adverse impact on many Parties' NDC preparation process, leading to challenges in meeting the timelines stipulated in decision 1/CP.21.
- 46. In view of the postponement of the Glasgow Conference and the impact of the pandemic on the NDC preparation process, the secretariat notified Parties on 13 August 2020 that it was planning to publish two editions of the NDC synthesis report: an initial version by 28 February 2021 based on the NDCs recorded in the interim NDC registry as at 31 December 2020; and the full version containing all the latest information, to be made available to COP 26 in accordance with decision 1/CMA.2.

Until the modalities and procedures for the operation and use of the public registry have been finalized under the Subsidiary Body for Implementation, NDCs are being recorded in the interim NDC registry (available at https://www4.unfccc.int/sites/ndcstaging/Pages/Home.aspx).

¹⁶ Decision 1/CP.21, para. 22.

¹⁷ Decision 1/CP.21, paras. 23–24.

¹⁸ Decision 1/CP.21, para. 25.

¹⁹ Decision 1/CMA.2, para. 10.

The notification is available at https://unfccc.int/sites/default/files/resource/message to parties and observers dates of cop 26.pdf.

- 47. The initial version of the NDC synthesis report, along with its three technical addenda, was published on the UNFCCC website on 26 February 2021.²¹ It synthesizes information from 48 NDCs, representing 75 Parties, submitted as at 31 December 2020 as new or updated NDCs in response to paragraphs 23–24 of decision 1/CP.21, or as new NDCs in case the Party's INDC was not converted automatically in accordance with paragraph 22 of that decision.
- 48. The secretariat notified Parties on 4 March 2021 that it planned to publish the full version of the NDC synthesis report in advance of the pre-COP meeting, scheduled for 30 September to 2 October 2021.²² This full version has been prepared on the basis of the NDCs recorded in the interim NDC registry as at 30 July 2021.
- 49. Further, on 3 September 2021, the secretariat notified Parties²³ that in order to ensure that COP 26 has before it the latest information available, the secretariat will issue an update of the key findings from the report shortly before its start, by 25 October 2021. The update will also cover new or updated NDCs submitted to the secretariat between 31 July and 12 October 2021.

B. Scope

- 50. This is the full version of the NDC synthesis report being prepared for COP 26. It synthesizes information from the 164 latest available NDCs, representing all 191 Parties (as at 30 July 2021) to the Paris Agreement,²⁴ recorded in the interim NDC registry as at 30 July 2021.²⁵
- 51. The 164 NDCs comprise 86 new or updated NDCs from 113 Parties²⁶ (of which 48 NDCs covered by the initial version of the NDC synthesis report and 38 new or updated NDCs communicated between 1 January and 30 July 2021²⁷) and 78 NDCs from Parties that have not yet communicated new or updated NDCs in response to paragraphs 23–24 of decision 1/CP.21.
- 52. Under Article 4, paragraph 8, of the Paris Agreement, in communicating their NDCs, Parties are to provide the information necessary for clarity, transparency and understanding in accordance with decision 1/CP.21 and any relevant decisions of the CMA.

Available at https://unfccc.int/process-and-meetings/the-paris-agreement/nationally-determined-contributions-ndcs/ndc-synthesis-report.

The notification is available at https://unfccc.int/sites/default/files/resource/notification_to-parties_ndc_synthesis_report.pdf.

The message to Parties is available at https://unfccc.int/documents/306494.

The European Union and its 27 member States communicated one joint NDC in accordance with Article 4, paras. 16–18, of the Paris Agreement, which for this report has been counted as one NDC representing 28 Parties.

A list of the NDCs covered by this version of the NDC synthesis report is available at https://unfccc.int/process-and-meetings/the-paris-agreement/the-paris-agreement/nationally-determined-contrinutions-ndcs/NDC-submissions.

Andorra, Angola, Argentina, Armenia, Australia, Bangladesh, Barbados, Bhutan, Bosnia and Herzegovina, Brazil, Brunei Darussalam, Cabo Verde, Cambodia, Canada, Chile, Colombia, Costa Rica, Cuba, Democratic People's Republic of Korea, Dominican Republic, Ecuador, Ethiopia, European Union (and its 27 member States), Fiji, Georgia, Grenada, Guinea, Honduras, Iceland, Indonesia, Israel, Jamaica, Japan, Kenya, Lao People's Democratic Republic, Lebanon, Malawi, Malaysia, Maldives, Marshall Islands, Mexico, Monaco, Mongolia, Montenegro, Morocco, Namibia, Nepal, New Zealand, Nicaragua, Nigeria, North Macedonia, Norway, Oman, Panama, Papua New Guinea, Paraguay, Peru, Philippines, Republic of Korea, Republic of Moldova, Russian Federation, Rwanda, Saint Lucia, Samoa, Sao Tome and Principe, Senegal, Seychelles, Sierra Leone, Singapore, Solomon Islands, Somalia, Sri Lanka, Sudan, Suriname, Switzerland, Thailand, Tonga, United Arab Emirates, United Kingdom of Great Britain and Northern Ireland, Ukraine, United Republic of Tanzania, United States of America, Uruguay, Vanuatu, Viet Nam and Zambia.

Three new or updated NDCs received within 12 hours after the deadline of 11.59 p.m. Central European Summer Time on 30 July 2021 are covered by this full version of the NDC synthesis report to reflect as many such NDCs as possible.

- 53. For first NDCs, including those communicated or updated by 2020, this information may cover, as appropriate, quantifiable information on the reference point (including, as appropriate, a base year); time frames and/or periods of implementation; scope and coverage; planning processes; assumptions and methodological approaches, including for estimating and accounting for anthropogenic GHG emissions and, as appropriate, removals; and how the Party considers that its NDC is fair and ambitious in the light of its national circumstances, and how it contributes towards achieving the objective of the Convention as set out in its Article 2.²⁸
- 54. CMA 1 adopted further guidance on the information necessary for clarity, transparency and understanding of NDCs. In communicating their second and subsequent NDCs, Parties shall provide the information necessary for clarity, transparency and understanding contained in annex I to decision 4/CMA.1 as applicable to their NDCs. In addition, CMA 1 strongly encouraged Parties to provide this information in relation to their first NDC, including when communicating or updating it by 2020.²⁹
- 55. The guidance on the information necessary for clarity, transparency and understanding is without prejudice to the inclusion of components other than information on mitigation in an NDC. 30

C. Approach

- 56. The guidance on the information necessary for clarity, transparency and understanding of NDCs was used as a framework for synthesizing the relevant information contained in the communicated NDCs,³¹ which was supplemented by the synthesis of other information included in the NDCs but not covered by the guidance, such as on adaptation, means of implementation necessary for NDC implementation, domestic mitigation measures,³² and economic diversification plans and response measures.
- 57. The synthesis covers only the information communicated by Parties in their NDCs and the synthesized information is presented for all those Parties taken together.
- 58. In this report, the following terms are used to indicate the percentage of Parties whose NDCs mention particular information: "a few" for less than 10 per cent; "some" for 10–40 per cent; "many" for 41–70 per cent; "most" for 71–90 per cent; and "almost all" for more than 90 per cent.

IV. Synthesis of information contained in nationally determined contributions

A. Overview

59. This report considers the 164 latest available NDCs,³³ representing all 191 Parties to the Paris Agreement, recorded in the interim NDC registry as at 30 July 2021, covering 93.1

²⁸ Decisions 1/CP.21, para. 27; and 4/CMA.1, para. 9.

²⁹ Decision 4/CMA.1, paras. 6–10 and annex I.

³⁰ Decision 4/CMA.1, para. 8.

³¹ As per decision 1/CP.21, para. 25.

In this report, (domestic) mitigation measures refers to specific policies and actions that contribute to achieving mitigation objectives identified in NDCs, including adaptation actions and economic diversification plans with mitigation co-benefits.

The NDC of the European Union has been counted as reflecting the inclusion of particular information by its 27 member States.

per cent of total global emissions in 2019, which are estimated at 52.4 Gt CO_2 eq³⁴ without LULUCF (and around 56.0 Gt CO_2 eq with LULUCF³⁵).

- 60. Almost all Parties provided the information necessary for clarity, transparency and understanding of their NDCs in accordance with Article 4, paragraph 8, of the Paris Agreement and decision 1/CP.21, paragraph 27. Of the Parties that submitted new or updated NDCs, almost all provided such elements of information, already applying the CMA guidance referred to in paragraph 0 above.
- 61. Most Parties provided information on adaptation, with a few identifying the adaptation component of their NDC as their adaptation communication, and a few provided information organized around the elements identified in the annex to decision 9/CMA.1.
- 62. In addition, almost all Parties provided other information, such as on the means of implementation necessary for NDC implementation; domestic mitigation measures; and/or economic diversification plans and response measures.

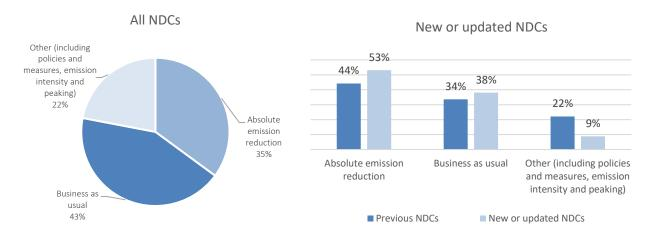
B. Scope and coverage

- 63. All Parties provided information on mitigation targets or mitigation co-benefits resulting from adaptation actions and/or economic diversification plans in their NDCs (see figure 1), which range from economy-wide absolute emission reduction targets to strategies, plans and actions for low-emission development, to be implemented within a specified time frame or implementation period:
- (a) Some Parties included absolute emission reduction targets expressed as an emission reduction from the level in a specified base year, ranging from 7.2 to 88.0 per cent. A few other Parties specified a year or time frame in which their emissions are expected to peak or reach a maximum level of absolute emissions (e.g. by 2030). In addition, a few of these Parties expressed their target as a carbon budget in addition to the absolute target, establishing an overall limit on GHGs to be emitted over a specified period of time (e.g. between 2021 and 2030);
- (b) Many Parties included relative targets for reducing emissions below the 'business as usual' level by a specified target year, either for the whole economy or for specific sectors, ranging from 5 to 91 per cent; or emission intensity targets for reducing specific GHG emissions per GDP unit relative to a base-year (e.g. 1990) level;
- (c) Some Parties included strategies, plans and actions for low-emission development reflecting their particular national circumstances;
- (d) Some Parties provided information on mitigation co-benefits resulting from their adaptation actions and/or economic diversification plans, mostly in combination with other targets.

³⁴ Including emissions from countries that are not Parties to the Paris Agreement, a harmonization factor to ensure comparability with SSP scenarios assessed by the IPCC, and emissions from international aviation and maritime transport, which accounted for approximately 1.2 and 1.5 per cent, respectively, of total global emissions in 2019.

³⁵ In line with anthropogenic land-use emissions and removals in the scenarios assessed by the IPCC, although actual directly induced net emissions from LULUCF could be higher.

Figure 1 **Types of mitigation target and share of Parties that communicated them in nationally determined contributions**



- 64. Total global GHG emission levels (without LULUCF) taking into account implementation of the latest NDCs of all Parties to the Paris Agreement are estimated to be around 54.8 (52.8–56.8) Gt $\rm CO_2$ eq in 2025 and 55.1 (51.7–58.4) Gt $\rm CO_2$ eq in 2030³⁶ (see figure 2 and addendum 3 to this document).
- 65. Most Parties' NDCs are unconditional, at least in part, with many including more ambitious conditional elements. The implementation of most conditional elements depends on access to enhanced financial resources, technology transfer and technical cooperation, and capacity-building support; availability of market-based mechanisms; and absorptive capacity of forests and other ecosystems. Total GHG emission levels resulting from implementation of the unconditional elements of the NDCs are estimated to be 55.7 (54.5–56.8) Gt CO₂ eq in 2025 and 56.5 (54.6–58.4) Gt CO₂ eq in 2030 (see figure 2).
- 66. When considering only the new or updated NDCs, the total GHG emissions of the relevant Parties are estimated to be around 23.5 (22.8–24.2) Gt CO_2 eq in 2025 and 21.4 (20.3–22.6) Gt CO_2 eq in 2030.
- 67. Of the Parties that submitted new or updated NDCs, most included unconditional components, and many included additional conditional elements. Compared with their previous NDCs, some more Parties included unconditional elements in their new or updated NDCs.

³⁶ Unless otherwise noted, in this report the average of the quantification is followed by a range that represents the minimum and maximum values after aggregation for the Parties NDCs, since several presented conditional and unconditional elements of their NDCs and, in some cases, ranges of values for both.

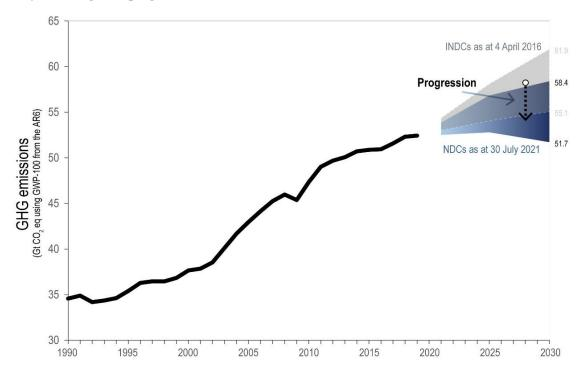


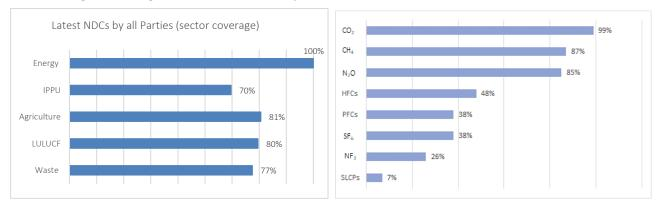
Figure 2

Projected range and progression of emission levels

Notes: (1) See footnote 49 below; (2) The projected ranges cover the higher-emission end for unconditional elements of NDCs to the lower-emission end when also taking conditional elements of NDCs into account. Emissions from international aviation included are assumed constant by 2030 at the 2019 level (~628 Mt CO₂); emissions from international maritime transport of 755 Mt CO₂ eq in 2018 are assumed to be on a linear trajectory by 2030 towards the international maritime sector's target of halving emissions by 2050 compared with the 2008 level. The comparison of total emissions resulting from implementation of the INDCs and the latest NDCs includes the difference in assumed bunker emissions (approximately 390 and 540 Mt CO₂ eq lower emissions in 2025 and 2030, respectively).

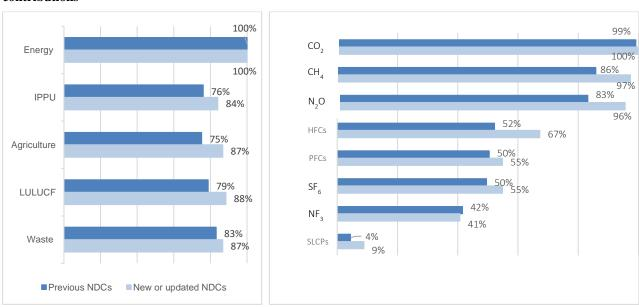
- 68. All Parties provided information on the scope and coverage of their NDCs, including sectors and gases covered.
- 69. Most Parties have economy-wide NDCs, with many covering all sectors defined in the 2006 IPCC Guidelines. All NDCs cover the energy sector, most cover agriculture, LULUCF and waste and many cover IPPU (see figure 3).
- 70. Some Parties provided information on coverage of specific sectors of national importance, which are often a subset of one or more IPCC sectors, such as shipping and aviation, cooling, food production, transport, mining or buildings, while others mentioned specific carbon pools, oceans or blue carbon.
- 71. Almost all NDCs cover CO₂ emissions, most cover CH₄ and N₂O emissions, many cover HFC emissions and some cover PFC, SF₆ and NF₃ emissions. Some Parties included additional gases or emissions, including short-lived climate pollutants, such as black carbon, sulfur dioxide and non-methane volatile organic compounds (see figure 3).

Figure 3
Sectors and greenhouse gases covered in nationally determined contributions



72. The coverage of sectors and gases has increased in the new or updated NDCs compared with the Parties' previous NDCs, covering 98.9 per cent (24.2 Gt CO₂ eq) of the Parties' total economy-wide emissions in 2019, up from 98.1 per cent (24.0 Gt CO₂ eq) previously, resulting in most Parties having economy-wide NDCs, covering all 2006 IPCC Guidelines sectors (see figure 4).

Figure 4
Sectors and greenhouse gases covered by Parties that submitted new or updated nationally determined contributions



- 73. Many Parties provided information on how they are striving to include all categories of anthropogenic emissions and removals in their NDCs over time, as well as explanations for the exclusion of any categories. Some Parties stated that they already have economy-wide NDCs including all sectors and GHGs. Some other Parties explained why certain sectors and/or gases had been excluded, such as owing to categories being negligible or insignificant, data unavailability or inaccuracy, or lack of technical capacity.
- 74. In addition to communicating information on mitigation targets or plans for the near to medium term, many Parties provided information on long-term mitigation visions, strategies or targets for up to and beyond 2050 that either have already been formulated or are under preparation. Of those Parties, most referred to climate neutrality, carbon neutrality, GHG neutrality or net zero emissions by 2040, 2050, 2060 or mid-century.^{37, 38}

³⁷ As at 30 July 2021, 31 Parties had communicated LT-LEDS, 28 of which had communicated a new or updated NDC; see https://unfccc.int/process/the-paris-agreement/long-term-strategies.

³⁸ See addendum 3 to this document for additional information on long-term goals.

C. Time frames and/or periods of implementation

- 75. All Parties communicated in their NDCs the time frame and/or period of implementation, which refers to a time in the future by or in which an objective is to be achieved.
- 76. Almost all Parties communicated a time frame and/or period of implementation of until 2030, while a few specified periods of until 2025, 2035, 2040 or 2050. Many Parties indicated 1 January 2021 as their starting date for NDC implementation; many started implementing their NDC in or before 2020; and a few Parties will start doing so from 2022.
- 77. All Parties communicated a target year, expressing a single-year target, a multi-year target (i.e. for a period of consecutive years) or multiple target years (i.e. several non-consecutive target years) depending on the target.
- 78. Most Parties communicated a single-year target for 2030, while a few indicated a single-year target for 2025 or 2040. A few Parties communicated multiple target years, including when target years were associated with the implementation of different policies and measures. A few other Parties indicated having a multi-year target for NDC implementation.

D. Quantifiable information on the reference point (including, as appropriate, a base year)

- 79. Most Parties provided quantified mitigation targets, expressed as clear numerical targets, while some included strategies, plans and actions as referred to in Article 4, paragraph 6, of the Paris Agreement or policies and measures as components of their NDCs for which there is no quantifiable information (see para. 0 above).
- 80. Most Parties also provided information on the reference year, base year, reference period or other starting point for measuring progress towards the target. Most of those Parties are measuring the achievement of their targets against a base-year level, with many selecting 1990 and others selecting a year between 2000 and 2020. Some have chosen to measure progress in terms of a deviation from a level in the target year, with most selecting 2030; and a few provided a reference period.
- 81. Most Parties further provided information on the reference indicator used to express their target. Most of those Parties chose as the reference indicator absolute GHG emissions, some the 'business as usual' GHG emission level, a few a GHG emission budget, and a few others emission intensity per GDP unit or sectoral 'business as usual' levels. Most Parties provided a quantified value for their reference indicator for either the base year, the target year or both, as appropriate.
- 82. Of the Parties that submitted new or updated NDCs, most updated the basis for defining their targets, including reference points and 'business as usual' scenarios. Although such updates lead to higher-quality NDCs, for some Parties they lead to significant changes in the estimated emission levels for 2025 and 2030, for reasons other than changes to target levels.
- 83. Most Parties that included strategies, plans and actions as referred to in Article 4, paragraph 6, of the Paris Agreement provided other information for clarification, including on expected levels of emission reduction or prevention, increased forest coverage, reduction of deforestation, energy efficiency targets, renewable energy share or other non-GHG policy targets.
- 84. Most Parties provided information on the sources of the emission data used for quantifying the reference point, many referring to national inventory reports and many to biennial reports, biennial update reports and/or national communications. Some Parties also referred to national documents and statistics, such as sector activity reports; national development plans and/or strategies; economic development projections; national climate change plans; energy master plans; national statistics on economy, energy and/or trade; waste

management strategies; national resource plans; energy road maps; national forest reports; and socioeconomic forecasts.

85. Many Parties presented information on the circumstances in which they may update the values of their reference indicators, such as owing to significant changes in specific financial, economic, technological and/or political conditions, or to impacts due to extreme natural disasters; or depending on scale of access to support and other means of implementation, expected improvements or modifications to activity data, variables or methodologies used in estimating national emissions, baselines or projections, or the results of the ongoing negotiations on common metrics; or to reflect the actual situation during the implementation period.

E. Assumptions and methodological approaches, including for estimating and accounting for anthropogenic greenhouse gas emissions and, as appropriate, removals

1. Intergovernmental Panel on Climate Change methodologies and metrics

- 86. Most Parties communicated information on the IPCC methodologies they used for estimating emissions and removals. Many referred to the 2006 IPCC Guidelines and some to the *Revised 1996 IPCC Guidelines for National Greenhouse Gas Inventories*, while a few others mentioned that they used both sets of guidelines to cover different sectors.
- 87. Many Parties provided information on the metrics they used for estimating emissions and removals. Many of them used GWP values over a 100-year time-horizon from the AR5, while some used such values from the AR2 and some those from the AR4. A few Parties used GWP values as well as global temperature potential values from the AR5 for estimating their mitigation targets.
- 88. Most Parties also communicated information on the assumptions and methodological approaches to be used for accounting anthropogenic GHG emissions and, as appropriate, removals, corresponding to their NDCs. Most of them referred to the 2006 IPCC Guidelines, while some others referred to the Revised 1996 IPCC Guidelines for National Greenhouse Gas Inventories or the 2019 Refinement to the 2006 IPCC Guidelines for National Greenhouse Gas Inventories. Some also mentioned the IPCC Good Practice Guidance and Uncertainty Management in National Greenhouse Gas Inventories and/or the IPCC Good Practice Guidance for Land Use, Land-Use Change and Forestry.
- 89. In addition, some Parties also referred to the standard methods and procedures contained in the 2013 Revised Supplementary Methods and Good Practice Guidance Arising from the Kyoto Protocol and the 2013 Supplement to the 2006 IPCC Guidelines for National Greenhouse Gas Inventories: Wetlands.

2. Assumptions and methodological approaches

- 90. Many Parties expressed mitigation targets as a deviation from a 'business as usual' level, with many presenting quantitative baselines and mitigation scenarios and most providing updated information on the assumptions and approaches used to develop 'business as usual' scenarios, baselines or projections, such as baselines and projections being based on historical data and trends in emissions and economic parameters. Most of those Parties referred to key parameters and variables such as GDP and population and growth thereof, and cost—benefit analysis. They also provided sector-specific parameters, including energy consumption, energy demand and production, electricity grid capacity, urbanization rate, transportation network changes and vehicle numbers, forest growth rate, livestock trends, per capita waste generation, and energy and waste statistics per tourist.
- 91. Some Parties communicated additional information on other approaches used for estimating sector- or activity-specific emissions or baselines, including using regional data sources for downscaling data or generating data at the national level, and calculation tools or approaches for estimating short-lived climate pollutants or precursor emissions. A few Parties mentioned using specific modelling tools for estimating their emissions or baselines, such as The Integrated Market Allocation-Energy Flow Optimization Model System, Long-

range Energy Alternatives Planning, the Greenhouse Gas Abatement Cost Model, Green Economy Modelling, the PROSPECTS+ emissions scenario tool and the Ex-Ante Carbonbalance Tool.

92. Of the Parties that submitted new or updated NDCs, many provided more detailed information than previously on the assumptions, methodological approaches and procedures used for developing their baselines or mitigation scenarios.

3. Land use, land-use change and forestry

- 93. Some Parties intend to address emissions and subsequent removals due to natural disturbances on managed land if such events occur. Almost all of them mentioned that they will use a statistical approach to identifying natural disturbances following relevant IPCC guidance.
- 94. Some Parties stated that emissions and removals from harvested wood products will be accounted for as part of their NDCs, with almost all indicating that they will use the production approach.
- 95. Some Parties mentioned that the effects of age-class structure in forests will be taken into account when estimating the mitigation contribution of forests by using a projected forward-looking forest reference level taking into account current management practices.

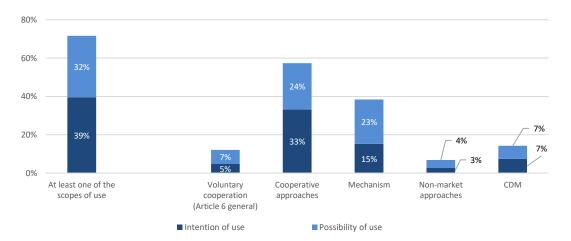
4. Voluntary cooperation under Article 6 of the Paris Agreement

- 96. Most Parties provided information relating to voluntary cooperation. Almost all of them communicated that they plan to or will possibly use voluntary cooperation in at least one of its scopes in implementing their NDCs (see figure 5) by directly or indirectly³⁹ referring to the scopes in their NDCs: general use of voluntary cooperation under Article 6; use of cooperative approaches under Article 6, paragraph 2; use of the mechanism under Article 6, paragraph 4; use of non-market approaches under Article 6, paragraph 8; and use of the CDM.⁴⁰ The share of Parties that indicated that they plan or will possibly use voluntary cooperation in at least one of its scopes has nearly doubled, from 44 to 87 per cent, in the new or updated NDCs compared with those Parties' previous NDCs.
- 97. Many Parties communicated planned or possible use of cooperative approaches, followed by planned or possible use of the mechanism. Some Parties indicated that they plan to or will possibly use the CDM, some mentioned that they plan to or will possibly make general use of voluntary cooperation and a few referred to non-market approaches.

³⁹ In this report, indirect references include international cooperation under Article 6, market-based mechanisms and non-market mechanisms.

⁴⁰ Only direct references to use of the CDM were considered: an indirect reference to the CDM such as "international market-based mechanisms" was not considered a reference to the CDM.

Figure 5
Share of Parties indicating in nationally determined contributions the intention to use or possibility of using specific scopes of voluntary cooperation



- 98. A few Parties communicated the use of voluntary cooperation as a condition for achieving their mitigation targets.
- 99. On the other hand, some Parties have set limits on their use of voluntary cooperation: a few have limited their use of voluntary cooperation to achieving their conditional mitigation targets only; a few have set quantitative limits on their use of voluntary cooperation for achieving their mitigation targets, such as achieving unconditional targets primarily through domestic efforts but partially through voluntary cooperation; and some have set qualitative limits on their use of voluntary cooperation for achieving their mitigation targets, such as using units that adhere to standards and guidelines to ensure additionality, permanence or avoidance of double counting of emission reductions. The share of Parties that have set qualitative limits on their use of voluntary cooperation has doubled, from 19 to 39 per cent, in the new or updated NDCs compared with those Parties' previous NDCs.

F. Planning and implementation processes

100. Almost all Parties provided information on their NDC planning processes and most also referred to their implementation plans, communicating information on their institutional arrangements, stakeholder engagement processes and policy instruments, including legislation, strategies, plans and policies.

1. Domestic institutional arrangements

- 101. Most Parties indicated that domestic institutional arrangements are a key element of coordinating, planning and implementing climate change policy and action at the national and international level and fostering public participation. Most of them referred to specific arrangements in place for NDC preparation, such as inter-institutional commissions, councils and committees, led by a designated entity with a coordination role and including members from public entities, the private sector, non-governmental organizations and/or academia. A few other Parties communicated that such arrangements are under development.
- 102. Many Parties referred to formal arrangements in place for consulting various stakeholders, including the general public, local communities, indigenous peoples, private entities, business and trade associations, civil society organizations, youth associations, women's associations, regional development partners, academia and research communities. Almost all of those Parties indicated that they conducted such consultation and engagement processes in an inclusive and participatory manner. Many Parties specifically referenced gender-sensitive consultations, referring to specific guidelines for ensuring gender sensitivity, such as during public consultations, and highlighting the inclusion of national gender machineries, gender and women's groups, or non-governmental organizations in the process.

- 103. A few Parties mentioned the Marrakech Partnership for Global Climate Action,⁴¹ which, under the leadership of the high-level champions, supports implementation of the Paris Agreement by strengthening collaboration between national Governments and cities, subnational regions, businesses, investors and civil society to accelerate action on climate change. In this context, some of those Parties also highlighted the voluntary commitments announced or pledged in collaboration with non-Party stakeholders.⁴²
- 104. Many Parties mentioned specific policy instruments in place to facilitate NDC implementation in addition to institutional arrangements, and some others mentioned instruments being under development. Such policy instruments include energy and/or climate strategies, low-emission development strategies, NDC implementation road maps, NDC action plans, laws and regulations on climate change, sectoral national mitigation and adaptation plans and NDC investment plans.
- 105. Some Parties included information on their domestic measurement, reporting and verification systems, while many others indicated that such systems are under development. Those Parties acknowledged the important role of such systems in continuously monitoring and tracking the status and progress of their NDCs and mitigation efforts, and highlighted that the results will be reflected in national inventory reports and/or biennial transparency reports, ensuring national and international transparency. A few Parties also highlighted that the feedback from such systems will be used to guide the preparation of their subsequent NDCs.

2. Gender

- 106. Many Parties provided information related to gender in their NDCs and many affirmed that they will take gender into account in implementing them.⁴³
- 107. Of the Parties that provided gender-related information, many referred to relevant policies and legislation or affirmed a general commitment to gender equality, while some included information on how gender had been or was planned to be mainstreamed in NDC implementation, and on specific tools and methods, such as gender analyses or assessments, gender-disaggregated data, gender indicators and gender-responsive budgeting, and a few included gender as a criterion for prioritizing activities.
- 108. Some Parties that referred to gender in their NDCs treated it as a cross-cutting issue to be addressed across adaptation and mitigation, with some focusing on adaptation. Some Parties considered gender exclusively in the context of adaptation. A few Parties mentioned taking gender into account in formulating and implementing their NAPs.
- 109. Many Parties referred to their planned gender-sensitive or gender-responsive climate action or generally elaborated on gender aspects in the context of specific sectors, including in the context of energy, agriculture, health, disaster, water, land use and forestry, fisheries and education.
- 110. Some Parties highlighted the importance of providing capacity-building, finance and technology for gender-specific action and of these means of implementation being gender-responsive.
- 111. Some Parties implicitly or explicitly considered gender as it intersects with other social factors. Some Parties explicitly considered specific genders in the context of their differentiated needs and perspectives and the gender-differentiated impacts of and contributions to climate change and climate action. Most of them framed women as being vulnerable and some framed women as stakeholders or agents of change. A few Parties explicitly considered other genders.

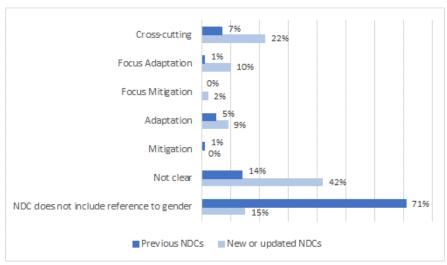
⁴¹ See https://unfccc.int/climate-action/marrakech-partnership-for-global-climate-action.

Voluntary commitments by Parties and non-Party stakeholders are reported and tracked in order to capture the extent of climate action taken globally on the global climate action portal (https://climateaction.unfccc.int/) and in the Yearbook of Global Climate Action (see, e.g., https://unfccc.int/sites/default/files/resource/2020 Yearbook final 0.pdf).

For more information on gender under the UNFCCC, see https://unfccc.int/topics/gender/workstreams/chronology-of-gender-in-the-intergovernmental-process.

- 112. Parties are increasingly considering gender in their NDCs and recognizing gender integration as a means of increasing the ambition and effectiveness of their climate action. The share of Parties referring to gender in the new or updated NDCs compared with their previous NDCs has increased significantly and the share of Parties considering gender as a cross-cutting issue has also risen (see figure 6).
- 113. Most Parties referenced gender in their first NDCs or for the first time in their new or updated NDCs, and most elaborated more on gender than in their previous NDCs, while a few considered gender to a similar or decreased extent.

Figure 6 **Reference to gender in nationally determined contributions**



3. Indigenous peoples and local communities

- 114. Some Parties described the role of indigenous peoples and local communities in the context of their NDCs, including the situation and consideration of the rights of indigenous peoples at the national level, such as legal and consultative arrangements for protecting their rights. They emphasized the vulnerabilities of indigenous peoples relating to their intrinsic relationship with forests and ecosystems and conditions of poverty. The benefits of drawing on indigenous knowledge and expertise, in particular for adaptation, were highlighted, as was the importance of combining traditional and modern practices and of ensuring the participation and leadership of indigenous peoples in climate efforts. Parties outlined how indigenous peoples were engaged in NDC preparation, including through consultations on sectoral proposals, risk assessment and analysis of indigenous knowledge.
- 115. In addition, some of those Parties elaborated on how actions identified in the NDC aim to benefit indigenous peoples by, for example, enhancing access to finance and technology; building capacities for reducing vulnerabilities as well as for leadership, negotiations and indigenous-led climate action; generating payments for ecosystems services; providing development opportunities; enhancing market access to indigenous products; and diversifying livelihoods. A few Parties specifically elaborated on the role of local communities in climate action, highlighting the importance of empowering such communities, building their capacity to adapt and ensuring their participation in related activities, such as through community-based adaptation plans, decentralization strategies and livelihood improvements, as well as through adaptation measures, such as mangrove restoration, that enhance the resilience of local communities to climate change.

4. Action for Climate Empowerment⁴⁴

116. Almost all Parties provided information on using one or more ACE elements to promote implementation of mitigation and adaptation activities. Some Parties indicated their

⁴⁴ ACE denotes work under Article 12 of the Paris Agreement; its objective is to empower all members of society to engage in climate action through education, training, public awareness, public

intention, and the support needed, to systematically address ACE by developing national ACE strategies, incorporating ACE and its elements into general climate policies and plans, upholding ACE as a guiding principle and cross-cutting priority for climate action, and setting specific ACE-related targets.

- 117. Some Parties elaborated on climate education measures such as updating formal, informal and non-formal education curricula and programmes, establishing laws and policies to ensure provision of climate education, mainstreaming climate change in national education strategies and plans, and providing training and resources for teachers and educators. Many Parties included information on training measures, including integrating climate change into training programmes for civil servants and other stakeholders.⁴⁵ The need for training was also highlighted in the context of achieving just transition and accessing green jobs.
- 118. Many Parties provided information on measures for raising public awareness, such as developing communication strategies, disseminating knowledge through traditional and new media, and implementing awareness-raising campaigns for specific sectors, such as health, biodiversity and energy efficiency. Most Parties mentioned public participation, including information on institutional arrangements (see paras. 0–0 above0 above). Some Parties included information on public access to information, providing details on developing regulations and systems to guarantee and facilitate access to climate information and data.
- 119. In the new or updated NDCs, Parties generally communicated more clearly, and in more detail, than previously on general principles, past achievements, future commitments, and needs and gaps in relation to ACE. More Parties are explicitly referring to ACE as a necessary means of mobilizing and empowering society to deliver the mitigation and adaptation objectives outlined in their NDCs.

5. Best practices and other contextual matters

- 120. Many Parties communicated best practices for NDC preparation, such as institutionalizing climate policy development within joint planning frameworks; strengthening stakeholder capacity to participate more substantively in NDC preparation and implementation; designing planning and reporting systems for transparency and public scrutiny; incorporating experience and lessons learned from INDC preparation and implementation efforts; conducting extensive stakeholder consultation and peer review to enhance their understanding of the NDC; conducting a preliminary assessment of pre-2020 efforts to identify gaps and needs and develop an NDC road map; mainstreaming NDC goals in existing strategies, plans and policies to obtain political support and benefit from existing arrangements; partnering with regional and international organizations to develop a robust NDC; and establishing a scientific and quantitative system for analysing and assessing progress of implementation.
- 121. Although the first global stocktake will not be conducted until 2023, on the basis of their national circumstances and development pathways, many Parties highlighted other contextual aspirations and priority areas, such as maximizing synergies between short- and long-term climate commitments and the SDGs; adaptation and climate-resilient development; collaboration and support by developed country Parties and international organizations; deploying low-emission technologies to drive emission reduction, safeguarding food security and eradicating poverty; involving youth, local governments and communities and/or indigenous groups in a gender-responsive manner; just transition of the workforce; social and climate justice; circular economy; integrated resource management; oceans or blue carbon; disaster risk reduction; human health; energy production from renewable sources and/or energy efficiency; and reducing risks caused by loss and damage.
- 122. Of the Parties that submitted new or updated NDCs, some provided information on how their NDC preparation was informed by activities or events relevant to the collective assessment of progress in addressing climate change, such as the United Nations Secretary-

participation, public access to information, and international cooperation on these issues (the six ACE elements).

⁴⁵ See paras. 202–205 below for more information on training measures in the context of capacity-building.

General's calls to strengthen climate action and ambition during the 2018 high-level event on climate change, the recommendations from the Talanoa Call for Action, and/or the best available science, such as the SR1.5.46

G. Mitigation co-benefits resulting from adaptation action and/or economic diversification plans

- 123. Some Parties considered mitigation co-benefits resulting from their adaptation action and/or economic diversification plans and a few mentioned that such co-benefits have been taken into account in their mitigation efforts. Some of those Parties considered social and economic consequences of response measures and included an economic diversification plan and/or a just transition or social pillar for designing climate policies that foster a just and equitable transition, and managing changes arising in relevant sectors due to the implementation of climate policies. Some other Parties considered positive and/or negative economic and social consequences of response measures without linking them to the mitigation co-benefits of their adaptation action and/or economic diversification plans. Some Parties presented their sectoral mitigation and adaptation plans in agriculture, energy, forestry, tourism and transport sector as transition or diversification plans.
- 124. The Parties highlighted unequal impacts on different groups of society or the workforce as consequences of response measures, with impacts on the workforce⁴⁷ being the most frequently mentioned. Some plan to address such impacts by including the concept of just transition in their overall NDC implementation, such as a just transition mechanism and just transition funds; laws and strategies for protecting workers; a social mechanism for job creation, skills development and employment policies; and a consultation process for social protection. A few Parties paid special attention to addressing impacts of response measures on vulnerable groups and communities in relation to poverty, job opportunities and inequality during transition.
- 125. Some Parties considered economic diversification as part of their national development plans and climate policies to boost the country's resilience to climate change and response measures. A few of them linked such plans to an existing poorly diversified economy and the impact of response measures on sectors of high economic importance, such as extraction of fossil fuels. Those Parties specifically mentioned economic diversification plans or actions focused on high-emitting sectors and sectors of economic importance. Such plans include enhancing education; increasing the share of energy generation using renewable sources; improving energy efficiency through regulatory measures, pricing signals and technology deployment in the fisheries, industry and buildings sectors; carbon dioxide capture and storage in the oil and gas industry; implementing fuel switch and fuel price reforms in the transport sector; moving to circular economy for better waste management; and adopting sustainable tourism practices to build the tourism sector.
- 126. Some Parties described how their adaptation action contributes to emission reduction, including their intention to consider mitigation co-benefits in NAP formulation. In terms of sectors, some described the potential co-benefits of various agricultural adaptation measures, including climate-smart agriculture, reducing food waste and vertical farming. Adaptation of coastal ecosystems was highlighted as another source of co-benefits, in particular planting mangroves and seagrass beds. Other sectors with potential co-benefits mentioned were forestry, natural resources and the environment, energy and waste.
- 127. Many Parties identified agriculture as a high priority for adaptation, either explicitly or as part of cross-sectoral adaptation efforts, and most are aiming to use mitigation

⁴⁶ IPCC. 2018. IPCC Special Report on the Impacts of Global Warming of 1.5 °C above Preindustrial Levels and Related Global Greenhouse Gas Emission Pathways in the Context of Strengthening the Global Response to the Threat of Climate Change, Sustainable Development, and Efforts to Eradicate Poverty. V Masson-Delmotte, P Zhai, H-O Pörtner, et al. (eds.). Geneva: World Meteorological Organization. Available at https://www.ipcc.ch/sr15/.

⁴⁷ Such as low-income groups, women, young people, indigenous peoples and people with disabilities.

opportunities in the sector. Many Parties highlighted the need to focus on activities that have positive effects on mitigation and adaptation while ensuring food security.

H. Fairness and ambition in the light of national circumstances

- 128. Almost all Parties explained, using different metrics, how they consider their NDCs to be fair and ambitious in the light of their national circumstances.⁴⁸
- 129. Those Parties included qualitative and/or quantitative information on how their NDCs represent progression⁴⁹ and highest possible ambition, such as through increased estimated level of emission reductions; earlier projected peaking of emissions; enhancing mitigation efforts; increasing unconditional elements; including long-term targets; introducing and/or enhancing policies; elaborating on adaptation action; integrating climate goals into national policy instruments; enhanced linkages with the SDGs; using more accurate data and moving to higher-tier estimation; establishing arrangements for monitoring and/or tracking progress of implementation; enhancing the stakeholder consultation process; developing sector-based action plans for implementation; and presenting additional information to facilitate clarity, transparency and understanding.
- 130. Many Parties framed fairness consideration within their past, current and future share in global and/or per capita emissions compared with global averages, or in relation to the trends in one or several metrics. Of the Parties that communicated new or updated NDCs, some indicated that, despite COVID-19 and its impacts on their economies, they are committed to implementing their NDCs to address climate change.
- 131. Many Parties provided information on ambition by linking their NDCs to their commitment to transition to a sustainable and/or low-carbon and resilient economy; some expressed that they have incorporated their NDC goals and policies into national legislative, regulatory and planning processes as a means of ensuring implementation; a few addressed ambition in the context of the inclusive design of their NDCs, considering various crosscutting aspects, such as investment plans, gender-responsiveness, education and just transition.
- 132. Many Parties expressed that their NDCs are in line with the long-term goals of the Paris Agreement or with the mitigation pathways for limiting global warming to well below 2 or 1.5 °C above pre-industrial levels. Of the Parties that communicated new or updated NDCs, many highlighted that they have enhanced their mitigation and/or adaptation contributions.
- 133. Total global GHG emission levels (without LULUCF) taking into account implementation of the latest NDCs of all Parties to the Paris Agreement are estimated to be around 1.3 (0.3–3.5) Gt CO_2 eq, or on average 2.3 (2.23–2.38) per cent, by 2025 and 3.4 (1.4–5.5) Gt CO_2 eq, or on average 5.9 (2.63–9.29) per cent, by 2030 below the levels indicated in the INDCs as at 4 April 2016.
- 134. When compared with implementation of the previous NDCs of Parties that had submitted new or updated NDCs as at 30 July 2021, implementation of their new or updated NDCs is estimated to result in a lower level of emissions by 3.5 (3.1–3.8) per cent in 2025 and 11.3 (10.6–12.1) per cent in 2030.

Metrics include capabilities; historic and current responsibility; climate justice; share in global emissions; level of per capita emissions; vulnerability to the adverse impacts of climate change; development and/or technological capacity; mitigation potential; cost of mitigation actions; degree of progression or progression beyond the current level of effort; and link to objectives of the Paris Agreement and its long-term global goals.

⁴⁹ In this report, the term "progression" is used to refer to the difference between the estimated emission levels associated with implementation of Parties' INDCs communicated to the secretariat as at 4 April 2016 and those according to the NDCs available in the interim NDC registry as at 30 July 2021. In the figures in this report the progression is shown from INDCs as at 4 April 2016 (grey shading), covered in document FCCC/CP/2016/2, to NDCs as at 30 July 2021 (blue shading), aggregated in this report.

I. Contribution towards achieving the objective of the Convention as set out in its Article 2, and towards Article 2, paragraph 1(a), and Article 4, paragraph 1, of the Paris Agreement⁵⁰

- 135. The information necessary to facilitate clarity, transparency and understanding of NDCs includes information on:⁵¹
- (a) How the NDC contributes towards achieving the objective of the Convention as set out in its Article 2;
- (b) How the NDC contributes towards Article 2, paragraph 1(a), and Article 4, paragraph 1, of the Paris Agreement.
- 136. Almost all Parties communicated information on the contribution of their NDCs towards achieving the objective of the Convention as set out in its Article 2, and towards Article 2, paragraph 1(a), and Article 4, paragraph 1, of the Paris Agreement.
- 137. Many Parties indicated that their level of emissions in the future is expected to fall within the scope of a global emission pathway that is consistent with the goal of keeping the global average temperature increase below 2 or 1.5 °C.
- 138. In that context, Parties highlighted their national mitigation and/or adaptation efforts, NDC targets, LT-LEDS, development pathways for decoupling emissions from economic growth, and mobilization of domestic and international support.
- 139. The projected total GHG emission level in 2025 is 58.6 per cent higher than in 1990 (34.6 Gt CO_2 eq), 45.6 per cent higher than in 2000 (37.7 Gt CO_2 eq), 27.6 per cent higher than in 2005 (43.0 Gt CO_2 eq), 15.8 per cent higher than in 2010 (47.3 Gt CO_2 eq), 7.7 per cent higher than in 2015 (50.9 Gt CO_2 eq) and 4.5 per cent higher than in 2019 (52.4 Gt CO_2 eq) (see figure 7).
- 140. For 2030, the projected total GHG emission level is 59.3 per cent higher than in 1990, 46.2 per cent higher than in 2000, 28.1 per cent higher than in 2005, 16.3 per cent higher than in 2010, 8.2 per cent higher than in 2015 and 5.0 per cent higher than 2019 (see figure 7).
- 141. For Parties that communicated new or updated NDCs, their total GHG emissions are estimated to be 24.4 Gt CO_2 eq in 2019, and total GHG emission levels resulting from implementation of their NDCs are estimated to be around 23.5 (22.8–24.2) Gt CO_2 eq in 2025 and 21.4 (20.3–22.6) Gt CO_2 eq in 2030, which is about 3.4 (0.6–6.2) per cent lower by 2025 and 11.9 (7.3–16.6) per cent lower by 2030 than in 2010 and 3.7 (0.9–6.5) per cent lower by 2025 and 12.2 (7.5–16.9) per cent lower by 2030 than in 2019.
- 142. In comparison, the estimated total GHG emission levels for 2030 associated with implementation of Parties' INDCs implied stronger emission increases above historical levels: 69.2 (59.3–79.1) per cent above the 1990 level, 23.6 (16.3–30.8) per cent above the 2010 level and 11.5 (5.0–18.1) per cent above the 2019 level (see figure 7).

⁵⁰ See addendum 3 to this document for additional information, including on estimation methods and assumptions used.

⁵¹ Decision 4/CMA.1, annex I, para. 7.

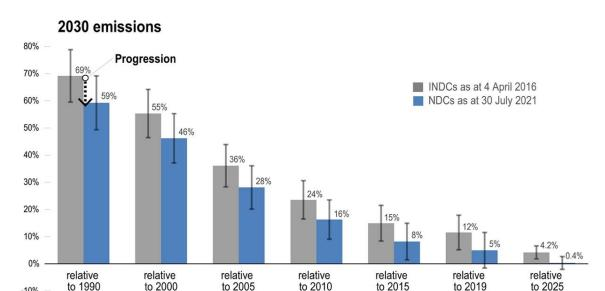
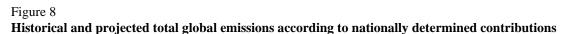


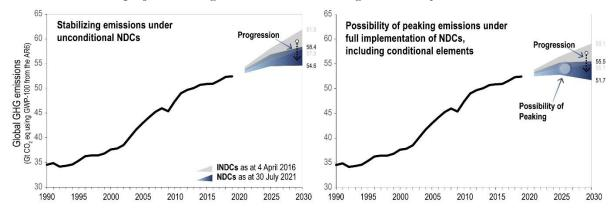
Figure 7 Projected total emission levels in 2030 compared with historical levels and the estimated 2025 level

The total GHG emission level resulting from implementation of the unconditional elements of the NDCs is projected to be 7.8 (4.2–11.4) per cent higher in 2030 than in 2019; whereas the total GHG emission level resulting from implementation of the NDCs including conditional elements is projected to be only 2.3 per cent higher in 2030 than in 2019 (ranging from 1.4 per cent lower to 5.9 per cent higher), indicating, if all NDCs (including their conditional elements) are fully implemented, the possibility of peaking of global emissions before 2030, with the lower bound of the 2030 emission level (51.7 Gt CO₂ eq) estimated to be up to 1.4 per cent below the 2019 level (52.4 Gt CO₂ eq) and 2.1 per cent below the lower bound of the estimated 2025 level (52.8 Gt CO₂ eq) (see figure 8).

-10%

In comparison, considering the full implementation of INDCs (including their conditional elements), a continuously increasing trend in emissions was estimated up to 2030, resulting in a global emission level of approximately 8.9 (5.0–12.7) per cent above the 2019 level. Implementation of only the unconditional elements of the INDCs was estimated to result in a global emission level in 2030 of approximately 14.2 (10.4–18.1) per cent above the 2019 level (see figure 8).





Note: Emissions with LULUCF in 2030 resulting from implementation of the new or updated NDCs are estimated to be 59.1 (57.2-61.0) Gt CO₂ eq considering unconditional elements and 56.2 (54.3-58.1) Gt CO₂ eq assuming full implementation.

145. According to the latest NDCs, per capita emissions will equal 6.7 (6.5–7.0) t CO₂ eq in 2025 and, slightly lower, 6.5 (6.1-6.9) t CO₂ eq in 2030, which is, on average, 1.5 per cent lower in 2025 and 5.2 per cent lower in 2030 than in 2019.

- 146. Some Parties provided quantifiable information on their long-term mitigation visions, strategies and targets for up to and beyond 2050, many of which communicated LT-LEDS in response to Article 4, paragraph 19, of the Paris Agreement.⁵² The total GHG emission level of those Parties is estimated to be 14.2 (13.6–14.8) Gt CO₂ eq in 2030, which is 26 (23–29) per cent below their emission level in 2010.
- 147. On the basis of the information provided on long-term mitigation visions, strategies and targets in the NDCs, the total emissions in 2050 of the Parties with long-term targets are estimated at 2.1-2.9 Gt CO_2 eq. Mindful of the inherent uncertainty of such long-term estimates, the information indicates that these Parties' total GHG emission level could be 84–89 per cent lower in 2050 than in 2019, with annual per capita emissions estimated at 1.0-1.3 t CO_2 eq. Global per capita emission levels by 2050 under the well-below 2 °C ("lower 2 °C") and 1.5 °C scenarios ("1.5 °C with limited overshoot") are very similar at 1.6-2.4 t CO_2 eq and 0.6-1.2 t CO_2 eq, respectively.

148. The COVID-19 pandemic was mentioned by some Parties in the new or updated NDCs, but most have not reflected the potential impacts of the pandemic in their NDCs. The longer-term effects of the related changes in national and global GHG emissions will depend on the duration of the pandemic and the nature and scale of recovery measures.

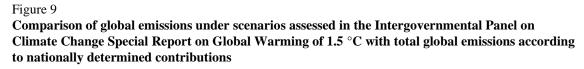
Comparison with scenarios considered by the Intergovernmental Panel on Climate Change

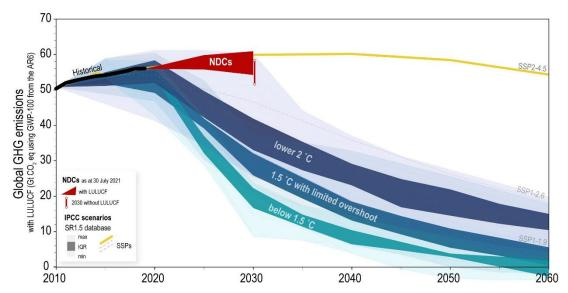
149. According to the SR1.5, net anthropogenic CO_2 emissions need to decline by about 45 per cent from the 2010 level by 2030 (40–60 per cent interquartile range), reaching net zero around 2050 (2045–2055 interquartile range), in order to be consistent with global emission pathways that feature no or limited temporary overshoot of the 1.5 °C warming level. The contribution of Working Group I to the AR6⁵³ conveyed a similar message in that the "very low GHG emissions" scenario considered is the only scenario in which warming is limited to around 1.5 °C and features net zero global CO_2 emissions around 2050. For limiting global warming to below 2 °C, CO_2 emissions need to decline by about 25 per cent from the 2010 level by 2030 on most pathways (10–30 per cent interquartile range) and reach net zero around 2070 (2065–2080 interquartile range). Deep reductions are required for non- CO_2 emissions as well.⁵⁴

As at 30 July 2021, 31 Parties had communicated LT-LEDS, 24 of which had communicated a new or updated NDC; see https://unfccc.int/process/the-paris-agreement/long-term-strategies.

For IPCC. 2021. Climate Change 2021: The Physical Science Basis. Contribution of Working Group I to the Sixth Assessment Report of the Intergovernmental Panel on Climate Change. V Masson-Delmotte, P Zhai, A Pirani, et al. (eds.). Cambridge: Cambridge University Press. Available at https://www.ipcc.ch/report/ar6/wg1/.

Further information on all IPCC scenarios is available at https://data.ene.iiasa.ac.at/iamc-1.5c-explorer/.





Note: The assessed global emission ranges (including LULUCF) for the IPCC scenarios provided in the SR1.5 (table 2.4) are shown with interquartile ranges. The illustrative SSP scenarios considered in the contribution of Working Group I to the AR6 are indicated (SSP2-4.5 by a yellow solid line, with an estimated end-of-century temperature of 2.7 (2.1–3.5) °C). The total GHG emission level resulting from implementation of the latest NDCs is compared with the emission levels for three of the scenario groups in the SR1.5 scenario database: a group of scenarios in which global mean temperature rise is kept at all times below 1.5 °C relative to the 1850–1900 ("below 1.5 °C"); a group of scenarios in which warming is kept at around 1.5 °C with a potential limited overshoot and then decrease of global mean temperature rise below 1.5 °C by the end of the century ("1.5 °C with limited overshoot"); and a third group that implies warming of well below 2 °C, that is above 1.5 °C by 2100 but with a likely chance of it being below 2 °C at all times ("lower 2 °C"). The latter group features scenarios with strong emission reductions in the 2020s or only after 2030.

- 150. The total global GHG emission level in 2030 taking into account implementation of the latest NDCs is expected to be 16.3 per cent above the 2010 level. Taken together with the information in figure 9 and paragraph 149 above, this implies an urgent need for either a significant increase in the level of ambition of NDCs between now and 2030 or a significant overachievement of the latest NDCs, or a combination of both, in order to attain cost-optimal emission levels suggested in many of the scenarios considered by the IPCC. If emissions are not reduced by 2030, they will need to be substantially reduced thereafter to compensate for the slow start on the path to net zero emissions. the SR1.5 identifies net zero CO₂ emissions as a prerequisite for halting warming at any level.
- 151. On the basis of the latest NDCs, cumulative CO_2 emissions in 2020–2030 are estimated to be around 445 (432–458) Gt.
- 152. In the context of the carbon budget consistent with 50 per cent likelihood of limiting warming to 1.5 °C, cumulative CO₂ emissions in 2020–2030 based on the latest NDCs would likely use up 89 per cent of the remaining carbon budget, leaving a post-2030 carbon budget of around 55 Gt CO₂, which is equivalent to the average annual CO₂ emissions in 2020–2030. Similarly, in the context of the carbon budget consistent with a likely chance of keeping warming below 2 °C, cumulative CO₂ emissions in 2020–2030 based on the latest NDCs would likely use up 39 per cent of the remaining carbon budget.

J. Adaptation

153. Adaptation involves responding to climate change by assessing impacts, vulnerability and risk; planning and implementing adaptation; making contingency arrangements for when impacts occur; addressing losses; and monitoring and evaluating adaptation efforts.

Arrangements have been developed under the Convention to facilitate adaptation, in particular NAPs, institutions such as the Adaptation Committee and the Least Developed Countries Expert Group, partnership structures for closing knowledge gaps, and provisions to facilitate support for, and transparency of, adaptation. Under the Paris Agreement, Parties may include an adaptation component in their NDCs.

1. Scope

- 154. Most Parties included an adaptation component in their NDCs, a few of which were designated as adaptation communications. In particular, they provided information on vulnerability and national circumstances; efforts to enhance adaptation-related research; adaptation measures, in particular NAPs and sectoral actions; contingency measures; synergies between adaptation and mitigation as well as with other global frameworks; and monitoring and evaluation of adaptation.
- 155. The information provided illustrates how Parties have advanced adaptation since the INDCs. For example:
- (a) An increasing number of Parties provided information on adaptation, indicating the importance attached to adaptation by Parties from all regions and groups;
- (b) Many Parties described the status of their process to formulate and implement NAPs, demonstrating how the NAP has been established as the main national instrument for adaptation and a key source of information for the NDCs.
- 156. Compared with their previous NDCs, Parties that communicated new or updated NDCs provided more detailed information on, in particular:
- (a) Their national frameworks, thereby describing more integrated frameworks, in contrast to the multiple frameworks and individual projects described previously;
- (b) Quantitative time-bound targets,⁵⁵ in contrast to the qualitative and open-ended adaptation objectives provided previously, with a few highlighting the indicator frameworks that they intend to use for monitoring progress;
- (c) Mitigation and sustainable development co-benefits of adaptation, as well as on other synergies between mitigation and adaptation.
- 157. Some Parties identified the adaptation component as their adaptation communication, a few provided information organized around the elements identified in the annex to decision 9/CMA.1 and a few announced their intention to prepare an adaptation communication.

2. Impacts, risk and vulnerability

158. Almost all of the adaptation components described key climatic changes, referring in particular to temperature increase, extreme temperatures, precipitation changes and sea level rise. These were identified as triggering various climate impacts, in particular extreme events (including rainfall events, storms and cyclones), flooding, drought, heatwaves, saltwater intrusion, ocean acidification, coral bleaching, erosion, landslides, fires and thawing ice and permafrost. Parties described how impacts affect vulnerable areas. Of particular concern are agriculture and other aspects of food security, water, biodiversity and ecosystems, health systems, infrastructure (in particular energy, transportation and tourism) and loss of territory, livelihoods and habitats. Parties highlighted groups and areas that are particularly vulnerable. As factors of vulnerability, they highlighted, for example, dependence on climate-sensitive sectors, status as a small island developing State, having complex and vulnerable ecosystems, location of population and infrastructure on coasts, and economic factors, in particular poverty and lack of other institutional, financial and technical capacities. Vulnerability has also increased as a result of COVID-19.

⁵⁵ See addendum 1 to this document for more details on quantitative targets.

3. Enhancing adaptation-related research for policymaking

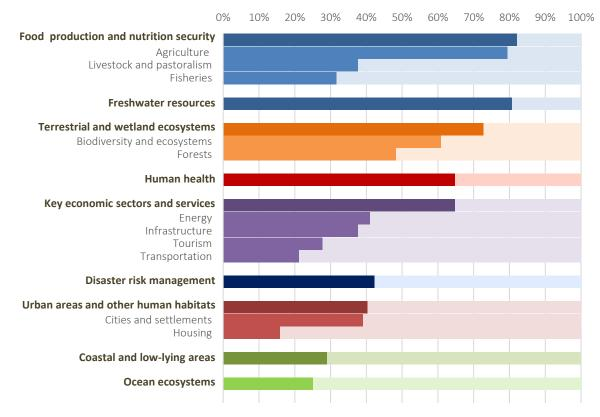
159. Most of the Parties that included an adaptation component considered how to enhance adaptation-relevant research, data, information and monitoring, and ensure that adaptation efforts are informed by science. Some of the adaptation components described efforts to enhance research through, for example, data collection programmes, national census on impacts, monitoring systems, observation networks, research centres, strengthened weather services, climate and risk modelling, risk maps with climate data and scenarios, and international cooperation. Research efforts focus in particular on oceans, coastal areas, land use and ecosystems. Research related to specific impacts includes development of flood or multi-hazard monitoring systems, sea level research programmes and remote sensing monitoring of hydrometeorological extremes. To ensure that adaptation is guided by robust science and projections, Parties are aiming to develop, for example, integrated climate information systems, open-source data, data pooling and sharing platforms for accessing information, and forecasting tools and scenarios.

4. Pre-emptive adaptation

160. Many Parties that provided an adaptation component described the process for formulating and implementing their NAP and its status. Some indicated that they have developed a NAP, while others identified their intention to do so, including a timeline for completion or update and/or implementation. Some Parties outlined links between their NAP and NDC, including how the NAP provided the basis for the adaptation component, how both build on the same vulnerability assessment, and how the NAP and NDC can be aligned. Some Parties described the scope of their NAP, including in relation to enabling risk and vulnerability analysis; integrating adaptation into development planning; enhancing climate information; strengthening adaptive, institutional, policy and technical capacities; outlining and prioritizing adaptation needs, objectives, milestones and actions as well as costs of adaptation; providing a framework for planning, implementation and coordination; integrating adaptation across frameworks and sectors; enhancing financing, engagement and gender-responsiveness; strengthening monitoring and evaluation (including by defining quantifiable goals and indicators for priority sectors); and enabling consideration of cobenefits between mitigation and adaptation.

161. Parties also described other policy frameworks relevant to adaptation, including information on how such frameworks provide a basis for adaptation efforts and how adaptation is integrated into and strengthened under other frameworks, such as adaptation-specific frameworks, national climate plans, local government or community-level plans, sectoral plans relevant to adaptation priorities, disaster risk reduction policies, national and regional development frameworks and UNFCCC frameworks (e.g. national adaptation programmes of action, technology needs assessments and the economic diversification initiative). A few Parties highlighted the inclusion of adaptation considerations in their national constitution.

Figure 10
Share of adaptation components of nationally determined contributions referring to specific adaptation priority areas and sectors



- 162. Parties provided a wide range of information on adaptation in various priority areas (see figure 10). The key efforts in those priority areas are described below.⁵⁶
- 163. Climate impacts pose multiple risks to food security, including reduced production of major crops (wheat, rice and maize) and redistribution of marine fisheries.⁵⁷ In most adaptation components, measures for adapting food production systems and ensuring food security were prioritized, encompassing adaptation efforts in the areas of agriculture, livestock and fisheries. Adaptation is being pursued via sectoral vulnerability analysis research, planning, diversification, financial mechanisms and insurance, systems for agroclimatic information and improvements to post-harvest processing. As technical solutions, Parties are focusing on, for example, temperature-, pest-, disease-, flood- and/or drought-resistant crops, seed banks, enhanced pest and disease control, enhanced irrigation and water use, and sustainable, climate-smart and integrated land-use and cultivation methods. Some adaptation components highlighted measures for enhancing resilience, sustainability and productivity of livestock and pastoralism, including research, disease control, rangeland management, more resilient breeds and feeds, insurance and diversification. The measures for enhancing sustainability of fisheries involve research, diversification, capacity-building, sustainable management, habitat protection and financial instruments (e.g. insurance).
- 164. Climate change is expected to have negative impacts on human health up to 2050, including increased likelihood of undernutrition from diminished food production; injury, disease and death from more intense heatwaves and fires; and higher risks from food-, water-

⁵⁶ See addendum 1 to this document for information on specific measures and quantitative targets in each priority area.

See pp.17–18 of IPCC. 2014. Summary for Policymakers. *In*: CB Field, VR Barros, DJ Dokken, et al. (eds.). *Climate Change 2014: Impacts, Adaptation, and Vulnerability. Contribution of Working Group II to the Fifth Assessment Report of the Intergovernmental Panel on Climate Change*. Cambridge and New York: Cambridge University Press. Available at https://www.ipcc.ch/report/ar5/wg2/.

and vector-borne diseases.⁵⁸ Health was identified as an adaptation priority in many of the adaptation components, with relevant policy frameworks and plans described. The importance of building the capacity of health institutions and enhancing information and awareness was highlighted. Enhancing the climate resilience of public health systems was a recurring theme, with Parties aiming to build or improve related infrastructure. Parties are focusing on enhancing impact and disease surveillance and monitoring, providing training and education to healthcare professionals and communities, and performing vulnerability assessment and mapping. Measures tend to focus on improving sanitation and hygiene practices, as well as responding to climate-sensitive vector- or water-borne diseases, respiratory impacts and heatwaves.

165. According to current climate change projections, a large fraction of terrestrial species face an increased risk of extinction, with many regions projected to experience increased tree mortality and forest dieback owing to increased temperatures and drought. ⁵⁹ Most adaptation components described adaptation efforts to protect terrestrial ecosystems and forests, with Parties aiming in particular to increase protected areas and connectivity, enhance urban biodiversity and forest areas, conserve vulnerable or threatened species, restore degraded lands and ecosystems and implement sustainable forest management and reforestation.

166. Global populations experiencing water scarcity and affected by major river floods are projected to increase, and climate change is expected to reduce raw water quality and pose risks to drinking water quality. In most adaptation components, freshwater resources were identified as a priority area and measures for enhancing availability, efficiency and quality of water supplies were presented, including enhancing or building water infrastructure and water resource plans, strategies and systems. Parties are aiming to strengthen watershed management, efficiency of water use and irrigation. Integrated water resources management, protection and restoration of water-related ecosystems such as forests, wetlands and rivers, and supply diversification were highlighted measures. Efforts to promote transboundary water management and cooperation were also included.

167. Low-lying coastal areas are increasingly exposed to the risks associated with sea level rise as a result of increasing warming, which include saltwater intrusion, flooding, and infrastructure damage. Many adaptation components included measures for protecting coastal and low-lying areas, including river deltas, and addressing sea level rise, erosion and saltwater intrusion. A few identified preventing loss of land as a main adaptation objective, with efforts including assessing and monitoring impacts on and vulnerability of coasts and national plans for coastal protection and management, implementing nature-based solutions for coastal restoration and protection and defining standards, regulations and guidelines for construction and flood protection. Parties also described efforts to adopt integrated coastal zone management approaches.

168. Coastal ecosystems are being affected by ocean warming, sea level rise, oxygen loss, acidification, intensified marine heatwaves, and salinity intrusion. Sea level rise is impacting coastal ecosystems through habitat contraction, geographical species shift, and loss of ecosystem functionality and biodiversity. ⁶² Some adaptation components outlined efforts to adapt ocean ecosystems to promote sustainable development while safeguarding oceans. Measures are focused on investing in ocean and the 'blue' economy and protecting marine and coastal ecosystems, with a focus on coral reefs, and seagrass and mangrove restoration and conservation. To support these measures, Parties identified steps to establish or strengthen related monitoring, surveillance and assessment systems and programmes.

169. Climate change is expected to impact key economic sectors. For instance, patterns of energy demand will change in particular in terms of heating and cooling needs, and supply

⁵⁸ As footnote 57 above, pp.19–20.

⁵⁹ As footnote 57 above, pp.14–15.

⁶⁰ As footnote 57 above, p.14.

⁶¹ See p.8 of the SR1.5.

⁶² See p.13 of IPCC. 2019. Summary for Policymakers. *In*: H-O Pörtner, DC Roberts, V Masson-Delmotte, et al. (eds.). *IPCC Special Report on the Ocean and Cryosphere in a Changing Climate*. Available at https://www.ipcc.ch/srocc/chapter/summary-for-policymakers/.

will be affected depending on sources, technologies and regions.⁶³ Many adaptation components described efforts to adapt key economic sectors and services, in particular energy, infrastructure, transportation and tourism. Efforts in the energy sector include impact analysis and planning, protection of hydropower resources and installations, diversification (e.g. by expanding clean energy), energy efficiency, energy conservation (through standards, labels and awareness) and storage. A few Parties outlined adaptation plans for the mining sector, which include tools for ensuring operability of hydrocarbon facilities. Parties are aiming to ensure resilience of infrastructure through, for example, risk assessments for critical infrastructure, building codes and resilience standards, associated education, elevation and nature-based solutions. Transportation was a focus area in some adaptation components, with adaptation measures including enhancing risk evaluation, such as by using geographic information systems, and developing green road infrastructure. Tourism is to be addressed through, for example, mainstreaming climate risk in sectoral policies; financial instruments and insurance; diversification towards, for example, green tourism; and protecting key locations (e.g. winter resorts, coasts and heritage sites). In some adaptation components, the industrial sector was considered in adaptation planning.

- 170. Climate change is projected to slow down economic growth and make poverty reduction more difficult.⁶⁴ Some adaptation components identified livelihoods as an adaptation priority area. Innovative livelihood strategies, social safeguards for vulnerable, financial assistance economic diversification were identified as being helpful in responding to loss of livelihoods.
- 171. Many key climate risks will impact urban areas,⁶⁵ and major impacts are projected in rural areas on water supply, food security and agricultural income.⁶⁶ Human habitats and settlements, including urban areas, were identified as priority areas in many adaptation components. Efforts in this area are aimed at adapting and enhancing the resilience of both rural and urban settlements, responding to human mobility needs and addressing forced displacement. Measures include conducting research to understand the links between climate and migration; improving housing and other infrastructure; establishing temporary resettlement and shelter programmes to support displaced people; creating migration opportunities and arrangements for relocation, while ensuring the right to remain. Some efforts are focused on adaptation of cities and urban areas, including through planning, vulnerability and risk assessment, upgrading informal settlements and creating urban greening and nature-based solutions.
- 172. Many adaptation components described measures for enhancing disaster risk management and early warning systems. Policy and institutional measures include enhancing risk assessment and monitoring, integrating disaster risk management into adaptation efforts, and establishing early warning systems, including a national multi-hazard early warning system, community-based systems, or systems specific to particular areas or sectors (e.g. coasts and rivers, forestry and ecosystems, water, agriculture, transportation, infrastructure, health and tourism) or hazards (e.g. for sea level rise, extreme events, disease outbreaks, drought and floods).

5. Contingency measures

173. Contingency measures for dealing with emergencies and impacts that occur regardless of adaptation efforts were highlighted in some adaptation components, such as strengthening resilience to impacts beyond the limits of adaptation through NAPs; search and rescue, contingency or emergency plans and systems; emergency shelters; humanitarian assistance civil defence; evacuation procedures; emergency or contingency funding; food reserves; disaster insurance schemes; livelihood protection policies; and support for displaced persons.

⁶³ As footnote 57 above, p.19.

⁶⁴ As footnote 57 above, p.20.

⁶⁵ See p.538 of IPCC. 2014. Climate Change 2014: Impacts, Adaptation, and Vulnerability. Contribution of Working Group II to the Fifth Assessment Report of the Intergovernmental Panel on Climate Change. CB Field, VR Barros, DJ Dokken, et al. (eds.). Cambridge and New York: Cambridge University Press. Available at http://www.ipcc.ch/report/ar5/wg2.

⁶⁶ As footnote 65 above, p.616.

For the agriculture and livestock sectors, Parties referred to insurance and risk management mechanisms, as well as post-disaster relief. In the fisheries sector, measures include using financial instruments such as insurance against extreme events and establishing a minimum income for fishers. Measures were also suggested for health, infrastructure, coasts and tourism.

6. Monitoring and evaluation, and understanding progress

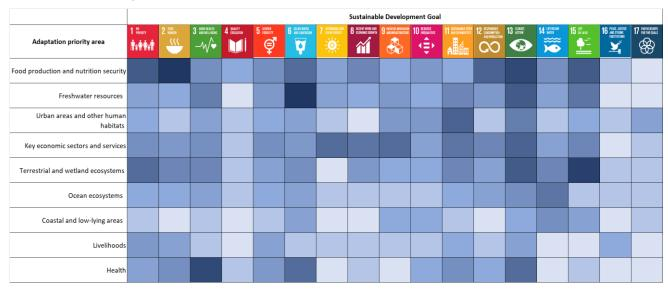
174. Many Parties described in their adaptation components their efforts to enhance monitoring and evaluation of adaptation, such as by focusing on tracking progress, reducing vulnerability, improving efficiency and effectiveness of actions, NAP implementation and support. Approaches included using systems for integrating climate and adaptation information, sectoral monitoring tools (e.g. in agriculture and tourism) and a platform for integrating tools for monitoring climate risk and low-emission development. Some of those Parties identified and described their intention to apply global, national or sectoral quantitative indicators for monitoring the development of specific climate parameters and impacts, and monitoring progress of specific measures and/or sectoral performance, including towards targets linked to a specific baseline. Quantified targets were identified in particular for the water, agriculture, forestry, sanitation, livestock, health, energy, transportation, hygiene, infrastructure and biodiversity sectors. Addendum 2 to this document provides an overview of more specific targets defined for key adaptation areas.

7. Synergies with mitigation and sustainable development

175. Some Parties elaborated on synergies between adaptation and mitigation (mitigation co-benefits of adaptation action are covered in chap. IV.G above). A few Parties identified how their mitigation action can generate adaptation co-benefits. For example, in the energy sector, using renewable energy can also enhance energy security and access to water and reduce pollution. Other mitigation measures, such as fuel switching, increasing efficiency, and forest preservation, afforestation and reforestation, were described as having adaptation co-benefits (e.g. mangrove forests protect coastlines). The health co-benefits of emission reductions were also highlighted.

176. Some Parties described how their adaptation actions relate to sustainable development frameworks, describing the overall linkages and synergies between their adaptation efforts and efforts towards the SDGs; identifying the essential role of adaptation in the achievement of SDGs, as well as the role of sustainable development in successful adaptation; and emphasizing the importance and benefits of integrating implementation of climate and SDG-related efforts. Further, some Parties specified how adaptation in specific priority areas contributes to achieving individual SDGs. Figure 11 provides an overview of the specific synergies identified between adaptation efforts and efforts towards SDGs.

Figure 11 Synergies between efforts in adaptation priority areas and efforts towards Sustainable Development Goals identified in nationally determined contributions



Note: The shading reflects how frequently linkages were identified by Parties: the darker the shading, the more frequently linkages were identified.

K. Domestic mitigation measures⁶⁷

- 177. Under Article 4, paragraph 2, of the Paris Agreement, Parties shall pursue domestic mitigation measures with the aim of achieving the objectives of their NDCs.
- 178. Almost all Parties outlined such measures in their NDCs as key instruments for achieving mitigation targets of their NDCs and/or specific priority areas of national importance, which are often a subset of one or more IPCC sectors, including energy supply, transport, buildings, industry, ⁶⁸ agriculture, LULUCF and waste. Most Parties communicated measures in the priority areas of energy supply, transport, LULUCF and buildings, many identified measures in agriculture and waste, and some indicated measures in industry (see figure 12).
- 179. Many Parties communicated one or more quantitative mitigation targets specific to priority areas or sub-areas, which support and underpin their overall mitigation targets. Such quantitative mitigation targets were provided most frequently for energy supply by many Parties, followed by LULUCF and cross-cutting or other.

⁶⁷ See addendum 2 to this document for additional information on domestic mitigation measures.

⁶⁸ Covers measures targeting emissions from fuel use in industry, industrial process emissions and emissions from product use. For the scopes of the other priority areas, including cross-cutting or other, see addendum 2 to this document.

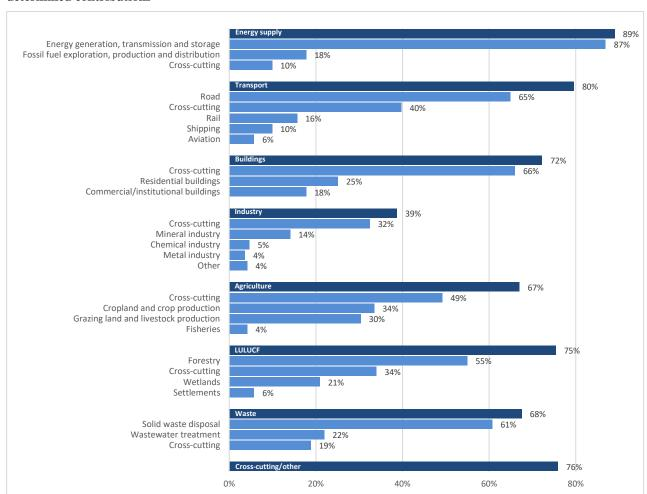


Figure 12
Share of Parties referring to specific priority areas and sub-areas for domestic mitigation measures in nationally determined contributions

Note: If a Party communicated more than one measure for a specific priority area or sub-area, it was counted as one Party communicating measures for that area.

1. Sub-areas and mitigation options under priority areas

- 180. Of the sub-areas under priority areas communicated, energy generation, transmission and storage was most frequently identified by most Parties, followed by the cross-cutting sub-area⁶⁹ under buildings; and road transport (see figure 12), which together cover the most frequently indicated mitigation options⁷⁰ (see figure 13).
- 181. Renewable energy generation was the most frequently indicated mitigation option, followed by improving energy efficiency of buildings; multisector energy efficiency improvement; afforestation, reforestation and revegetation; and improving energy efficiency of transport (see figure 13). Some Parties communicated quantitative targets for renewable energy share (ranging from 15 to 100 per cent) in electricity generation by 2030; and many

Covers measures applicable to more than one sub-area under a priority area. For example, the cross-cutting sub-area under buildings covers measures applicable to both residential buildings and commercial or institutional buildings, and the cross-cutting sub-area of energy supply covers measures applicable to both energy generation, transmission and storage, and fossil fuel exploration, production, transport and distribution.

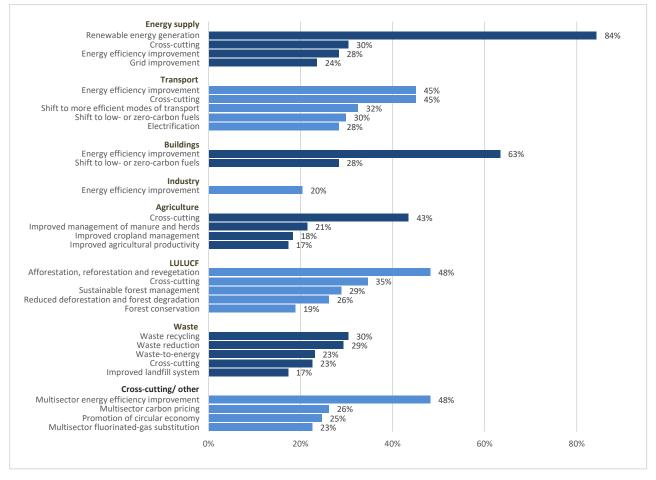
Refers in this report to expected key mitigation effects or categories of domestic mitigation measures, which were identified by analysing the trend in the measures set out in the new or updated NDCs and by referring to those identified in the previous NDC synthesis report and relevant IPCC reports, including the SR1.5.

of those target shares fall within or above the IPCC range of 47–65 per cent consistent with 1.5 °C pathways.⁷¹

182. For the Parties that communicated new or updated NDCs, renewable energy generation continued, as in their previous NDCs, to be the most frequently indicated mitigation option and focus of quantitative mitigation targets, with the share of Parties indicating this option and target sharply increasing from 48 to 85 per cent and from 34 to 59 per cent, respectively, since their previous NDCs.

Figure 13

Share of Parties referring to the frequently indicated mitigation options in nationally determined contributions



Note: If a Party communicated more than one measure for one of the frequently indicated mitigation options, it was counted as one Party communicating measures for that option.

- 183. In the priority areas related to supply and end-use of energy such as energy supply, transport, buildings and industry, renewable energy generation and shifting to low- or zero-carbon fuels were frequently or widely indicated as key mitigation options relevant to reducing the carbon intensity of electricity and other fuels (see figure 13); electrification was mentioned in relation to increasing the share of final energy supplied by electricity and switching fuel use from fossil fuels to electricity in end-use sectors such as transport and buildings, benefiting from electricity with reduced carbon intensity; and improving energy efficiency and shifting to more efficient modes of transport were often referenced in relation to reducing energy demand.
- 184. More broadly across all priority areas, Parties frequently indicated waste reduction, waste-to-energy, improved management of manure and herds, and fluorinated gas substitution as key mitigation options relevant to reducing non-CO₂ emissions (see figure 13). In addition, Parties often communicated mitigation options related to circular economy,

⁷¹ The interquartile range of global renewable energy share in electricity generation by 2030 consistent with the emission pathways to 1.5 °C with no or limited overshoot in the SR1.5.

including reducing and recycling waste and promoting circular economy. Measures related to multisector carbon pricing were frequently identified as efficiently incentivizing low-carbon behaviours and technologies by putting a price on GHG emissions.

- 185. Most Parties included mitigation measures in the area of LULUCF in their NDCs. In terms of key mitigation options relevant to enhancing carbon sequestration in soil or vegetation, afforestation, reforestation, revegetation, sustainable forest management and reduced deforestation and forest degradation were most frequently indicated (see figure 13). In this context, many developing country Parties referred to reducing deforestation as a priority with high mitigation potential, including through efforts to implement REDD+activities. Many Parties highlighted the importance of socioeconomic and environmental non-carbon benefits resulting from these mitigation activities, including for adaptation.
- 186. The SR1.5 identifies mitigation options considered relevant to aligning with 1.5 °C pathways, including:
- (a) Halting investment in unabated coal by 2030. A few Parties communicated corresponding measures, such as phasing out use of unabated coal to produce electricity by 2025;
- (b) Phasing out of sales of fossil-fuel passenger vehicles by 2035–2050. A few Parties communicated corresponding measures, including banning new registration of diesel and gasoline vehicles after 2030;
- (c) Requiring newly constructed buildings to be near zero energy by 2020. Some Parties communicated corresponding measures, such as requiring new buildings constructed after 1 January 2020 to consume almost zero energy;
- (d) Expanding forest cover by 2030. A few Parties communicated quantitative targets for increasing national forest cover, such as increasing forest cover to 60 per cent of the national territory without competing for land with the agriculture sector;
- (e) Reducing food waste and loss.⁷² A few Parties communicated measures for reducing food waste as part of waste reduction, such as taking action through voluntary agreements with the food industry and expanding food waste collection to achieve zero food waste to landfill by 2030.

2. Coherence and synergies with development priorities

- 187. Many Parties highlighted policy coherence and synergies between their mitigation measures and development priorities. The share of Parties highlighting policy coherence and synergies has sharply increased, from 46 to 75 per cent, in the new or updated NDCs compared with their previous NDCs.
- 188. Some identified domestic mitigation measures in the context of the longer-term measures and policies set out in their LT-LEDS and/or other relevant national long-term low-emission development strategies or laws; for example, by identifying domestic mitigation measures for the NDC on the basis of programmes of actions or mitigation options set out in the national LT-LEDS, by formalizing net zero emission targets by 2050 and by requiring governments to report on the implementation of measures in their NDCs at least once every five years to ensure oversight of progress towards the 2050 targets.
- 189. In addition, some Parties clarified the alignment between their mitigation measures and efforts towards specific SDGs, highlighting the multiple co-benefits of their measures for sustainable development and the cost-effectiveness of their measures in relation to sustainable development under their fiscal constraints, including those due to the COVID-19 pandemic. For example, a few Parties communicated one or several specific SDGs in relation

The SR1.5 refers to food waste as inappropriate human consumption of food that leads to food spoilage associated with inferior quality or overproduction, while food loss refers to the decrease in mass and nutritional value of food due to poor infrastructure, logistics and lack of storage technologies. The SR1.5 further states that decreasing food waste and loss contributes to land transition in line with 1.5 °C pathways by limiting various demands for land, including for production of food and livestock feed, that may compete with demand for land for afforestation.

to which there are synergies with their priority areas or mitigation measures (see figure 14), with energy supply measures contributing to achieving SDG 7 (affordable and clean energy) and LULUCF measures contributing to achieving SDG 15 (life on land) most frequently indicated; and a few considered contribution to achieving SDGs as a criterion for identifying such measures to be included in their NDCs.

Figure 14
Synergies between efforts in mitigation priority areas and efforts towards Sustainable Development Goals identified in nationally determined contributions

	Sustainable Development Goal																
Mitigtion priority area	1 Pourry Michigan	2 ZERO HUNDER	3 COOD REALTH AND WELL-BEING	4 QUALITY EDUCATION	5 contr	G CLEAN WATER AND SANITATION	7 ATTOERMILE AND CLEAN ENERGY	8 ECONOMIC GREWTH	9 NUCLEITE INFONCIORE	10 REDUCED INEQUALITIES	11 SISTANALE CITES AND COMMUNITIES	12 RESPONSIBLE CONSUMPTION AND PRODUCTION	13 CLIVATE ACTION	14 HERELOW WATER	15 ON LAND	16 PEACE JUSTICE AND STRONG INSTITUTIONS	17 MAETALTESMEN FOR THE GOALS
Energy supply																	
Transport																	
Buildings																	
Industry																	
Agriculture																	
LULUCF																	
Waste																	
Cross-cutting/other																	

Note: The shading reflects how frequently linkages were identified by Parties: the darker the shading, the more frequently linkages were identified.

190. Further, some of the Parties that communicated new or updated NDCs highlighted synergies between their mitigation measures and green recovery from the impacts of the COVID-19 pandemic, such as implementing a "Green New Deal" for accelerating implementation of the measures identified in the updated NDC.

L. Means of implementation

- 191. Almost all Parties provided information on some or all means of implementation in their NDCs, although the structure and depth of that information varied significantly. While some Parties included a dedicated section on means of implementation or separate sections on finance, technology and/or capacity-building, many mentioned or referred to aspects of means of implementation in other sections of their NDCs.
- 192. Some Parties provided information on specific climate finance, technology and capacity-building projects, including, for some, detailed information on financial and technical requirements, implementing entities and time frames.
- 193. Some Parties highlighted South–South, triangular or regional cooperation as support mechanisms for NDC implementation, including for specific aspects of financial assistance, capacity-building and technology development and transfer.

1. Finance

194. Almost all Parties provided information on finance as a means of NDC implementation, with most characterizing finance in terms of international support needed and some mentioning finance in relation to domestic implementation only. A few mentioned finance in the context of providing financial support for other countries' NDC implementation. Many Parties provided qualitative information on how finance will be used as a means of implementation either in general or through specific actions for financing mitigation or adaptation support, such as earmarking public expenditure, establishing climate funds or supporting financial systems. Many also included quantitative information on financial investment or expenditure to support their NDCs, such as on financing specific technology development funds, economy-wide budgetary programmes or specific projects and needs for financial support.

- 195. Some Parties provided quantitative estimates of financial support needs, which were often expressed as total amounts over the time frame of the NDC. Many of them provided updated quantitative estimates of financial support needs and many others provided estimates for the first time in their new or updated NDCs. Most of those Parties also made efforts to differentiate quantitative estimates for conditional actions reliant on international support from those for unconditional actions that may be financed from domestic sources.
- 196. Some Parties provided information on financial support needs across mitigation and adaptation themes or sectors, and a few provided total estimates. Mitigation finance is needed across renewable energy, energy efficiency, transport and forestry, while adaptation finance is needed for activities related to water, agriculture, coastal protection and resilience.

2. Technology development and transfer

- 197. With regard to information on technology development and transfer for NDC implementation, most Parties covered qualitative aspects and also quantitative aspects.
- 198. Many Parties referred to technology development and transfer in the context of actions that inherently address both adaptation and mitigation or focus on mitigation. Many Parties also made reference to climate technology for adaptation.
- 199. Information provided by Parties on climate technology related matters was mainly on specific technologies to be deployed; technology needs; policy, regulatory and legal aspects; technology innovation, research and development; and support required by Parties or support provided by Parties for technology development and transfer.
- 200. In terms of specific technologies that Parties intend to use for achieving their adaptation and mitigation targets, the most frequently identified were cross-sectoral energy-efficient appliances and processes, enhanced utilization of renewable energy technologies such as hydropower, solar, wind and biomass, low- or zero-emission vehicles, blended fuel and climate-smart agriculture.
- 201. Technology needs mentioned by Parties were mainly in the areas of energy, agriculture, water, waste, transport, climate observation and early warning. As regards technology innovation, research and development, some Parties included information on promoting collaboration between countries and promoting institutions, mechanisms, tools and business models that foster progress in this area. Actions on policy, regulatory and legal aspects commonly referred to by Parties include developing or updating policies and strategies to promote technology innovation, promoting use of renewable energy and accelerating adoption and transfer of climate technologies. A few Parties included specific information on their intended provision of support to developing country Parties, while some Parties indicated the support needed for development and deployment of climate technologies, for example in the areas of energy, energy efficiency and agriculture.

3. Capacity-building

- 202. Many Parties identified capacity-building as a prerequisite for NDC implementation. Some Parties provided a specific section containing information on capacity-building needs. Capacity-building needs were identified for formulating policies, integrating mitigation and adaptation into sectoral planning processes, accessing finance, and providing the necessary information for clarity, transparency and understanding of NDCs. Capacity-building needs were assessed in three ways: by thematic area, by sector and by category.
- 203. With regard to thematic areas, many Parties provided information on cross-cutting capacity-building needs, whereas some others expressed capacity-building needs for adaptation and some others for mitigation. Also, a few Parties indicated capacity-building needs for addressing loss and damage and many Parties identified their efforts or needs in relation to sectoral capacity-building. Many Parties identified capacity-building needs that

were multisectoral, followed by some others that identified needs relating to the subsector other, 73 buildings and infrastructure, energy and/or health.

204. With regard to capacity-building categories, many Parties referred to cross-cutting capacity-building needs, mainly for facilitation of training, education, peer-to-peer learning and awareness-raising. Some Parties emphasized the importance of capacity-building to support institutional strengthening in order to ensure the sustainability and retention of capacities at the national level.

205. The share of Parties that referred to capacity-building in specific sections of their new or updated NDCs increased significantly compared with their previous NDCs, with the number of Parties indicating that capacity-building needs were mostly of a multisectoral nature having risen significantly. The number of Parties expressing capacity-building needs for adaptation also increased, this being the thematic area in which most capacity-building needs were expressed. Parties continued to emphasize the importance of capacity-building to support institutional strengthening in their new and updated NDCs.

Covers capacity-building needs and gaps applicable to sectors that do not fall within the sectors identified for the data analysis, such as sustainable tourism, empowerment of women, youth engagement, coastal areas, waste management, GHGs and land.