Eighth Review Conference of the States Parties to the Convention on the Prohibition of the Development, Production and Stockpiling of Bacteriological (Biological) and Toxin Weapons and on Their Destruction

29 September 2016

Original: English

Geneva, 7-25 November 2016

Item 10 (b) of the provisional agenda

Review of the Convention as provided for in its Article XII: Articles I-XV

History and operation of the confidence-building measures


Background information document submitted by the Implementation Support Unit

Amendments

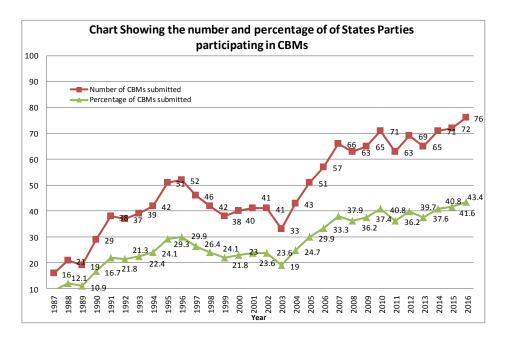
- 1. Paragraph 40 should read
- 40. The level of participation in the CBMs has remained low over the course of the last five years with a total of 91 States Parties providing information. A total of 53 of those States Parties have participated every year since the Seventh Review Conference. Ten States Parties have submitted CBMs for the first time during the last five years and one State Party for the first time ever as an independent State. Between 65 and 76 submissions were received annually between 2012 and 2016 with 33 to 44 percent of them made publicly available on the BWC website. Annex I shows data in summary tabular form on the participation of States Parties in the CBMs each year since the Seventh Review Conference, while Annex II provides the standard detailed information on CBM returns submitted as of 26 September 2016 for calendar year 2015. Additionally, the chart below presents the overall trend of CBM submissions by States Parties between 1987 and September 2016.

GE.16-16802(E)










- 2. Paragraph 41 should read
- 41. As mentioned above, CBMs can be submitted in any official language and there is no budget for the CBMs to be translated into any other languages. The chart below gives details on the languages of submission of the almost 350 individual CBM returns submitted between 2012 and September 2016.



3. Annexes I and II *should read* as below

Annex I

[English only]

Participation in the CBMs since the Seventh Review Conference

Key: x = submitted a CBM in that year (covering the previous calendar year). The year of the Review Conference is highlighted in grey. The cut-off date for CBMs reflected in the below table is 26 September 2016.

1 Afghanistan 2 Albania x x 3 Algeria x x 4 Andorra x x 5 Angola x x x 6 Antigua and Barbuda x x x x 7 Argentina x x x x 8 Armenia x x x x 9 Australia x x x x 10 Austria x x x x 11 Azerbaijan x x x x 12 Bahamas x x x x x 12 Bahamas x	2016
3 Algeria x x 4 Andorra x x 5 Angola x x x 6 Antigua and Barbuda x x x x 7 Argentina x x x x x 8 Armenia x	
Andorra Angola Antigua and Barbuda Argentina Argentina Armenia Australia Azerbaijan Bahamas Bahamas Bahamas Bahabados Belize Belize Benin Belize Bosnia and Herzegovina Bosswana	X
5 Angola 6 Antigua and Barbuda 7 Argentina x x x x 8 Armenia x x x x x 9 Australia x	X
6 Antigua and Barbuda 7 Argentina	
7 Argentina x x x x 8 Armenia x x x x x 9 Australia x	
8 Armenia x </td <td></td>	
9 Australia x	X
10 Austria x x x x 11 Azerbaijan x x x x 12 Bahamas 13 Bahrain	X
11 Azerbaijan x x x 12 Bahamas 13 Bahrain 14 Bangladesh 15 Barbados 16 Belarus x x x 17 Belgium x x x x 18 Belize x x x x 19 Benin x<	X
12 Bahamas 13 Bahrain 14 Bangladesh 15 Barbados 16 Belarus	X
13 Bahrain 14 Bangladesh 15 Barbados 16 Belarus x x x x 17 Belgium x x x x 18 Belize	
14 Bangladesh 15 Barbados 16 Belarus x x x x 17 Belgium x x x x 18 Belize 19 Benin x x x x 20 Bhutan x x x x 21 Bolivia 22 Bosnia and Herzegovina	
15 Barbados 16 Belarus x x x x 17 Belgium x x x x 18 Belize 19 Benin x x x x 20 Bhutan x x x x x 21 Bolivia <t< td=""><td></td></t<>	
16 Belarus x x x x x 17 Belgium x x x x x x x 18 Belize 19 Benin 20 Bhutan x x x x x x x 21 Bolivia 22 Bosnia and Herzegovina 23 Botswana	
17 Belgium x x x x x 18 Belize 19 Benin 20 Bhutan x x x x x x 21 Bolivia 22 Bosnia and Herzegovina 23 Botswana	
18 Belize 19 Benin 20 Bhutan x x x x 21 Bolivia 22 Bosnia and Herzegovina 23 Botswana	X
19 Benin 20 Bhutan x x x 21 Bolivia 22 Bosnia and Herzegovina 23 Botswana	X
20 Bhutan x x x x 21 Bolivia 22 Bosnia and Herzegovina 23 Botswana	
21 Bolivia 22 Bosnia and Herzegovina 23 Botswana	
Bosnia and HerzegovinaBotswana	X
23 Botswana	
24 Brazil x x x x	
- Zimili	X
25 Brunei Darussalam x	
26 Bulgaria x x x x	
27 Burkina Faso	
28 Burundi	
29 Cambodia	

No.	State Party	2012	2013	2014	2015	2016
30	Cameroon					X
31	Canada	X	X	X	X	X
32	Cape Verde					
33	Chile	X	X	X	X	X
34	China	X	X	X	X	X
35	Colombia	X		X	X	X
36	Congo					
37	Cook Islands					
38	Costa Rica					
39	Côte d'Ivoire					
40	Croatia	X	X	X	X	X
41	Cuba	X	X	X	X	X
42	Cyprus	X	X	X	X	X
43	Czech Republic	X	X	X	X	X
44	Democratic People's Republic of Korea					
45	Democratic Republic of the Congo					
46	Denmark	X	X	X	X	X
47	Dominica					
48	Dominican Republic					
49	Ecuador	X	X	X	X	X
50	El Salvador					
51	Equatorial Guinea					
52	Estonia		X	X	X	X
53	Ethiopia					
54	Fiji					
55	Finland	X	X	X	X	X
56	France	X	X	X	X	X
57	Gabon					X
58	Gambia					
59	Georgia	X	X	X	X	X
60	Germany	X	X	X	X	X
61	Ghana					
62	Greece	X	X	X	X	
63	Grenada					
64	Guatemala					
65	Guinea-Bissau					
66	Guyana					
67	Holy See					

No.	State Party	2012	2013	2014	2015	2016
68	Honduras					
69	Hungary	X	X	X	X	X
70	Iceland					
71	India	X	X	X	X	X
72	Indonesia				X	
73	Iran (Islamic Republic of)					
74	Iraq	X	X	X	X	X
75	Ireland			X	X	X
76	Italy	X	X	X	X	X
77	Jamaica					
78	Japan	X	X	X	X	X
79	Jordan		X	X	X	X
80	Kazakhstan				X	X
81	Kenya	X		X	X	X
82	Kuwait					
83	Kyrgyzstan			X	X	
84	Lao People's Democratic Republic					
85	Latvia	X	X	X	X	X
86	Lebanon	X		X		X
87	Lesotho					
88	Libyan Arab Jamahiriya	X	X	X		
89	Liechtenstein	X	X	X	X	X
90	Lithuania	X	X	X	X	X
91	Luxembourg	X		X	X	X
92	Madagascar	X				
93	Malawi					X
94	Malaysia	X	X	X	X	X
95	Maldives					
96	Mali					
97	Malta	X	X	X	X	X
98	Marshall Islands					
99	Mauritania					
100	Mauritius				X	X
101	Mexico	X	X	X	X	X
102	Monaco					
103	Mongolia					
104	Montenegro					X

No.	State Party	2012	2013	2014	2015	2016
105	Morocco	Х	X		Х	
106	Mozambique					
107	Myanmar					X
108	Nauru					
109	Netherlands	X	X	X	X	X
110	New Zealand	X	X	X	X	X
111	Nicaragua		X			
112	Niger					
113	Nigeria					
114	Norway	X	X	X	X	X
115	Oman					X
116	Pakistan	X				
117	Palau					
118	Panama					
119	Papua New Guinea					
120	Paraguay					
121	Peru		X	X	X	X
122	Philippines					
123	Poland	X	X	X	X	X
124	Portugal	X	X	X	X	X
125	Qatar	X	X	X	X	X
126	Republic of Korea	X	X	X	X	X
127	Republic of Moldova	X	X	X	X	X
128	Romania	X	X	X	X	X
129	Russian Federation	X	X	X	X	X
130	Rwanda					
131	Saint Kitts and Nevis					
132	Saint Lucia					
133	Saint Vincent and the Grenadines					
134	San Marino					
135	Sao Tome and Principe					
136	Saudi Arabia					X
137	Senegal		X	X		
138	Serbia	X	X	X	X	X
139	Seychelles					X
140	Sierra Leone					
141	Singapore	X	X	X	X	X
142	Slovakia	X	X	X	X	X

No.	State Party	2012	2013	2014	2015	2016
143	Slovenia	X	X	X	X	X
144	Solomon Islands					
145	South Africa	X	X	X	X	X
146	Spain	X	X	X	X	X
147	Sri Lanka					
148	Sudan					
149	Suriname					
150	Swaziland					
151	Sweden	X	X	X	X	X
152	Switzerland	X	X	X	X	X
153	Tajikistan					
154	Thailand	X	X	X		X
155	The former Yugoslav Republic of Macedonia					
156	Timor-Leste					
157	Togo					
158	Tonga					
159	Trinidad and Tobago					
160	Tunisia					
161	Turkey	X	X	X	X	X
162	Turkmenistan	X				
163	Uganda					
164	Ukraine	X	X	X	X	X
165	United Arab Emirates					
166	United Kingdom of Great Britain and Northern Ireland	X	X	X	x	X
167	United States of America	X	X	X	X	X
168	Uruguay					
169	Uzbekistan	X	X	X	X	X
170	Vanuatu					
171	Venezuela (Bolivarian Republic of)					
172	Viet Nam					
173	Yemen	X	X			
174	Zambia					
175	Zimbabwe	X				
	Totals	69	65	71	72	76

Annex II

[English only]

Report on participation in the Confidence-Building Measures

Summary of participation in the CBMs covering calendar year 2015

Key: D = declaration submitted; ND = nothing to declare; NN = nothing new to declare.

State Party	A1	A2	В	С	Ε	F	G
Albania	ND						
Algeria	NN	ND	D	D	NN	NN	D
Argentina	D	ND	D	D	NN	ND	D
Armenia	D	ND	D	NN	D	ND	ND
Australia	NN	D	D	D	NN	NN	NN
Austria	NN	NN	ND	ND	NN	NN	ND
Belarus	D	D	D	NN	D	D	ND
Belgium	ND	D	ND	D	D	ND	D
Bhutan	ND	ND	ND	ND	NN	ND	ND
Brazil	D	ND	D	ND	D	D	D
Cameroon	ND	ND	D	ND	D	ND	D
Canada	D	D	D	D	D	NN	D
Chile	NN	NN	ND	ND	ND	ND	ND
China	D	D	ND	D	D	NN	D
Colombia	NN	ND	NN	ND	D	ND	D
Croatia	NN	NN	D	ND	ND	ND	NN
Cuba	D	D	ND	D	ND	NN	D
Cyprus	ND	ND	ND	NN	NN	ND	ND
Czech Republic	NN	NN	ND	D	NN	NN	D
Denmark	ND	NN	ND	ND	NN	NN	NN
Ecuador	NN	ND	ND	ND	NN	ND	ND
Estonia	NN	ND	NN	ND	NN	ND	ND
Finland	D	D	ND	D	D	ND	ND
France	D	D	D	D	D	D	D
Gabon	NN						

State Party	A1	A2	В	С	Е	F	G
Georgia	ND	D	ND	D	NN	D	D
Germany	D	D	D	D	NN	NN	D
Hungary	D	NN	D	D	NN	NN	D
India	D	D	NN	NN	D	D	NN
Iraq	NN	ND	D	ND	NN	ND	NN
Ireland	D	D	D	D	D	ND	D
Italy	D	D	NN	NN	NN	D	D
Japan	NN	D	ND	D	D	NN	NN
Jordan	ND						
Kazakhstan	D	D	D	D	D	NN	D
Kenya	ND	ND	ND	ND	D	ND	D
Latvia	D	D	ND	ND	NN	NN	ND
Lebanon	ND						
Liechtenstein	ND	ND	NN	NN	NN	ND	ND
Lithuania	NN	ND	D	ND	NN	ND	NN
Luxembourg	NN	ND	NN	NN	NN	ND	ND
Malawi	ND						
Malaysia	ND						
Malta	NN						
Mauritius	ND						
Mexico	D	ND	D	D	NN	ND	NN
Montenegro	D	ND	ND	ND	D	ND	ND
Myanmar	ND	ND	ND	ND	ND	ND	D
Netherlands	D	D	D	D	D	NN	D
New Zealand	D	ND	NN	ND	NN	NN	ND
Norway	ND	NN	ND	NN	D	NN	NN
Oman	ND						
Peru	D	ND	ND	ND	D	ND	ND
Poland	D	D	ND	D	D	ND	NN
Portugal	NN	ND	ND	ND	NN	NN	NN
Qatar	ND	ND	D	ND	ND	ND	ND
Republic of Korea	NN	D	ND	ND	D	ND	D

State Party	A1	A2	В		E	F	G
Republic of Moldova	NN	D	D	NN	D	NN	ND
Romania	D	ND	ND	D	D	ND	D
Russian Federation	D	D	ND	D	D	NN	D
Saudi Arabia	ND						
Serbia	ND						
Seychelles	ND						
Singapore	ND	D	NN	NN	NN	NN	NN
Slovakia	ND	ND	ND	D	NN	ND	ND
Slovenia	NN	ND	ND	ND	NN	ND	ND
South Africa	D	D	ND	ND	D	NN	ND
Spain	D	D	D	ND	D	ND	ND
Sweden	D	D	ND	ND	D	NN	NN
Switzerland	NN	NN	D	D	D	NN	D
Thailand	NN	ND	NN	NN	D	NN	D
Turkey	NN	ND	ND	ND	NN	NN	NN
Ukraine	D	ND	D	D	D	ND	D
United Kingdom of Great Britain and Northern Ireland	D	D	D	D	D	NN	D
United States of America	D	D	D	D	D	NN	D
Uzbekistan	ND						