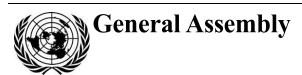
United Nations A/77/580



Distr.: General 7 December 2022

Original: English

Seventy-seventh session Agenda item 143 Human resources management

## Composition of the Secretariat: staff demographics

### Report of the Secretary-General

### Summary

The present report provides insights and summarizes trends of the staff composition of the United Nations Secretariat covering the period from 1 January to 31 December 2021. The report is presented to the General Assembly pursuant to its resolutions on human resources management, the most recent of which was resolution 72/254.

The overall number of staff of the Secretariat decreased by 1,065 staff, or 2.9 per cent, from 2020 to 2021. Even with an increase in appointments during the period due to the end of the temporary suspension of hiring for vacant regular budget posts in April 2021, the outflow of staff was greater owing to a 51.4 per cent increase in separations during the reporting period. The overall reduction of staff was driven by the completion of the mandate of the African Union-United Nations Hybrid Operation in Darfur (UNAMID) and the transition plan for the United Nations Organization Stabilization Mission in the Democratic Republic of the Congo (MONUSCO).

As two of the larger peacekeeping operations, based on the size of their staff, changes to UNAMID and MONUSCO had an impact on overall staff demographics. The trend in 2021 followed the pattern from the past five years, in which the reduction of staff in peacekeeping operations has been the main driver for the overall reduction of staff in the Secretariat. With the completion of the mandate of UNAMID, the number of staff in the Field Service category and of men in particular decreased. Correspondingly, given the outflow of men and an increase in the share of women being appointed, the representation of women increased for almost all entity types.

Equitable geographical representation of Member States under the system of desirable ranges is a high priority for the Secretary-General. The number of external movements, which includes initial appointments and reappointments, to posts subject to geographical distribution in 2021 increased by 90.4 per cent compared with the previous reporting period. This increase may be attributed to the lifting in mid-2021 of the temporary suspension of hiring for all vacant regular budget posts, which was one of the measures introduced to mitigate the operational impact of the liquidity





crisis. In terms of the system of desirable ranges, while the number of Member States within range increased from 103 in 2017 to 106 in 2021, the combined number of unrepresented and underrepresented Member States decreased from 63 in 2017 to 57 in 2021. However, the overall pace towards equitable geographical distribution has been slow and at times inconsistent.

With regard to gender parity, the ratio of women to total staff in the Professional and higher and Field Service categories increased by 1.3 percentage points to 42.2 per cent from 40.9 per cent in 2020, and from 38.2 per cent in 2017. As previously noted, there was an increase in appointments during the period resulting from the ending of the temporary suspension of hiring for all vacant regular budget posts, and the emergence from the coronavirus disease (COVID-19) pandemic, both of which had had an impact on the number of job openings published in 2020. Although both genders saw an increase in appointments, the increase in appointments of women was more prominent during the period.

Appointments of women during 2021 reached 54.4 per cent, 2.5 percentage points higher than in 2020. The net gain in the inflow of women as the share of women appointed was 13.2 percentage points higher than the share of women who separated from the Organization during the same period, which contributed to the increase in the ratio of women to total staff.

The increased share of women from developing countries was also notable during the reporting period. The share of Under-Secretaries-General with geographical status from developing countries increased from 54.8 per cent in 2017 to 65.6 per cent in 2021, with an increase of the share of women with geographical status from developing countries from 16.8 per cent in 2017 to 19.8 per cent in 2021. The increased share of staff with geographical status from developing countries at the Under-Secretary-General and D-1 level was also observed over the five-year period.

The present report features an extended retirement forecast, with projections of 5 years, 10 years and 20 years into the future. This long-range forecast highlights the generational and demographic shifts in the staff population that the Organization will prepare for, as outlined in the forthcoming report of the Secretary-General on ways forward in the implementation of reform mandates. Notably, by 2041, around half of the current staff workforce population will have retired.

The Secretary-General invites the General Assembly to take note of the present report.

# Contents

|          | Abbreviations and acronyms  |
|----------|---|
| I.       | Introduction  |
| II.      | All staff of the Secretariat  |
|          | A. Entity   |
|          | B. Category.  |
|          | C. Appointment type   |
|          | D. Gender   |
|          | E. Age  |
| III.     | Staff movements   |
|          | A. Entity   |
|          | B. Category   |
|          | C. Gender   |
|          | D. Age  |
| IV.      | Staff subject to the system of desirable ranges   |
|          | A. Entity   |
|          | B. Category   |
|          | C. Appointments   |
|          | D. Gender   |
|          | E. Age: forecast of retirements of staff under the system of desirable ranges   |
| V.       | Action to be taken by the General Assembly  |
| Infograp | phic  |
|          | Informational summary of the all-staff population of the Secretariat as at 31 December 2021   |
| Tables   |   |
| 1.       | Overview of staff demographics of the Secretariat as at 31 December 2021 and from 1 January to 31 December 2021                       |
| 2.       | Overview of staff demographic trends in the Secretariat as at 31 December for 2017 to 2021  |
| 3.       | Staff of the Secretariat and related entities of the United Nations system by appointment type and category as at 31 December 2021    |
| 4.       | Secretariat staff for 2017 to 2021 by hardship classification of duty station   |
| 5.       | All staff of the Secretariat by duty station as at 31 December 2021   |
| 6.       | Secretariat staff for 2017 to 2021 by regional group of Member States   |
| 7.       | Secretariat staff for 2017 to 2021 by geographical region   |
| 8.       | Change in the all-staff population of the Secretariat by the seven-entity grouping approach from 31 December 2020 to 31 December 2021 |
| 9.       | Staff in the Professional and higher categories by grade as at 31 December for 2017 to 2021   |

22-25063 **3/189** 

| 10. | All staff of the Secretariat by category, grade and entity as at 31 December 2021  |
|-----|--|
| 11. | Distribution of Secretariat staff at the D-1 level and above by economic grouping and gender as at 31 December for 2017 to 2021  |
| 12. | All staff of the Secretariat by appointment type, category and grade as at 31 December 2021  |
| 13. | High-level appointments with one-dollar-per-year contracts as at 31 December 2021  |
| 14. | All staff of the Secretariat by gender, category and grade as at 31 December 2021  |
| 15. | All staff of the Secretariat by category, grade, average age, average length of service and gender as at 31 December 2021  |
| 16. | All staff of the Secretariat by appointment type, category, average age and average length of service as at 31 December 2021   |
| 17. | Forecast of retirements from 1 January 2022 to 31 December 2026 by category for all staff of the Secretariat as at 31 December 2021  |
| 18. | Yearly forecast of retirements from 1 January 2022 to 31 December 2031 for staff of the Secretariat in the Director, Professional and Field Service categories by gender   |
| 19. | Summary of staff movements by gender from 1 January to 31 December 2021  |
| 20. | Separations by type and gender from 1 January to 31 December 2021  |
| 21. | Retirements by category, gender and average age from 1 January 2017 to 31 December 2021  |
| 22. | Appointments and separations from 1 January to 31 December 2021 in the 10 entities with the largest number of appointments in departments/offices, regional commissions and tribunals, and in peacekeeping operations and special political missions and other political presences |
| 23. | Appointments, separations and resignations by category, grade and gender from 1 January to 31 December 2021  |
| 24. | Resignations as a subset of separations of all staff of the Secretariat by category, grade and gender from 1 January to 31 December 2021   |
| 25. | Representation of Member States under the system of desirable ranges as at 31 December for 2017 to 2021  |
| 26. | Representation status of Member States under the system of desirable ranges as at 31 December 2021   |
| 27. | Distribution of Secretariat staff with geographical status by economic grouping as at 31 December 2021   |
| 28. | Distribution of Secretariat staff with geographical status by entity and grade as at 31 December 2021  |
| 29. | Distribution of Secretariat staff with geographical status by grade and gender as at 31 December 2021  |
| 30. | Distribution of Secretariat staff with geographical status at the D-1 level and above by economic grouping and gender as at 31 December for 2017 to 2021   |
| 31. | Appointment of Secretariat staff to posts subject to geographical distribution by gender, representation status and economic grouping from 1 January to 31 December 2021   |
| 32. | Appointment of Secretariat staff to posts subject to geographical distribution by gender, grade and number of nationalities represented from 1 January to 31 December 2021   |

| 33.     | Young professionals programme placements at the P-2 level by entity and gender from 1 January to 31 December 2021   |
|---------|---|
| 34.     | Gender distribution of Secretariat staff with geographical status by grade as at 31 December for 2017 to 2021   |
| 35.     | Forecast of retirements from 1 January 2022 to 31 December 2026 by category for all Secretariat staff with geographical status as at 31 December 2021                         |
| 36.     | Percentage of staff with geographical status forecast to retire during the period from 1 January 2022 to 31 December 2026 by Member States                                    |
| 37.     | Changes in representation status of Member States as a result of expected retirements during the period from 1 January 2022 to 31 December 2031                               |
| Figures |   |
| I.      | All staff of the Secretariat from 2017 to 2021  |
| II.     | All staff of the Secretariat based on the seven-entity grouping approach as at 31 December for 2017 to 2021   |
| III.    | Percentage of all staff of the Secretariat by category as at 31 December 2021   |
| IV.     | All staff of the Secretariat by appointment type as at 31 December for 2020 and 2021  |
| V.      | All staff of the Secretariat by appointment type and entity as at 31 December 2021  |
| VI.     | Percentage of all staff of the Secretariat by gender and entity as at 31 December for 2020 and 2021.  |
| VII.    | Staff of the Secretariat in departments/offices, regional commissions and tribunals by gender and entity as at 31 December 2021   |
| VIII.   | Staff of the Secretariat in peacekeeping operations and special political missions and other political presences by gender and entity as at 31 December 2021                  |
| IX.     | Staff of the Secretariat by gender and entity according to the seven-entity grouping approach as at 31 December for 2017, 2020 and 2021                                       |
| X.      | Average age of all staff of the Secretariat by gender as at 31 December for 2017 to 2021  |
| XI.     | Distribution of all staff of the Secretariat by age as at 31 December 2021  |
| XII.    | Distribution of all staff of the Secretariat in departments/offices, regional commissions and tribunals by age and gender as at 31 December 2021                              |
| XIII.   | Distribution of all staff of the Secretariat in peacekeeping operations and special political missions and other political presences by age and gender as at 31 December 2021 |
| XIV.    | Yearly forecast of retirements from 1 January 2022 to 31 December 2041 for all staff of the Secretariat by entity group and gender  |
| XV.     | Distribution of appointments and separations by age from 1 January to 31 December 2021  |
| XVI.    | Multidirectional movement patterns of representation status under the system of desirable ranges as at 31 December for 2017 to 2021   |
| XVII.   | Gender distribution of Secretariat staff with geographical status as at 31 December for 2017 to 2021  |
| XVIII.  | Gender distribution of Secretariat staff with geographical status at the D-1 level and above as at 31 December for 2017 to 2021   |
| XIX.    | Yearly forecast retirements of Secretariat staff with geographical status by representation status and gender as at 31 December 2021 for 2022 to 2041.                        |

22-25063 **5/189** 

#### Annex Comprehensive statistical tables ..... 84 All staff by nationality, gender, category and appointment type as at 31 December 2021 . . . . 84 1.A All staff by entity, location, gender, category and appointment type as at 31 December 2021. 104 1.B 1.C National Professional Officers by entity as at 31 December for 2017 to 2021 ..... 131 Change in the all-staff population of the Secretariat by entity from 31 December 2020 to 1.D 31 December 2021..... 133 Staff with geographical status by nationality, gender and grade, including appointments and 2.A separations, as at 31 December 2020 and 31 December 2021 ..... 141 2.B Staff with geographical status at senior levels by nationality and grade as at 31 December for 161 Staff in the Professional category in posts with special language requirements by nationality, gender and grade, including appointments and separations, as at 31 December 2020 and 31 December 2021..... 168 3. Secretariat staff by category, grade and funding source as at 31 December 2021 ...... 188 189

### Abbreviations and acronyms

ACABQ-SEC Secretariat of the Advisory Committee on Administrative and Budgetary

Questions

ASG Assistant Secretary-General

ATSMT Analytical Support and Sanctions Monitoring Team pursuant to resolutions

1526 (2004) and 2253 (2015) concerning Islamic State in Iraq and the Levant (Da'esh), Al-Qaida and the Taliban and associated individuals and entities; and the Office of the Ombudsperson established pursuant to resolution 1904 (2009)

BINUH United Nations Integrated Office in Haiti

BOA-SEC Secretariat of the United Nations Board of Auditors and Panel of External

Auditors of the United Nations Secretariat

CNMC Cameroon-Nigeria Mixed Commission

CS corporate service entities

CTED Counter-Terrorism Committee Executive Directorate

D Director levels 1 and 2

D+ Director level and above

DESA Department of Economic and Social Affairs

DGACM Department for General Assembly and Conference Management

DGC Department of Global Communications

DMSPC Department of Management Strategy, Policy and Compliance

DOS Department of Operational Support

DPO Department of Peace Operations

DPPA Department of Political and Peacebuilding Affairs

DSG Deputy Secretary-General

DSS Department of Safety and Security

ECA Economic Commission for Africa

ECE Economic Commission for Europe

ECLAC Economic Commission for Latin America and the Caribbean

EOSG Executive Office of the Secretary-General

ESCAP Economic and Social Commission for Asia and the Pacific

ESCWA Economic and Social Commission for Western Asia

ETHICS Ethics Office

FF field-focused entities

FS Field Service

22-25063 7/189

FT Fixed-term

GCO Global Compact Office

GOE-DRC Group of Experts on the Democratic Republic of the Congo

GS+ General Service and related categories

HQ Headquarters-based entities

HSU Human Security Unit

IAAC-SEC Secretariat of the Independent Audit Advisory Committee

ICJ International Court of Justice

ICSC International Civil Service Commission

IIIM-Syria International, Impartial and Independent Mechanism to Assist in the Investigation

and Prosecution of Persons Responsible for the Most Serious Crimes under International Law Committed in the Syrian Arab Republic since March 2011

IM-Myanmar Independent Investigative Mechanism for Myanmar

INT Interpreters

IRMCT International Residual Mechanism for Criminal Tribunals

ITC International Trade Centre

LT Language teachers

MINURSO United Nations Mission for the Referendum in Western Sahara

MINUSCA United Nations Multidimensional Integrated Stabilization Mission in the

Central African Republic

MINUSMA United Nations Multidimensional Integrated Stabilization Mission in Mali

MONUSCO United Nations Organization Stabilization Mission in the Democratic Republic

of the Congo

NPO National Professional Officer

OAH offices away from Headquarters

OAJ Office of Administration of Justice

OCHA Office for the Coordination of Humanitarian Affairs

OCT Office of Counter-Terrorism

ODA Office for Disarmament Affairs

OEERC Office of the United Nations Emergency Ebola Response Coordinator

OHCHR Office of the United Nations High Commissioner for Human Rights

OHRLLS Office of the High Representative for the Least Developed Countries,

Landlocked Developing Countries and Small Island Developing States

OICT Office of Information and Communications Technology

OIOS Office of Internal Oversight Services

OLA Office of Legal Affairs

OMBUD Office of the Ombudsperson established pursuant to Security Council resolution

1904 (2009)

OOSA Office for Outer Space Affairs

OPESG-WS Office of the Personal Envoy of the Secretary-General for Western Sahara

OSAA Office of the Special Adviser on Africa

OSASG Office of the Special Adviser to the Secretary-General

OSASG-Cyprus Office of the Special Adviser to the Secretary-General on Cyprus

OSASG-POG Office of the Special Adviser to the Secretary-General on the Prevention of

Genocide

OSC SEA Office of the Special Coordinator on Improving the United Nations Response to

Sexual Exploitation and Abuse

OSCS Office of the Special Coordinator for Development in the Sahel

OSEH Office of the Special Envoy for Haiti

OSE HoA Office of the Special Envoy of the Secretary-General for the Horn of Africa

OSESG Office of the Special Envoy of the Secretary-General (Burundi)

OSESG-GL Office of the Special Envoy of the Secretary-General for the Great Lakes Region

OSESG-MYR Office of the Special Envoy of the Secretary-General on Myanmar

OSESG-SC1559 Office of the Special Envoy of the Secretary-General for the implementation of

Security Council resolution 1559 (2004)

OSESG-Syria Office of the Special Envoy of the Secretary-General for Syria

OSESG-Yemen Office of the Special Envoy of the Secretary-General for Yemen

OSET Office of the Envoy of the Secretary-General on Technology

OSRSG-CAAC Office of the Special Representative of the Secretary-General for Children and

Armed Conflict

OSRSG-SVC Office of the Special Representative of the Secretary-General on Sexual

Violence in Conflict

OSRSG-VAC Office of the Special Representative of the Secretary-General on Violence

against Children

OVRA Office of the Victims' Rights Advocate

P Professional category

P+ Professional and higher categories

PC Permanent or continuing

PIA Public information assistants

22-25063 **9/189** 

PO peace operations

POE-SOM Panel of Experts on Somalia

POE-CAR Panel of Experts on the Central African Republic

POE-DPRK Panel of Experts on the Democratic People's Republic of Korea

POE-Libya Panel of Experts on Libya
POE-Mali Panel of Experts on Mali

POE-S. Sudan Panel of Experts on South Sudan

POE-Sudan Panel of Experts on the Sudan

POE-Yemen Panel of Experts on Yemen

R Revisers

RCS resident coordinator system

RCNYO Regional Commissions New York Office

REC regional economic commissions

RSCE Regional Service Centre in Entebbe, Uganda

SS Security Service

SCR 2231 Implementation of Security Council resolution 2231 (2015)

T Translators
TA Temporary

TC Trades and Crafts category

UN75 Office of the Special Adviser to the Secretary-General on the Preparations for

the Commemoration of the United Nations 75th Anniversary

UNAKRT United Nations Assistance to the Khmer Rouge Trials

UNAMA United Nations Assistance Mission in Afghanistan

UNAMI United Nations Assistance Mission for Iraq

UNAMID African Union-United Nations Hybrid Operation in Darfur

UNCC United Nations Compensation Commission

UNCTAD United Nations Conference on Trade and Development

UNDOF United Nations Disengagement Observer Force

UNDP United Nations Development Programme

UNDRR United Nations Office for Disaster Risk Reduction

UNEP United Nations Environment Programme

UNFICYP United Nations Peacekeeping Force in Cyprus

UNFPA United Nations Population Fund

UN-Habitat United Nations Human Settlements Programme

UNHCR Office of the United Nations High Commissioner for Refugees

UNICEF United Nations Children's Fund

UNIFIL United Nations Interim Force in Lebanon

UNIOGBIS United Nations Integrated Peacebuilding Office in Guinea-Bissau

UNISFA United Nations Interim Security Force for Abyei

UNITAD United Nations Investigative Team to Promote Accountability for Crimes

Committed by Da'esh/Islamic State in Iraq and the Levant

UNITAMS United Nations Integrated Transition Assistance Mission in Sudan

UNITAR United Nations Institute for Training and Research

UNJSPF United Nations Joint Staff Pension Fund

UNLB United Nations Logistics Base at Brindisi, Italy

UNMHA United Nations Mission to Support the Hudaydah Agreement

UNMIK United Nations Interim Administration Mission in Kosovo

UNMISS United Nations Mission in South Sudan

UNMOGIP United Nations Military Observer Group in India and Pakistan

UNOAU United Nations Office to the African Union

UNOCA United Nations Regional Office for Central Africa

UNODC United Nations Office on Drugs and Crime

UNOG United Nations Office at Geneva

UNOMS Office of the United Nations Ombudsman and Mediation Services

UNON United Nations Office at Nairobi

UNOP United Nations Office for Partnerships

UNOPS United Nations Office for Project Services

UNOV United Nations Office at Vienna

UNOWAS United Nations Office for West Africa and the Sahel

UNRCCA United Nations Regional Centre for Preventive Diplomacy for Central Asia

UNRGID United Nations Representative to the Geneva International Discussions

UNROD United Nations Register of Damage Caused by the Construction of the Wall in

the Occupied Palestinian Territory

UNRWA United Nations Relief and Works Agency for Palestine Refugees in the Near East

UNSCO Office of the United Nations Special Coordinator for the Middle East Peace

**Process** 

UNSCOL Office of the United Nations Special Coordinator for Lebanon

22-25063 11/189

UNSMIL United Nations Support Mission in Libya

UNSOM United Nations Assistance Mission in Somalia

UNSOS United Nations Support Office in Somalia

UN-TBLDC Technology Bank for the Least Developed Countries

UNTSO United Nations Truce Supervision Organization

UNU United Nations University

UNVMC United Nations Verification Mission in Colombia

UN-Women United Nations Entity for Gender Equality and the Empowerment of Women

USG Under-Secretary-General

### I. Introduction

- 1. The present annual report of the Secretary-General on the composition of the Secretariat is submitted pursuant to General Assembly resolutions concerning human resources management, the most recent of which is resolution 72/254, and contains data as at 31 December 2021. An overview and analysis of trends is provided for demographic variables, such as age, gender and nationality, as well as structural elements of the workforce, such as entity, location, category and appointment type. It also contains data on expected retirements up to 2031 as part of the 10-year forecast, with additional data through 2041 as part of a longer-range outlook. The report also includes staff appointments and separations, as well as the disaggregated analysis of staff subject to the system of desirable ranges.
- 2. To offer deeper insight into how and why the United Nations Secretariat staff population is evolving, and the factors affecting key workforce demographics, the Secretary-General provides additional analyses across all areas. Workforce data and trends are disaggregated by demographic variables to identify patterns and drivers of changes to the staff population. This quantitative information is accompanied by qualitative information provided by entities and embedded into various sections of the report to identify underlying factors. In addition, enhanced visuals continue to be introduced to the report to increase the accessibility of the data, to better capture complex data relationships and to guide the reader through a visual discovery of patterns and trends. The seven-entity grouping approach, which was introduced in the previous report to offer further disaggregation of the workforce data, continues to be used.
- 3. The present report is complemented by the HR Insight reporting tool, which provided Member States with regular online access to core information throughout the reporting period, including data on the representation status of Member States and the list of all staff, which was updated on a monthly basis. To address the needs of Member States for more timely access and more analytical workforce data, the Secretariat continued its efforts to increase digital access to data and launched a new United Nations Secretariat workforce portal during 2022. Leveraging the features of a modern business intelligence platform, the new portal provides insights on workforce data on a daily basis, allows for specialized analytics and empowers users to see the most relevant workforce data on just one screen and to produce customized reports. Once fully deployed, the new portal will replace HR Insight and eventually offer the opportunity to transition from annual and paper-based reporting to provide continuous digital access to data on the composition of the Secretariat.

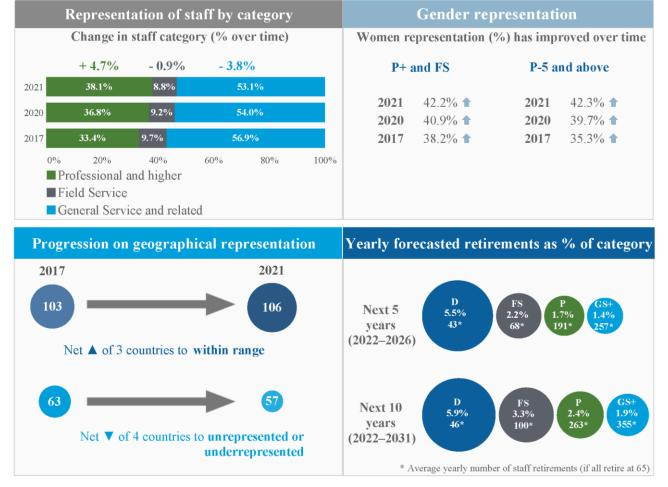
#### Overview

- 4. The present report covers the one-year period from 1 January to 31 December 2021. For those parts of the report showing trends, the data is as at 31 December of a given year.
- 5. For the current reporting year (2021), and over the period from 2017 to 2021, the following key figures are presented in the infographic below.

22-25063 **13/189** 

#### Informational summary of the all-staff population of the Secretariat as at 31 December 2021

#### ALL-STAFF POPULATION OF THE SECRETARIAT UNITED NATIONS SYSTEM Secretariat staff work across 113 entities, As at 2021, 35,762 78,649 including staff in staff of the Secretariat are located in 465 duty stations **United Nations-related entities** and represent 189 nationalities This decrease reflects changes in Over 12% of the Secretariat staff The number of staff decreased entities such as: work in: over the past years: **UNAMID** - 1,216 staff **UNMISS DGACM** Since 2020: - 1,065 staff MONUSCO - 89 staff + 188 staff 2,122 staff 2,242 staff RCS Since 2017: - 2,343 staff 5.9% 6.3% **UNITAMS** + 128 staff



6. Table 1 provides an overview of the structure of the report by section. Table 2 gives an overview of trends by demographic variable from December 2017 to 2021. Table 3 shows the number of staff in the Secretariat and related entities in the United Nations system.

Table 1 Overview of staff demographics of the Secretariat as at 31 December 2021 and from 1 January to 31 December 2021

| Section | Topic                           | Population/demographic <sup>a</sup> variable | Overview   |
|---------|---------------------------------|--|--|
| II      | All staff of the<br>Secretariat | Population: 35,762 (-2.9 per cent)           | All categories of staff holding permanent, continuing, fixed-term or temporary appointments  |
|         | As at                           |  | Member States represented: 189 (para. 13)  |
|         | 31 December 2021 <sup>b</sup>   | Entity                                       | Number of staff (annex 1.D)  |
|         |                                 |  | Departments/offices, regional commissions and tribunals: <sup>c</sup> 21,412 (+1.2 per cent)   |
|         |                                 |  | Peacekeeping operations and special political missions and other political presences: 14,350 (-8.4 per cent)   |
|         |                                 |  | Largest change in number of staff by entity: UNAMID (decrease of 1,216)  |
|         |                                 | Category                                     | Number of staff (table 10)   |
|         |                                 |  | Professional and higher: 13,641 (+0.6 per cent)  |
|         |                                 |  | Field Service: 3,139 (-7.5 per cent)   |
|         |                                 |  | General Service and related: 18,982 (-4.5 per cent)  |
|         |                                 |  | Largest by grade: G-5: 4,671 (-4.6 per cent)   |
|         |                                 | Appointment type                             | Number of staff (table 12)   |
|         |                                 |  | Permanent or continuing: 9,979 (-5.0 per cent)   |
|         |                                 |  | Fixed-term: 23,306 (-1.6 per cent)   |
|         |                                 |  | Temporary: 2,477 (-6.3 per cent)   |
|         |                                 |  | Largest by grade: fixed-term G-5: 3,720 (3.5 per cent)   |
|         |                                 | Gender                                       | Percentage of staff members who are women  |
|         |                                 |  | Overall: 40.3 per cent (+1.7 percentage points) (table 14)   |
|         |                                 |  | Departments/offices, regional commissions and tribunals: 50.0 per cent (+0.7 percentage points) (figure VI)  |
|         |                                 |  | Peacekeeping operations and special political missions and other political presences: 25.7 per cent (+1.4 percentage points) (figure VI)   |
|         |                                 |  | Category with the highest percentage: Professional and higher: 46.9 per cent (+1.5 percentage points) (table 14)   |
|         |                                 |  | Department/office, regional commission or tribunal with the highest percentage: HSU: 85.7 per cent (figure VII)  |
|         |                                 |  | Peacekeeping operations and special political missions and other political presences with the highest percentage: POE-DPRK, OMBUD, OSESG-SC1559, GOE-DRC, POE-Libya, POE-Mali (100 per cent) (figure VIII) |

22-25063 **15/189** 

| Section | Topic                        | Population/demographic <sup>a</sup> variable | Overview   |
|---------|------------------------------|--|--|
|         |                              |  | Entity grouping with the highest percentage: resident coordinator system: 54.8 per cent (+2.4 percentage points) (figure IX)             |
|         |                              | Age  | Average age: 47.0 years (+0.2 years) (figure X)  |
|         |                              |  | Largest age group: 45–49 years, comprising 7,057 staff members (-0.6 per cent) (figure XI)   |
|         |                              |  | Average length of service in the Secretariat: 9.9 years (table 15)   |
|         |                              |  | Highest average age by appointment type: permanent or continuing: 51.7 years (table 16), compared with 51.2 years in the previous report |
|         |                              |  | Number of staff retirements (table 17)   |
|         |                              |  | Forecast for 2022–2026: 558 average yearly retirements (+3.0 per cent) (table 17)  |
| III     | Staff movements 1 January to | Population: 33,872 (-1.2 per cent)           | All staff excluding 1,890 staff members <sup><math>d</math></sup> not administered in Umoja for the full reporting period                |
|         | 31 December 2021             | As at 31 December 2021                       |  |
|         |                              |  | Number of staff (table 19)   |
|         |                              |  | Appointments: 4,305 (+27.7 per cent)   |
|         |                              |  | Separations: 5,357 (+51.4 per cent)  |
|         |                              | Entity                                       | Number of staff appointments (table 22)  |
|         |                              |  | Largest number for departments/offices, regional commissions and tribunals: DGACM (654)  |
|         |                              |  | Largest number for peacekeeping operations and special political missions and other political presences: MINUSMA (154)                   |
|         |                              | Category                                     | Number of staff appointments (table 23)  |
|         |                              |  | Largest number by category: Professional and higher (2,736)  |
|         |                              |  | Largest number by grade: P-3 (961)   |
|         |                              | Gender                                       | Appointments: 54.4 per cent women (+2.5 percentage points) (table 23)  |
|         |                              |  | Separations: 41.2 per cent women (-9.3 percentage points) (table 23)   |
|         |                              | Age  | Appointments (figure XV)   |
|         |                              |  | Largest number by age group: 35–39 years: 813 (+41.6 per cent)   |

| Section | Topic                          | Population/demographic <sup>a</sup> variable | Overview   |  |  |  |  |  |  |  |
|---------|--------------------------------|--|--|--|--|--|--|--|--|--|
| IV      | Staff subject to the system of | Population (3,116)<br>(-0.4 per cent)        | Staff members with geographical status   |  |  |  |  |  |  |  |
|         | desirable ranges               |  | Member State representation (table 25)   |  |  |  |  |  |  |  |
|         | As at 31 December              |  | Unrepresented: 21  |  |  |  |  |  |  |  |
|         | 2021 <sup>b</sup>              |  | Underrepresented: 36   |  |  |  |  |  |  |  |
|         |                                |  | Within range: 106  |  |  |  |  |  |  |  |
|         |                                |  | Overrepresented: 30  |  |  |  |  |  |  |  |
|         |                                | Entity                                       | Largest number of staff with geographical status by entity: OHCHR, DESA and DGC (table 28)   |  |  |  |  |  |  |  |
|         |                                | Category                                     | Largest percentage of staff with geographical status by grade: P-3 (table 29)                |  |  |  |  |  |  |  |
|         |                                | Appointments                                 | 139 new appointments (90.4 per cent) (table 31)  |  |  |  |  |  |  |  |
|         |                                | Gender                                       | Percentage of staff members who are women: 48.8 per cent (+0.6 percentage points) (table 34) |  |  |  |  |  |  |  |
|         |                                | Age  | Forecast of retirements for 2022–2026: an average of 67 retirements yearly (table 35)        |  |  |  |  |  |  |  |

<sup>&</sup>lt;sup>a</sup> Population figures represent the total data set on which the information in the respective section is based.

Table 2

Overview of staff demographic trends in the Secretariat as at 31 December for 2017 to 2021

| Section | Population/demographic variable  | 2017 <sup>a</sup> | 2018 <sup>b</sup> | 2019 <sup>c</sup> | $2020^{d}$ | 2021   | Comments  |
|---------|--|-------------------|-------------------|-------------------|------------|--------|---|
| I       | Introduction   |                   |                   |                   |            |        |   |
|         | Staff of the Secretariat and related entities in the United Nations system (table 3) | 75 903            | 76 590            | 77 620            | 79 605     | 78 649 | Over the past five periods, the number of staff in this category has increased by 3.6 per cent. Although there has been an increase in the overall population over the past five years, there was a noted decrease from 2020 to 2021. UNHCR increased its staff population by 6.0 per cent from 2020 to 2021, which was offset by the closing of UNAMID and caused the overall reduction during the one-year period.  |
| II      | All staff of the Secretariat   |                   |                   |                   |            |        |   |
|         | Population (table 8 and annex, table 1.D)  | 38 105            | 37 505            | 36 574            | 36 827     | 35 762 | Over the past five periods, the number of staff of the Secretariat has decreased by 6.1 per cent. The decrease over the one-year period from December 2020 to December 2021 was largely driven by the closure of UNAMID, but the overall decrease over the five-year period from 2017 to 2021 was driven by the reduction of staff in peacekeeping operations and special political missions and other political presences. The slight increase in 2020 was the result of an increase in staff for RCS. |

22-25063 **17/189** 

<sup>&</sup>lt;sup>b</sup> Percentage change from the prior report (A/76/570 and A/76/570/Corr.1) is provided wherever it is applicable.

<sup>&</sup>lt;sup>c</sup> See annex, table 1.B, for a list of departments/offices, regional commissions and tribunals and of peacekeeping operations and special political missions and other political presences.

d Staff who are not administered in Umoja for the full reporting period, including UNDP-administered Secretariat staff.

| ion | Population/demographic variable | 2017 <sup>a</sup> | $2018^{b}$ | 2019 <sup>c</sup> | $2020^{d}$ | 2021   | Comments  |
|-----|---------------------------------|-------------------|------------|-------------------|------------|--------|---|
|     | Category (tables 9 and 10)      |                   |            |                   |            |        |   |
|     | Professional and higher         | 12 719            | 13 069     | 13 412            | 13 554     | 13 641 | Over the five-year period, the ratio of staff in the Professional and higher categories to total staff increased by 7.2 per cent, mainly owing to the reduction of staff in the General Service and relate categories and the Field Service category with the closure of peacekeeping operations. During the or year period from 2020 to 2021 the ratio remained relatively stable.   |
|     | Field Service                   | 3 695             | 3 577      | 3 461             | 3 395      | 3 139  | The ratio of Field Service staff to total staff decreased over the five-year period. A decrease of 15.0 per cent was noted, primarily owing to a reduction in staff in peacekeeping operations and special political missions and other political presences over the years, as reflected in the total staff population over the five-year period. During the one-year period from 2020 to 2021, the decrea of 7.5 per cent was driven by the closure of UNAMID, MONUSCO and other entities in peacekeeping operations and special political missions and other political presences. |
|     | General Service and related     | 21 691            | 20 859     | 19 701            | 19 878     | 18 982 | Over the five-year period, the ratio of staff in the General Service and related categories to total state decreased by 12.5 per cent. This was mainly due to the closure of peacekeeping operations. Over the one-year period from 2020 to 2021, the ratio of state decreased by 4.5 per cent, driven by the closure of UNAMID and MONUSCO.  |
|     | Appointment type (table 12)     |                   |            |                   |            |        | Over the five-year period, the ratio of staff on  |
|     | Permanent or continuing         | 9 733             | 10 905     | 10 659            | 10 501     | 9 979  | permanent or continuing appointments to total sta   |
|     | Fixed-term                      | 25 502            | 23 586     | 22 789            | 23 682     | 23 306 | increased by 2.4 percentage points, from 25.5 per cent in 2017 to 27.9 per cent in 2021, mainly owi   |
|     | Temporary                       | 2 870             | 3 014      | 3 126             | 2 644      | 2 477  | to the conversion of some fixed-term appointment to continuing appointments. Over the one-year period from 2020 to 2021, there was a decrease o 5.0 per cent, which included retirements. Fixed-to appointments decreased overall, which may be dut to the impact of the temporary suspension of hiring for regular budget vacant posts. Temporary appointments saw an overall decrease of 13.7 per cent, which was driven by reduced demand for temporary staff during the COVID-19 pandemic.  |
|     | Gender (table 14)               |                   |            |                   |            |        | . , , , , , , , , , , , , , , , , , , ,   |
|     | Staff: women                    | 13 675            | 13 806     | 14 042            | 14 233     | 14 400 | The ratio of staff who are women to total staff, in   |
|     | Staff: men                      | 24 430            | 23 699     | 22 532            | 22 594     | 21 362 | appointment types, categories and grades, increas   |
|     | Percentage of staff:<br>women   | 35.9              | 36.8       | 38.4              | 38.6       | 40.3   | by 4.4 per cent over the five-year period, as the recommendations outlined in the Secretary-General's system-wide strategy on gender parity took effect. Over the one-year period from 2020 t 2021, appointments of women increased by 1.7 pecent. This increase may be attributed to the temporary special measures on gender parity (ST/AI/2020/5), the lifting of the suspension of hiring during the one-year period and the outflow men from UNAMID and MONUSCO.   |

| Section | Population/demographic variable  | 2017 <sup>a</sup> | $2018^{b}$ | 2019 <sup>c</sup> | $2020^{d}$ | 2021  | Comments   |
|---------|----------------------------------|-------------------|------------|-------------------|------------|-------|--|
|         | Age (table 15)                   |                   |            |                   |            |       |  |
|         | Average age (years)              | 45.1              | 45.7       | 46.2              | 46.8       | 47.0  | Although the average age of Secretariat staff increased over the five-year period, the rate of ageing decelerated for the first time between December 2020 and December 2021. Whereas the population aged at a rate of approximately 0.6 years from December 2017 to December 2020, the rate dropped to 0.2 years between December 2020 and December 2021.   |
| IV      | Staff subject to the system of o | lesirable         | ranges     |                   |            |       |  |
|         | Population (table 28)            | 3 074             | 3 107      | 3 158             | 3 129      | 3 116 | Over the five-year period, the number of Secretariat staff with geographical status increased by 1.4 per cent, which may be attributable to the increase in the number of regular budget posts subject to the system of desirable ranges. However, there was a slight decrease of 0.4 per cent between December 2020 and December 2021 which may have been influenced by the temporary suspension of hiring for vacant regular budget posts. |
|         | Member State representation (    | table 25)         |            |                   |            |       |  |
|         | Unrepresented                    | 19                | 21         | 22                | 20         | 21    | Over the five-year period, the number of Member  |
|         | Underrepresented                 | 44                | 40         | 34                | 37         | 36    | States within range increased from 103 to 106 and  |
|         | Within range                     | 103               | 105        | 108               | 109        | 106   | underrepresented Member States decreased from 44 to 36, which may be attributable to efforts to  |
|         | Overrepresented                  | 27                | 27         | 29                | 27         | 30    | increase equitable geographical representation. From 2020 to 2021, however, the number of Member States within range decreased from 109 to 106 and underrepresented Member States decreased from 37 to 36, which may be due to the temporary suspension of hiring for vacant regular budget posts.   |

<sup>&</sup>lt;sup>a</sup> See A/73/79.

- 7. The staff population of the Secretariat saw an overall decrease during the one-year reporting period from 2020 to 2021, as well as during the five-year reporting period from 2017 to 2021. A decrease of 1,065 staff (2.9 per cent) was reported from 2020 to 2021, driven by the completion of the mandate of UNAMID and the transition plan strategy of MONUSCO. During the five-year reporting period, a 6.1 per cent decrease occurred in the overall staff population, attributed to the changing operational contexts and lifespans of mandates within the Secretariat.
- 8. The changes in the number of staff have affected its composition. The percentage of staff from African States decreased by 1.8 percentage points in 2021 compared with 2020, driven largely by the decrease of staff at UNAMID and MONUSCO. From 2020 to 2021, the reduction of staff who are nationals of African States was driven by the separation of staff from UNAMID (of 1,116 staff who separated, 993 were from African States) and MONUSCO (of 221 staff who separated, 166 were from African States), consisting predominantly of locally recruited staff in the General Service and related categories. The representation of women in the Secretariat increased from 38.2 per cent in 2017 to 40.3 per cent in 2021. The increase was a result of the temporary special measures on gender parity, the lifting of the temporary suspension of hiring and the outflow of men in relation to the changes at UNAMID and MONUSCO. The completion of the mandate and

22-25063 **19/189** 

<sup>&</sup>lt;sup>b</sup> See A/74/82.

<sup>&</sup>lt;sup>c</sup> See A/75/591.

<sup>&</sup>lt;sup>d</sup> See A/76/570 and A/76/570/Corr.1.

liquidation of UNAMID resulted in an outflow of staff members from the entity during the reporting period consisting of 926 men and 190 women. Other factors, such as the increased ratio of appointments of women and more retirements of men during the reporting period also had an impact on the overall change in the composition of the workforce. It was also observed that the staff population had previously been ageing at a rate of 0.6 years between 2017 and 2020, but the rate decreased to less than 0.2 years during 2021.

- 9. The population of staff who are subject to the system of desirable ranges increased over the five-year period, but marginally decreased over the period from 2020 to 2021. Over the five-year period, from 2017 to 2021, the staff population increased by 1.4 per cent. However, the Secretariat saw a marginal decrease of 0.4 per cent during the period from 2020 to 2021, which may have been a lingering consequence of the temporary suspension of hiring for all regular budget posts, which are predominantly positions covered under the system of desirable ranges.
- 10. Notable changes also occurred for staff according to category and grade during the period 2020-2021. The most significant decreases were observed in the Field Service and General Service and related categories, and were 7.5 per cent and 4.5 per cent, respectively. The decreases were predominantly driven by the completion of the mandate of UNAMID, which lost 221 Field Service staff and 835 General Service and related staff. Other contributing entities were DGACM, which lost 93 General Service and related staff, and MONUSCO, as a result of the Mission's transition plan. From 2017 to 2021, there was a decrease of 15 per cent in the Field Service category and 12.5 per cent in the General Service and related categories. The overall reasons for the decreases were driven by the drawdown of operations, which have large numbers of staff in the Field Service as well as in the General Service and related categories. Retirements of staff in these two categories also contributed to the reduction in numbers. The staff population in the Professional and higher categories increased by 7.2 per cent over the five-year period, mainly through the absorption of the resident coordinator system and increases in OHCHR, but has remained almost flat since 2019. Other entities who experienced growth in their staff population during the period include OCT, IIIM-Syria, IM-Myanmar, UN-TBLDC and UNITAMS.
- 11. Changes to the inflow and outflow of staff within the Secretariat were noted during the period 2020–2021. External movements into the Secretariat, which include both initial appointments and reappointments, increased by 27.7 per cent. The increase in appointments was attributable to more hiring following the lifting of the temporary suspension of hiring for all regular budget vacant posts during 2020, as well as the use of effective measures to address the impact of the COVID-19 pandemic. Of the 4,305¹ staff with external movements into the Secretariat, 20.3 per cent were nationals of unrepresented or underrepresented Member States,² and more than half (54.4 per cent) of them were women. Outflow of staff (those separating from the Secretariat), also increased by 51.4 per cent during the one-year period, with UNAMID contributing significantly to that population. The number of separations may experience a sizable increase in the future depending on mandate changes and the increasing number of retirements.
- 12. As shown in table 3, the share of staff in the Secretariat to staff in related entities of the United Nations system decreased by 0.5 percentage points from 2020 to 2021. This is due to the reduced number of staff in the Secretariat, while most related entities observed a small increase.

<sup>1</sup> Including staff members from the State of Palestine and those who are stateless, who account for 0.4 per cent of the external movements.

<sup>&</sup>lt;sup>2</sup> Geographical representation status of Member States as at 30 June 2021.

Table 3
Staff of the Secretariat and related entities of the United Nations system by appointment type and category as at 31 December 2021

|                            | Per   | manent or | continuin | g        |        | Fixea | -term  |          |       | Тетро | rary  |          |     | Indefin | ite |          |        |                            |
|----------------------------|-------|-----------|-----------|----------|--------|-------|--------|----------|-------|-------|-------|----------|-----|---------|-----|----------|--------|----------------------------|
| Entity                     | P+    | FS        | GS+       | Subtotal | P+     | FS    | GS+    | Subtotal | P+    | FS    | GS+   | Subtotal | P+  | FS      | GS+ | Subtotal | Total  | Percentage<br>of all staff |
| Secretariat                | 5 085 | 1 609     | 3 285     | 9 979    | 6 797  | 1 454 | 15 055 | 23 306   | 1 759 | 76    | 642   | 2 477    | _   | _       | _   | _        | 35 762 | 45.5                       |
| Related entities           |       |           |           |          |        |       |        |          |       |       |       |          |     |         |     |          |        |                            |
| UNICEF                     | 1 497 | _         | 3 310     | 4 807    | 2 671  | _     | 6 698  | 9 369    | 518   | _     | 1 211 | 1 729    | _   | _       | _   | _        | 15 905 | 20.2                       |
| UNDP                       | 235   | _         | 611       | 846      | 2 223  | _     | 4 339  | 6 562    | 204   | _     | 158   | 362      | _   | _       | _   | _        | 7 770  | 9.9                        |
| UNHCR                      | _     | _         | _         | _        | 2 641  | 10    | 7 600  | 10 251   | 593   | _     | 1 406 | 1 999    | 813 | 8       | 795 | 1 616    | 13 866 | 17.6                       |
| UNFPA                      | 65    | _         | 188       | 253      | 681    | _     | 2 057  | 1 738    | 83    | _     | 56    | 139      | _   | _       | _   | _        | 3 130  | 2.7                        |
| UNOPS                      | 12    | _         | 9         | 21       | 456    | _     | 206    | 662      | 8     | _     | _     | 8        | _   | _       | _   | _        | 691    | 0.9                        |
| ITC                        | 67    | _         | 36        | 103      | 178    | _     | 75     | 253      | 51    | _     | 17    | 68       | _   | _       | _   | _        | 424    | 0.5                        |
| UNJSPF                     | 51    | _         | 47        | 98       | 102    | _     | 104    | 206      | 4     | _     | 31    | 35       | _   | _       | _   | _        | 339    | 0.4                        |
| $UNRWA^b$                  | _     | _         | _         | _        | 162    | _     | 9      | 171      | 15    | _     | _     | 15       | 1   | _       | _   | 1        | 187    | 0.2                        |
| UNITAR                     | _     | _         | _         | _        | 42     | _     | 9      | 51       | 20    | _     | _     | 20       | _   | _       | _   | _        | 71     | 0.1                        |
| ICSC                       | 14    | _         | 12        | 26       | 9      | _     | 8      | 17       | _     | _     | _     | _        | _   | _       | _   | _        | 43     | 0.0                        |
| UNU                        | _     | _         | _         | _        | 78     | _     | 60     | 138      | _     | _     | _     | _        | _   | _       | _   | _        | 138    | 0.2                        |
| ICJ                        | 27    | _         | 30        | 57       | 33     | _     | 24     | 57       | _     | _     | 3     | 3        | _   | _       | _   | _        | 117    | 0.1                        |
| UN-Women                   | 24    | _         | 30        | 54       | 482    | _     | 582    | 1 064    | 80    | _     | 8     | 88       | _   | _       | -   | _        | 1 206  | 1.5                        |
| Subtotal, related entities | 1 992 | _         | 4 273     | 6 265    | 9 758  | 10    | 21 771 | 30 539   | 1 576 | _     | 2 890 | 4 466    | 814 | 8       | 795 | 1 616    | 42 887 | 54.5                       |
| Total                      | 7 077 | 1 609     | 7 558     | 16 244   | 16 555 | 1 464 | 36 826 |          | 3 335 | 76    | 3 532 | 6 943    | 814 | 8       | 795 | 1 616    |        | 100.0                      |

<sup>&</sup>lt;sup>a</sup> Refers to the general principles of the United Nations Staff Regulations that apply to all staff of the United Nations, including the staff of the subsidiary programmes, funds and organs that have special status in matters of appointment, as granted by the General Assembly.

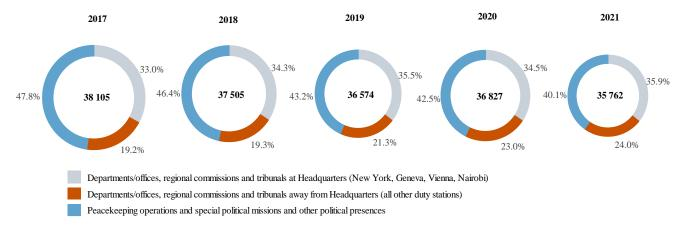
<sup>&</sup>lt;sup>b</sup> Excluding area personnel.

### II. All staff of the Secretariat

- 13. The total population of the staff of the Secretariat<sup>3</sup> as at 31 December 2021 was 35,762, comprising all categories of staff holding permanent or continuing, fixed-term and temporary contracts, recruited both internationally and locally. The "all staff" population includes staff members from 189 Member States (see annex, table 1.A). During the reporting period, the number of represented Member States decreased by 2, from 191 to 189, which was a result of the expiration of appointments of staff members from those Member States.
- 14. Figure I shows the five-year trend for all staff in total and by departments/ offices, regional commissions and tribunals, and peacekeeping operations and special political missions and other political presences (see para. 19 for an explanation of entities). A decrease of 1,065 staff (2.9 per cent) was observed from 2020 to 2021. The change was mainly driven by the completion of the mandate of UNAMID on 31 December 2020, as well as the transition plan of MONUSCO, both of which accounted for two thirds of the total reduction of staff compared with the previous period. The reduction of staff in both entities also affected the Field Service category, which saw a reduction in its staff as well as a decelerating increase in the average age of all staff and an increased representation of women in the Organization. For reference, table 8 details changes in the number of staff using the seven-entity grouping approach, from 31 December 2020 to 31 December 2021. The changes in all-staff population have been introduced and highlighted throughout the present section of the report.

Figure I All staff of the Secretariat from 2017 to 2021

(Population: 35,762 as at 31 December 2021)



### Distribution of all staff by geography

15. As at 31 December 2021, staff served at 465 duty stations, classified as follows: H (39), A (97), B (50), C (59), D (55), E (125). Table 4 provides an overview of all staff by hardship classification of duty station. The most pronounced changes in 2021

<sup>&</sup>lt;sup>3</sup> This population is referred to throughout the present report as "all staff" and includes seconded military and police officers.

<sup>&</sup>lt;sup>4</sup> Excluded are 255 staff on special leave without pay and 103 staff on secondment to other organizations.

<sup>&</sup>lt;sup>5</sup> International Civil Service Commission hardship classification, effective 1 July 2021. Available at https://icsc.un.org/Home/DataMobility.

compared with 2020 were observed at C, D and E duty stations. The changes were due to the reclassification of the hardship status of Beirut from D to C, which became effective as at 1 July 2021, as well as the completion of the mandate of UNAMID on 31 December 2020, where 91.1 per cent of staff worked at duty station locations within the entity classified as E.

Table 4
Secretariat staff for 2017 to 2021 by hardship classification of duty station

(Population: 35,762 as at 31 December 2021)

| 10 998<br>75 | 10 917<br>94                      | 9 287<br>100   | 9 205<br>101   | 8 084<br>98   |
|--------------|-----------------------------------|--|--|---|
| 10 998       | 10 917                            | 9 287  | 9 205  | 8 084   |
|              |                                   |  |  |   |
| 2 435        | 2 877                             | 3 478  | 4 054  | 3 446   |
| 3 653        | 2 502                             | 2 370  | 2 465  | 3 013   |
| 4 916        | 4 945                             | 5 283  | 4 965  | 4 741   |
| 3 355        | 3 354                             | 3 147  | 3 475  | 3 702   |
| 12 673       | 12 816                            | 12 909   | 12 562   | 12 678  |
| 2017         | 2018                              | 2019   | 2020   | 2021  |
|              | 12 673<br>3 355<br>4 916<br>3 653 | 12 673 12 816<br>3 355 3 354<br>4 916 4 945<br>3 653 2 502 | 12 673     12 816     12 909       3 355     3 354     3 147       4 916     4 945     5 283       3 653     2 502     2 370 | 12 673     12 816     12 909     12 562       3 355     3 354     3 147     3 475       4 916     4 945     5 283     4 965       3 653     2 502     2 370     2 465 |

<sup>&</sup>lt;sup>a</sup> Undefined duty stations are those without a defined classification of hardship, in accordance with the Internal Civil Service Commission hardship classification, effective 1 July 2021.

16. Table 5 shows the 25 duty stations with the largest number of Secretariat staff. The changes observed in the number of staff in Geneva were mainly driven by the increase of staff in OHCHR, which represented almost half of the total increase at the duty station. The changes of staff in Addis Ababa were mainly driven by the decrease of staff in ECA – mostly temporary language staff whose appointments expired during the period and may not have been needed during the COVID-19 pandemic. In Kabul, an overall decrease in local staff in the General Service and related categories, mostly at the entry level, as well as the reassignment of staff away from Kabul, was observed in UNAMA during the period. A decrease in staff in Entebbe, Uganda, was mainly a result of the change in the number of staff in MONUSCO and its transition plan, which was mandated in Security Council resolution 2556 (2020).

22-25063 **23/189** 

Table 5
All staff of the Secretariat by duty station as at 31 December 2021<sup>a</sup>

(Population: 35,762)

|                           | Hardship<br>classification <sup>c</sup> |                                  |                     |       |          |         |                      | Number   | of staff |           |          |       |  |          |             |                  |       |                                       |
|---------------------------|---|----------------------------------|---------------------|-------|----------|---------|----------------------|----------|----------|-----------|----------|-------|--|----------|-------------|------------------|-------|---------------------------------------|
|                           |   | Country                          | Departments/offices |       |          | Regiona | Regional commissions |          |          | Tribunals |          |       | Peacekeeping operations and<br>special political missions and<br>other political presences |          |             | . Number         |       | Change in<br>number of<br>staff since |
| Duty station <sup>b</sup> |   |                                  | Women               | Men   | Subtotal | Women   | Men                  | Subtotal | Women    | Men       | Subtotal | Women | Men  | Subtotal | of<br>women | Number<br>of men | Total | 31 December<br>2020                   |
| New York                  | Н                                       | United States of<br>America      | 3 460               | 2 915 | 6 375    | _       | 1                    | 1        | _        | _         | _        | 33    | 25   | 58       | 3 493       | 2 941            | 6 434 | (12)                                  |
| Geneva                    | Н                                       | Switzerland                      | 1 770               | 1 469 | 3 239    | 144     | 103                  | 247      | _        | _         | _        | 17    | 20   | 37       | 1 931       | 1 592            | 3 523 | 146                                   |
| Nairobi                   | В                                       | Kenya                            | 927                 | 768   | 1 695    | _       | _                    | _        | _        | _         | _        | 98    | 105  | 203      | 1 025       | 873              | 1 898 | (27)                                  |
| Juba                      | E                                       | South Sudan                      | 31                  | 68    | 99       | _       | _                    | _        | _        | _         | _        | 309   | 906  | 1 215    | 340         | 974              | 1 314 | (15)                                  |
| Vienna                    | Н                                       | Austria                          | 677                 | 593   | 1 270    | _       | _                    | _        | _        | 1         | 1        | _     | _  | _        | 677         | 594              | 1 271 | 18                                    |
| Bamako                    | D                                       | Mali                             | 20                  | 42    | 62       | _       | _                    | _        | _        | _         | _        | 284   | 632  | 916      | 304         | 674              | 978   | 9                                     |
| Bangui                    | D                                       | Central African<br>Republic      | 21                  | 70    | 91       | _       | _                    | _        | _        | _         | _        | 245   | 595  | 840      | 266         | 665              | 931   | (23)                                  |
| Addis Ababa               | В                                       | Ethiopia                         | 116                 | 209   | 325      | 234     | 285                  | 519      | _        | _         | _        | _     | 2  | 2        | 350         | 496              | 846   | (40)                                  |
| Naqurah                   | C                                       | Lebanon                          | 2                   | 7     | 9        | _       | _                    | _        | _        | _         | _        | 237   | 556  | 793      | 239         | 563              | 802   | (15)                                  |
| Kinshasa                  | С                                       | Democratic Republic of the Congo | 41                  | 67    | 108      | _       | _                    | _        | _        | _         | _        | 198   | 460  | 658      | 239         | 527              | 766   | (1)                                   |
| Bangkok                   | A                                       | Thailand                         | 139                 | 178   | 317      | 253     | 176                  | 429      | _        | _         | _        | 1     | 2  | 3        | 393         | 356              | 749   | 9                                     |
| Kabul                     | E                                       | Afghanistan                      | 19                  | 87    | 106      | _       | _                    | _        | _        | _         | _        | 99    | 534  | 633      | 118         | 621              | 739   | (43)                                  |
| Goma                      | D                                       | Democratic Republic of the Congo | 7                   | 29    | 36       | _       | _                    | _        | _        | _         | _        | 129   | 502  | 631      | 136         | 531              | 667   | 3                                     |
| Baghdad                   | E                                       | Iraq                             | 10                  | 32    | 42       | _       | _                    | _        | _        | _         | _        | 137   | 416  | 553      | 147         | 448              | 595   | 4                                     |
| Beirut                    | C                                       | Lebanon                          | 63                  | 112   | 175      | 147     | 128                  | 275      | _        | _         | _        | 29    | 71   | 100      | 239         | 311              | 550   | 20                                    |
| Entebbe                   | В                                       | Uganda                           | 9                   | 17    | 26       | _       | _                    | _        | _        | _         | _        | 225   | 266  | 491      | 234         | 283              | 517   | (42)                                  |
| Santiago                  | A                                       | Chile                            | 24                  | 51    | 75       | 248     | 181                  | 429      | _        | _         | _        | _     | _  | _        | 272         | 232              | 504   | 18                                    |
| Mogadishu                 | E                                       | Somalia                          | 15                  | 50    | 65       | _       | -                    | -        | _        | _         | -        | 110   | 290  | 400      | 125         | 340              | 465   | (7)                                   |
| Brindisi                  | Н                                       | Italy                            | 6                   | 4     | 10       | _       | _                    | -        | _        | -         | -        | 136   | 238  | 374      | 142         | 242              | 384   | (11)                                  |
| The Hague                 | Н                                       | Netherlands                      | 16                  | 8     | 24       | _       | _                    | -        | 134      | 135       | 269      | _     | -  | -        | 150         | 143              | 293   | (32)                                  |
| Pristina                  | В                                       | Serbia                           | 5                   | 4     | 9        | _       | _                    | -        | _        | -         | _        | 99    | 139  | 238      | 104         | 143              | 247   | 2                                     |
| Gao                       | E                                       | Mali                             | _                   | 9     | 9        | _       | _                    | -        | _        | -         | -        | 40    | 185  | 225      | 40          | 194              | 234   | 2                                     |
| Khartoum                  | C                                       | Sudan                            | 34                  | 60    | 94       | _       | 1                    | 1        | _        | _         | _        | 52    | 84   | 136      | 86          | 145              | 231   | 5                                     |

|                           |                             | _                                |       |           |          |        |          | Number   | of staff |           |          |            |  |           |             |        |        |  |
|---------------------------|-----------------------------|----------------------------------|-------|-----------|----------|--------|----------|----------|----------|-----------|----------|------------|--|-----------|-------------|--------|--------|--|
|                           | Hardship                    |                                  | Depar | tments/of | fices    | Region | al commi | ssions   |          | Tribunals |          | special po | ping opera<br>olitical mis<br>olitical pre | sions and | Number      | Number |        | Change in<br>number of<br>staff since<br>31 December |
| Duty station <sup>b</sup> | classification <sup>c</sup> | Country                          | Women | Men       | Subtotal | Women  | Men      | Subtotal | Women    | Men       | Subtotal | Women      | Men  | Subtotal  | of<br>women | of men | Total  | 2020   |
| Tripoli                   | Е                           | Libya                            | 9     | 12        | 21       | _      | _        | _        | _        | _         | _        | 39         | 161  | 200       | 48          | 173    | 221    | 18   |
| Bukavu                    | E                           | Democratic Republic of the Congo | 4     | 12        | 16       | _      | _        | _        | _        | _         | _        | 29         | 175  | 204       | 33          | 187    | 220    | 3  |
| Other                     | Н–Е                         | Other                            | 1 898 | 2 500     | 4 398    | 154    | 161      | 315      | 79       | 151       | 230      | 1 138      | 4 302                                      | 5 440     | 3 269       | 7 114  | 10 383 | (1 054)  |
| Total                     |                             |                                  | 9 323 | 9 373     | 18 696   | 1 180  | 1 036    | 2 216    | 213      | 287       | 500      | 3 684      | 10 666                                     | 14 350    | 14 400      | 21 362 | 35 762 | (1 065)  |

a At the 25 duty stations with the largest number of Secretariat staff.
 b Some United Nations Secretariat staff administered by UNDP are reported under their main administrative duty stations.
 c International Civil Service Commission hardship classification, effective 1 July 2021.

17. Tables 6 and 7 provide an overview of all staff based on regional grouping of Member States and geographical region. Table 1.A in the annex shows all staff by nationality. The percentage of staff from African States decreased 1.8 percentage points in 2021 compared with 2020, driven largely by the decrease of 1,116 staff from UNAMID, as the Mission completed its mandate on 31 December 2020, while at MONUSCO, as a result of its transition plan, 221 staff left. The decrease of staff in both entities represented 78.2 per cent of the overall decrease of staff from African States. From 2020 to 2021, the reduction of staff who are nationals of African States was driven by the separation of locally recruited staff in the General Service and related categories. At MONUSCO, 95.9 per cent of staff separated were in the General Service and related categories. The reductions affected 69 Member States.

Table 6
Secretariat staff for 2017 to 2021 by regional group of Member States

(Population: 35,762 as at 31 December 2021)

|  | 20     | 17         | 20     | 18         | 20     | 19         | 20     | 20         | 20     | 21         |
|--|--------|------------|--------|------------|--------|------------|--------|------------|--------|------------|
| Region <sup>a</sup>                    | Number | Percentage |
| African States                         | 15 288 | 40.1       | 14 727 | 39.3       | 13 674 | 37.4       | 13 947 | 37.9       | 12 927 | 36.1       |
| Asia-Pacific States                    | 7 819  | 20.5       | 7 654  | 20.4       | 7 791  | 21.3       | 7 829  | 21.3       | 7 814  | 21.9       |
| Eastern European<br>States             | 2 316  | 6.1        | 2 287  | 6.1        | 2 333  | 6.4        | 2 367  | 6.4        | 2 385  | 6.7        |
| Latin American and<br>Caribbean States | 2 553  | 6.7        | 2 620  | 7.0        | 2 511  | 6.9        | 2 601  | 7.1        | 2 662  | 7.4        |
| Western European and other States      | 9 964  | 26.1       | 10 044 | 26.8       | 10 091 | 27.6       | 9 905  | 26.9       | 9 793  | 27.4       |
| $\mathrm{Other}^b$                     | 165    | 0.4        | 173    | 0.5        | 174    | 0.5        | 178    | 0.5        | 181    | 0.5        |
| Total                                  | 38 105 | 100.0      | 37 505 | 100.0      | 36 574 | 100.0      | 36 827 | 100.0      | 35 762 | 100.0      |

<sup>&</sup>lt;sup>a</sup> For the members of each regional group, see www.un.org/dgacm/content/regional-groups.

Table 7
Secretariat staff for 2017 to 2021 by geographical region

(Population: 35,762 as at 31 December 2021)

|                     | 201    | !7         | 20     | 018        | 20     | 019        | 20     | 120        | 20     | 21         |
|---------------------|--------|------------|--------|------------|--------|------------|--------|------------|--------|------------|
| Region <sup>a</sup> | Number | Percentage |
| Africa              | 15 288 | 40.1       | 14 727 | 39.3       | 13 674 | 37.4       | 13 947 | 37.9       | 12 927 | 36.1       |
| Americas            | 5 716  | 15.0       | 5 804  | 15.5       | 5 663  | 15.5       | 5 726  | 15.5       | 5 718  | 16.0       |
| Asia                | 8 125  | 21.3       | 7 979  | 21.3       | 8 126  | 22.2       | 8 172  | 22.2       | 8 169  | 22.8       |
| Europe              | 8 465  | 22.2       | 8 497  | 22.7       | 8 597  | 23.5       | 8 463  | 23.0       | 8 449  | 23.6       |
| Oceania             | 492    | 1.3        | 480    | 1.3        | 499    | 1.4        | 504    | 1.4        | 482    | 1.3        |
| $\mathrm{Other}^b$  | 19     | -          | 18     | _          | 15     | _          | 15     | _          | 17     | _          |
| Total               | 38 105 | 100.0      | 37 505 | 100.0      | 36 574 | 100.0      | 36 827 | 100.0      | 35 762 | 100.0      |

<sup>&</sup>lt;sup>a</sup> For the definitions of geographical regions, see United Nations, Department of Economic and Social Affairs, Statistics Division, "Standard country or area codes for statistical use". Available at http://unstats.un.org/unsd/methodology/m49.

 $<sup>^{\</sup>it b}$  Includes staff from the State of Palestine and staff who are stateless.

<sup>&</sup>lt;sup>b</sup> Includes staff who are stateless.

### A. Entity

- 18. All staff of the Secretariat are employed in an entity. The entities in which staff work are contextualized and presented in seven entity groups (table 8) or four entity groups (see annex, table 1.D), depending on the most suitable disaggregation. The seven entity groups include corporate service entities (CS); field-focused entities (FF); Headquarters-based entities (HQ); offices away from Headquarters (OAH); peace operations (PO); regional economic commissions (REC); and the resident coordinator system (RCS). The exact association of entities to groupings can be found in table 8. The seven entity groups offer a further level of disaggregation of staff demographics based on the Organization's diverse operational contexts. Figure II provides the staff demographics from the perspective of seven entity groups as seen through a post-2019 reform lens.
- 19. The four entity groups include departments/offices, regional commissions, tribunals, and peacekeeping operations and special political missions and other political presences. Field offices for OCHA, UNODC and other departments/offices are included in their respective departments/offices. In the annex to the present report, table 1.B details the respective entities in the four groups and their staff, showing departments/offices by headquarters and other locations.
- 20. Table 8 displays the changes in the all-staff population of the Secretariat by entity and by gender from 31 December 2020 to 31 December 2021 using the sevenentity grouping approach. The notable reduction in the population of staff is a result of the completion of the mandate of UNAMID on 31 December 2020, the transition plan of MONUSCO and the 6.8 per cent reduction of staff at ECA. The main reasons for separations from ECA were the expirations of appointments (28.2 per cent) and the reduction in conference language staff on when-actually-employed contracts (26.2 per cent). Part of the inflow of staff into the Secretariat was the result of an increase of staff in RCS, which reflected efforts to build capacity following the establishment of the reinvigorated resident coordinator system on 1 January 2019 as mandated by General Assembly resolution 72/279, as well as staff transferred to DCO in the Secretariat who were previously managed by UNDP as part of the phased delinking and service transition from UNDP as a result of the reform. At IIIM-Syria, there was an increase of 14 staff members during the period 2020-2021. UNITAMS gained 128 staff members during the period as a result of the scale-up of UNITAMS, which continued to accelerate in 2021 with the deployment of staff in the Professional and higher categories and National Professional Officer categories in response to Security Council resolution 2579 (2021), which extended its mandate for a further 12 months.

22-25063 **27/189** 

Figure II
All staff of the Secretariat based on the seven-entity grouping approach as at 31 December for 2017 to 2021
(Population: 35,762 as at 31 December 2021)

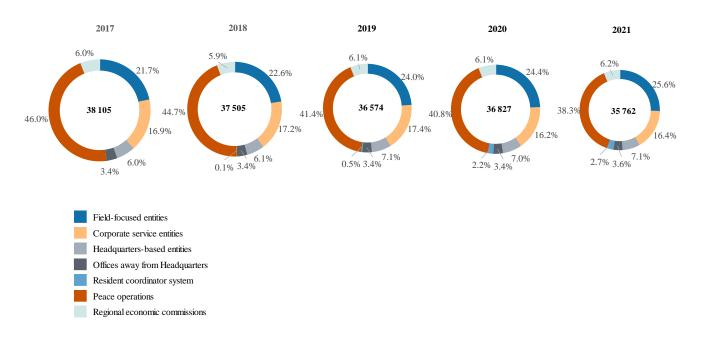


Table 8
Change in the all-staff population of the Secretariat by the seven-entity grouping approach from 31 December 2020 to 31 December 2021
(Population: 35,762 as at 31 December 2021)

|                                      |       |        | 20.          | 20    |           |              |       |        | 20.          | 21    |            |              |       |        | Cha          | nge   |            |              |
|--------------------------------------|-------|--------|--------------|-------|-----------|--------------|-------|--------|--------------|-------|------------|--------------|-------|--------|--------------|-------|------------|--------------|
|                                      |       | Number |              | P     | ercentage |              |       | Number |              | P     | Percentage | <u> </u>     |       | Number |              | i     | Percentage |              |
| Entity grouping                      | Women | Men    | All<br>staff | Women | Men       | All<br>staff | Women | Men    | All<br>staff | Women | Men        | All<br>staff | Women | Men    | All<br>staff | Women | Men        | All<br>staff |
| Corporate service entities           |       |        |              |       |           |              |       |        |              |       |            |              |       |        |              |       |            |              |
| $DMSPC^a$                            | 371   | 245    | 616          | 2.6   | 1.1       | 1.7          | 378   | 253    | 631          | 2.6   | 1.2        | 1.8          | 7     | 8      | 15           | 1.9   | 3.3        | 2.4          |
| OLA                                  | 101   | 73     | 174          | 0.7   | 0.3       | 0.5          | 115   | 69     | 184          | 0.8   | 0.3        | 0.5          | 14    | (4)    | 10           | 13.9  | (5.5)      | 5.7          |
| RSCE                                 | 185   | 160    | 345          | 1.3   | 0.7       | 0.9          | 190   | 161    | 351          | 1.3   | 0.8        | 1.0          | 5     | 1      | 6            | 2.7   | 0.6        | 1.7          |
| ETHICS                               | 6     | 5      | 11           | _     | _         | _            | 8     | 5      | 13           | 0.1   | _          | _            | 2     | _      | 2            | 33.3  | _          | 18.2         |
| OAJ                                  | 32    | 17     | 49           | 0.2   | 0.1       | 0.1          | 35    | 16     | 51           | 0.2   | 0.1        | 0.1          | 3     | (1)    | 2            | 9.4   | (5.9)      | 4.1          |
| OIOS                                 | 129   | 152    | 281          | 0.9   | 0.7       | 0.8          | 127   | 152    | 279          | 0.9   | 0.7        | 0.8          | (2)   | _      | (2)          | (1.6) | _          | (0.7)        |
| UNOMS                                | 19    | 9      | 28           | 0.1   | _         | 0.1          | 18    | 8      | 26           | 0.1   | _          | 0.1          | (1)   | (1)    | (2)          | (5.3) | (11.1)     | (7.1)        |
| $\mathrm{DOS}^a$                     | 443   | 419    | 862          | 3.1   | 1.9       | 2.3          | 436   | 420    | 856          | 3.0   | 2.0        | 2.4          | (7)   | 1      | (6)          | (1.6) | 0.2        | (0.7)        |
| OICT                                 | 75    | 166    | 241          | 0.5   | 0.7       | 0.7          | 68    | 159    | 227          | 0.5   | 0.7        | 0.6          | (7)   | (7)    | (14)         | (9.3) | (4.2)      | (5.8)        |
| UNLB                                 | 148   | 272    | 420          | 1.0   | 1.2       | 1.1          | 148   | 256    | 404          | 1.0   | 1.2        | 1.1          | _     | (16)   | (16)         | _     | (5.9)      | (3.8)        |
| DGC                                  | 433   | 317    | 750          | 3.0   | 1.4       | 2.0          | 420   | 306    | 726          | 2.9   | 1.4        | 2.0          | (13)  | (11)   | (24)         | (3.0) | (3.5)      | (3.2)        |
| DGACM                                | 1 194 | 984    | 2 178        | 8.4   | 4.4       | 5.9          | 1 180 | 942    | 2 122        | 8.2   | 4.4        | 5.9          | (14)  | (42)   | (56)         | (1.2) | (4.3)      | (2.6)        |
| Subtotal, corporate service entities | 3 136 | 2 819  | 5 955        | 22.0  | 12.5      | 16.2         | 3 123 | 2 747  | 5 870        | 21.7  | 12.9       | 16.4         | (13)  | (72)   | (85)         | (0.4) | (2.6)      | (1.4)        |
| Field-focused entities               |       |        |              |       |           |              |       |        |              |       |            |              |       |        |              |       |            |              |
| OHCHR                                | 846   | 683    | 1 529        | 5.9   | 3.0       | 4.2          | 933   | 719    | 1 652        | 6.5   | 3.4        | 4.6          | 87    | 36     | 123          | 10.3  | 5.3        | 8.0          |
| UNODC                                | 448   | 372    | 820          | 3.1   | 1.6       | 2.2          | 475   | 393    | 868          | 3.3   | 1.8        | 2.4          | 27    | 21     | 48           | 6.0   | 5.6        | 5.9          |
| UN-Habitat                           | 167   | 186    | 353          | 1.2   | 0.8       | 1.0          | 183   | 187    | 370          | 1.3   | 0.9        | 1.0          | 16    | 1      | 17           | 9.6   | 0.5        | 4.8          |
| IIIM-Syria                           | 33    | 20     | 53           | 0.2   | 0.1       | 0.1          | 40    | 27     | 67           | 0.3   | 0.1        | 0.2          | 7     | 7      | 14           | 21.2  | 35.0       | 26.4         |
| IM-Myanmar                           | 27    | 12     | 39           | 0.2   | 0.1       | 0.1          | 30    | 21     | 51           | 0.2   | 0.1        | 0.1          | 3     | 9      | 12           | 11.1  | 75.0       | 30.8         |
| $DPO^a$                              | 220   | 269    | 489          | 1.5   | 1.2       | 1.3          | 232   | 268    | 500          | 1.6   | 1.3        | 1.4          | 12    | (1)    | 11           | 5.5   | (0.4)      | 2.2          |
| UNEP                                 | 802   | 521    | 1 323        | 5.6   | 2.3       | 3.6          | 816   | 512    | 1 328        | 5.7   | 2.4        | 3.7          | 14    | (9)    | 5            | 1.7   | (1.7)      | 0.4          |
| OSRSG-SVC                            | 12    | 4      | 16           | 0.1   | _         | _            | 13    | 5      | 18           | 0.1   | _          | 0.1          | 1     | 1      | 2            | 8.3   | 25.0       | 12.5         |
| DPPA                                 | 235   | 150    | 385          | 1.7   | 0.7       | 1.0          | 231   | 155    | 386          | 1.6   | 0.7        | 1.1          | (4)   | 5      | 1            | (1.7) | 3.3        | 0.3          |
| OSRSG-CAAC                           | 12    | 2      | 14           | 0.1   | _         | _            | 12    | 3      | 15           | 0.1   | _          | _            | _     | 1      | 1            | _     | 50.0       | 7.1          |

|                                      |       |        | 20.          | 20    |           |              |       |        | 20           | 21    |           |              |       |        | Cha          | nge    |            |              |
|--------------------------------------|-------|--------|--------------|-------|-----------|--------------|-------|--------|--------------|-------|-----------|--------------|-------|--------|--------------|--------|------------|--------------|
|                                      |       | Number |              | P     | ercentage |              |       | Number |              | P     | ercentage |              |       | Number |              | I      | Percentage |              |
| Entity grouping                      | Women | Men    | All<br>staff | Women | Men       | All<br>staff | Women | Men    | All<br>staff | Women | Men       | All<br>staff | Women | Men    | All<br>staff | Women  | Men        | All<br>staff |
| OVRA                                 | 2     | 1      | 3            | _     | _         | _            | 3     | 1      | 4            | _     | _         | _            | 1     | _      | 1            | 50.0   | _          | 33.3         |
| OSC SEA                              | 3     | 1      | 4            | _     | _         | _            | 3     | 1      | 4            | _     | _         | -            | _     | _      | _            | -      | -          | -            |
| OSCS                                 | _     | _      | -            | _     | _         | _            | 2     | 2      | 4            | _     | _         | -            | _     | _      | _            | -      | -          | -            |
| OSRSG-VAC                            | 7     | 4      | 11           | _     | -         | -            | 7     | 3      | 10           | _     | _         | -            | _     | (1)    | (1)          | -      | (25.0)     | (9.1)        |
| UNAKRT                               | 20    | 43     | 63           | 0.1   | 0.2       | 0.2          | 15    | 36     | 51           | 0.1   | 0.2       | 0.1          | (5)   | (7)    | (12)         | (25.0) | (16.3)     | (19.0)       |
| OCHA                                 | 787   | 1 286  | 2 073        | 5.5   | 5.7       | 5.6          | 790   | 1 256  | 2 046        | 5.5   | 5.9       | 5.7          | 3     | (30)   | (27)         | 0.4    | (2.3)      | (1.3)        |
| DSS                                  | 407   | 1 413  | 1 820        | 2.9   | 6.3       | 4.9          | 408   | 1 368  | 1 776        | 2.8   | 6.4       | 5.0          | 1     | (45)   | (44)         | 0.2    | (3.2)      | (2.4)        |
| Subtotal, field-<br>focused entities | 4 028 | 4 967  | 8 995        | 28.3  | 22.0      | 24.4         | 4 193 | 4 957  | 9 150        | 29.1  | 23.2      | 25.6         | 165   | (10)   | 155          | 4.1    | (0.2)      | 1.7          |
| Headquarters-based entiti            | es    |        |              |       |           |              |       |        |              |       |           |              |       |        |              |        |            |              |
| OCT                                  | 67    | 56     | 123          | 0.5   | 0.2       | 0.3          | 86    | 69     | 155          | 0.6   | 0.3       | 0.4          | 19    | 13     | 32           | 28.4   | 23.2       | 26.0         |
| UNCTAD                               | 229   | 258    | 487          | 1.6   | 1.1       | 1.3          | 247   | 259    | 506          | 1.7   | 1.2       | 1.4          | 18    | 1      | 19           | 7.9    | 0.4        | 3.9          |
| UNDRR                                | 67    | 49     | 116          | 0.5   | 0.2       | 0.3          | 77    | 55     | 132          | 0.5   | 0.3       | 0.4          | 10    | 6      | 16           | 14.9   | 12.2       | 13.8         |
| EOSG                                 | 80    | 50     | 130          | 0.6   | 0.2       | 0.4          | 89    | 52     | 141          | 0.6   | 0.2       | 0.4          | 9     | 2      | 11           | 11.3   | 4.0        | 8.5          |
| UN-TBLDC                             | 2     | 2      | 4            | _     | _         | _            | 9     | 6      | 15           | 0.1   | _         | _            | 7     | 4      | 11           | 350.0  | 200.0      | 275.0        |
| OHRLLS                               | 14    | 12     | 26           | 0.1   | 0.1       | 0.1          | 15    | 15     | 30           | 0.1   | 0.1       | 0.1          | 1     | 3      | 4            | 7.1    | 25.0       | 15.4         |
| GCO                                  | 17    | 5      | 22           | 0.1   | _         | 0.1          | 20    | 5      | 25           | 0.1   | _         | 0.1          | 3     | _      | 3            | 17.6   | _          | 13.6         |
| HSU                                  | 4     | 1      | 5            | _     | _         | _            | 6     | 1      | 7            | _     | _         | -            | 2     | _      | 2            | 50.0   | -          | 40.0         |
| UNOP                                 | 8     | 7      | 15           | 0.1   | _         | _            | 10    | 7      | 17           | 0.1   | _         | _            | 2     | _      | 2            | 25.0   | _          | 13.3         |
| ACABQ-SEC                            | 9     | 2      | 11           | 0.1   | _         | _            | 9     | 3      | 12           | 0.1   | _         | -            | _     | 1      | 1            | -      | 50.0       | 9.1          |
| OSAA                                 | 14    | 13     | 27           | 0.1   | 0.1       | 0.1          | 14    | 14     | 28           | 0.1   | 0.1       | 0.1          | _     | 1      | 1            | -      | 7.7        | 3.7          |
| BOA-SEC                              | 5     | 2      | 7            | _     | -         | -            | 5     | 2      | 7            | _     | _         | -            | _     | _      | -            | -      | -          | -            |
| ODA                                  | 45    | 35     | 80           | 0.3   | 0.2       | 0.2          | 41    | 39     | 80           | 0.3   | 0.2       | 0.2          | (4)   | 4      | -            | (8.9)  | 11.4       | -            |
| OEERC                                | 1     | 7      | 8            | _     | -         | -            | _     | _      | -            | _     | _         | -            | _     | _      | -            | -      | -          | -            |
| OSET                                 | _     | -      | -            | _     | -         | -            | 2     | 2      | 4            | _     | -         | _            | -     | -      | _            | _      | -          | -            |
| UN75                                 | 8     | 3      | 11           | 0.1   | -         | -            | -     | -      | -            | _     | -         | _            | -     | -      | _            | _      | -          | -            |
| UNCC                                 | 2     | 1      | 3            | _     | -         | -            | 2     | 1      | 3            | _     | -         | _            | -     | -      | _            | _      | -          | -            |
| IAAC-SEC                             | 1     | 1      | 2            | _     | _         | _            | _     | 1      | 1            | _     | _         | _            | _     | _      | (1)          | _      | _          | (50.0)       |
| OOSA                                 | 13    | 15     | 28           | 0.1   | 0.1       | 0.1          | 12    | 14     | 26           | 0.1   | 0.1       | 0.1          | (1)   | (1)    | (2)          | (7.7)  | (6.7)      | (7.1)        |
| UNROD                                | 13    | 8      | 21           | 0.1   | _         | 0.1          | 11    | 8      | 19           | 0.1   | _         | 0.1          | (2)   | _      | (2)          | (15.4) | _          | (9.5)        |

31/189

|   |       |        | 202          | 20    |           |              |       |        | 20.          | 21    |           |              |       |        | Cha          | nge    |            |              |
|---|-------|--------|--------------|-------|-----------|--------------|-------|--------|--------------|-------|-----------|--------------|-------|--------|--------------|--------|------------|--------------|
|   |       | Number |              | P     | ercentage |              | -     | Number |              | P     | ercentage |              |       | Number |              | 1      | Percentage |              |
| Entity grouping                           | Women | Men    | All<br>staff | Women | Men       | All<br>staff | Women | Men    | All<br>staff | Women | Men       | All<br>staff | Women | Men    | All<br>staff | Women  | Men        | All<br>staff |
| DESA                                      | 508   | 356    | 864          | 3.6   | 1.6       | 2.3          | 491   | 350    | 841          | 3.4   | 1.6       | 2.4          | (17)  | (6)    | (23)         | (3.3)  | (1.7)      | (2.7)        |
| IRMCT                                     | 247   | 324    | 571          | 1.7   | 1.4       | 1.6          | 213   | 287    | 500          | 1.5   | 1.3       | 1.4          | (34)  | (37)   | (71)         | (13.8) | (11.4)     | (12.4)       |
| Subtotal, Headquarters-<br>based entities | 1 354 | 1 207  | 2 561        | 9.5   | 5.3       | 7.0          | 1 359 | 1 190  | 2 549        | 9.4   | 5.6       | 7.1          | 5     | (17)   | (12)         | 0.4    | (1.4)      | (0.5)        |
| Offices away from<br>Headquarters         |       |        |              |       |           |              |       |        |              |       |           |              |       |        |              |        |            |              |
| UNOG                                      | 260   | 272    | 532          | 1.8   | 1.2       | 1.4          | 262   | 278    | 540          | 1.8   | 1.3       | 1.5          | 2     | 6      | 8            | 0.8    | 2.2        | 1.5          |
| UNOV                                      | 139   | 240    | 379          | 1.0   | 1.1       | 1.0          | 145   | 241    | 386          | 1.0   | 1.1       | 1.1          | 6     | 1      | 7            | 4.3    | 0.4        | 1.8          |
| UNON                                      | 184   | 168    | 352          | 1.3   | 0.7       | 1.0          | 194   | 162    | 356          | 1.3   | 0.8       | 1.0          | 10    | (6)    | 4            | 5.4    | (3.6)      | 1.1          |
| Subtotal, offices away from Headquarters  | 583   | 680    | 1 263        | 4.1   | 3.0       | 3.4          | 601   | 681    | 1 282        | 4.2   | 3.2       | 3.6          | 18    | 1      | 19           | 3.1    | 0.1        | 1.5          |
| Peace operations                          |       |        |              |       |           |              |       |        |              |       |           |              |       |        |              |        |            |              |
| UNITAMS                                   | 8     | 10     | 18           | 0.1   | _         | _            | 60    | 86     | 146          | 0.4   | 0.4       | 0.4          | 52    | 76     | 128          | 650.0  | 760.0      | 711.1        |
| MINUSMA                                   | 374   | 1 210  | 1 584        | 2.6   | 5.4       | 4.3          | 396   | 1 234  | 1 630        | 2.8   | 5.8       | 4.6          | 22    | 24     | 46           | 5.9    | 2.0        | 2.9          |
| UNITAD                                    | 47    | 92     | 139          | 0.3   | 0.4       | 0.4          | 68    | 91     | 159          | 0.5   | 0.4       | 0.4          | 21    | (1)    | 20           | 44.7   | (1.1)      | 14.4         |
| UNMHA                                     | 18    | 57     | 75           | 0.1   | 0.3       | 0.2          | 20    | 70     | 90           | 0.1   | 0.3       | 0.3          | 2     | 13     | 15           | 11.1   | 22.8       | 20.0         |
| UNDOF                                     | 22    | 101    | 123          | 0.2   | 0.4       | 0.3          | 33    | 103    | 136          | 0.2   | 0.5       | 0.4          | 11    | 2      | 13           | 50.0   | 2.0        | 10.6         |
| UNSMIL                                    | 42    | 170    | 212          | 0.3   | 0.8       | 0.6          | 48    | 175    | 223          | 0.3   | 0.8       | 0.6          | 6     | 5      | 11           | 14.3   | 2.9        | 5.2          |
| UNSOM                                     | 69    | 180    | 249          | 0.5   | 0.8       | 0.7          | 74    | 183    | 257          | 0.5   | 0.9       | 0.7          | 5     | 3      | 8            | 7.2    | 1.7        | 3.2          |
| UNMIK                                     | 125   | 184    | 309          | 0.9   | 0.8       | 0.8          | 129   | 186    | 315          | 0.9   | 0.9       | 0.9          | 4     | 2      | 6            | 3.2    | 1.1        | 1.9          |
| UNFICYP                                   | 66    | 94     | 160          | 0.5   | 0.4       | 0.4          | 69    | 95     | 164          | 0.5   | 0.4       | 0.5          | 3     | 1      | 4            | 4.5    | 1.1        | 2.5          |
| UNVMC                                     | 111   | 140    | 251          | 0.8   | 0.6       | 0.7          | 115   | 140    | 255          | 0.8   | 0.7       | 0.7          | 4     | _      | 4            | 3.6    | _          | 1.6          |
| OSESG-MYR                                 | 3     | 2      | 5            | _     | -         | _            | 6     | 2      | 8            | _     | _         | _            | 3     | -      | 3            | 100.0  | -          | 60.0         |
| UNISFA                                    | 46    | 213    | 259          | 0.3   | 0.9       | 0.7          | 51    | 211    | 262          | 0.4   | 1.0       | 0.7          | 5     | (2)    | 3            | 10.9   | (0.9)      | 1.2          |
| UNSCO                                     | 15    | 47     | 62           | 0.1   | 0.2       | 0.2          | 19    | 45     | 64           | 0.1   | 0.2       | 0.2          | 4     | (2)    | 2            | 26.7   | (4.3)      | 3.2          |
| OSASG-POG                                 | 11    | 2      | 13           | 0.1   | -         | -            | 11    | 3      | 14           | 0.1   | _         | -            | _     | 1      | 1            | -      | 50.0       | 7.7          |
| POE-S. Sudan                              | -     | 1      | 1            | _     | -         | -            | 1     | 1      | 2            | _     | _         | -            | _     | -      | 1            | -      | -          | 100.0        |
| UNMOGIP                                   | 12    | 55     | 67           | 0.1   | 0.2       | 0.2          | 14    | 54     | 68           | 0.1   | 0.3       | 0.2          | 2     | (1)    | 1            | 16.7   | (1.8)      | 1.5          |
| UNOCA                                     | 15    | 22     | 37           | 0.1   | 0.1       | 0.1          | 17    | 21     | 38           | 0.1   | 0.1       | 0.1          | 2     | (1)    | 1            | 13.3   | (4.5)      | 2.7          |
| UNOWAS                                    | 25    | 31     | 56           | 0.2   | 0.1       | 0.2          | 27    | 30     | 57           | 0.2   | 0.1       | 0.2          | 2     | (1)    | 1            | 8.0    | (3.2)      | 1.8          |

|                 |       |        | 20.          | 20    |           |              |       |        | 20.          | 21    |           |              |       |        | Cha          | nge    |            |              |
|-----------------|-------|--------|--------------|-------|-----------|--------------|-------|--------|--------------|-------|-----------|--------------|-------|--------|--------------|--------|------------|--------------|
|                 |       | Number |              | P     | ercentage |              |       | Number |              | Pe    | ercentage |              |       | Number |              | i      | Percentage | ?            |
| Entity grouping | Women | Men    | All<br>staff | Women | Men       | All<br>staff | Women | Men    | All<br>staff | Women | Men       | All<br>staff | Women | Men    | All<br>staff | Women  | Men        | All<br>staff |
| ATSMT           | 4     | 12     | 16           | _     | 0.1       | _            | 3     | 14     | 17           | _     | 0.1       | _            | (1)   | 2      | 1            | (25.0) | 16.7       | 6.3          |
| CTED            | 33    | 18     | 51           | 0.2   | 0.1       | 0.1          | 31    | 20     | 51           | 0.2   | 0.1       | 0.1          | (2)   | 2      | _            | (6.1)  | 11.1       | _            |
| GOE-DRC         | 1     | _      | 1            | _     | _         | _            | 1     | _      | 1            | _     | _         | _            | _     | _      | _            | -      | _          | _            |
| MINUJUSTH       | -     | 3      | 3            | _     | -         | -            | _     | -      | -            | _     | -         | -            | _     | _      | -            | -      | _          | _            |
| OMBUD           | 2     | _      | 2            | _     | _         | _            | 2     | _      | 2            | _     | _         | _            | _     | _      | _            | -      | _          | _            |
| OPESG-WS        | -     | _      | _            | _     | _         | _            | _     | 1      | 1            | _     | _         | _            | _     | _      | _            | -      | _          | _            |
| OSESG           | 6     | 18     | 24           | _     | 0.1       | 0.1          | _     | _      | _            | _     | _         | _            | _     | _      | _            | -      | _          | _            |
| OSESG-SC1559    | 2     | _      | 2            | _     | _         | _            | 2     | _      | 2            | _     | _         | _            | _     | _      | _            | _      | _          | _            |
| POE-DPRK        | 5     | _      | 5            | _     | _         | _            | 5     | _      | 5            | _     | _         | _            | _     | _      | _            | -      | _          | _            |
| POE-Libya       | 1     | _      | 1            | _     | -         | -            | 1     | -      | 1            | _     | -         | -            | _     | _      | -            | -      | _          | _            |
| POE-Mali        | 1     | _      | 1            | _     | _         | _            | 1     | _      | 1            | _     | _         | _            | _     | _      | _            | -      | _          | _            |
| POE-SOM         | 3     | 3      | 6            | _     | _         | _            | 3     | 3      | 6            | _     | _         | _            | _     | _      | _            | -      | _          | _            |
| POE-Sudan       | -     | 1      | 1            | _     | -         | -            | _     | 1      | 1            | _     | -         | -            | _     | _      | -            | -      | _          | _            |
| UNIOGBIS        | 19    | 48     | 67           | 0.1   | 0.2       | 0.2          | _     | -      | _            | _     | -         | -            | _     | _      | -            | -      | _          | _            |
| UNRCCA          | 9     | 21     | 30           | 0.1   | 0.1       | 0.1          | 8     | 22     | 30           | 0.1   | 0.1       | 0.1          | (1)   | 1      | -            | (11.1) | 4.8        | _            |
| UNRGID          | 2     | 5      | 7            | _     | _         | -            | 2     | 5      | 7            | _     | _         | -            | _     | _      | -            | -      | _          | _            |
| CNMC            | 4     | 6      | 10           | _     | _         | -            | 4     | 5      | 9            | _     | _         | -            | _     | (1)    | (1)          | -      | (16.7)     | (10.0)       |
| OSASG-Cyprus    | 11    | 7      | 18           | 0.1   | _         | -            | 10    | 7      | 17           | 0.1   | _         | -            | (1)   | _      | (1)          | (9.1)  | _          | (5.6)        |
| OSEH            | 2     | _      | 2            | _     | -         | -            | _     | 1      | 1            | _     | _         | _            | _     | _      | (1)          | _      | _          | (50.0)       |
| POE-CAR         | 1     | 1      | 2            | _     | _         | -            | _     | 1      | 1            | _     | _         | -            | _     | _      | (1)          | -      | _          | (50.0)       |
| POE-Yemen       | 2     | 6      | 8            | _     | -         | -            | 2     | 5      | 7            | _     | _         | _            | _     | (1)    | (1)          | _      | (16.7)     | (12.5)       |
| OSE HoA         | 8     | 6      | 14           | 0.1   | _         | -            | 6     | 6      | 12           | _     | _         | _            | (2)   | _      | (2)          | (25.0) | _          | (14.3)       |
| OSESG-GL        | 11    | 11     | 22           | 0.1   | -         | 0.1          | 10    | 10     | 20           | 0.1   | _         | 0.1          | (1)   | (1)    | (2)          | (9.1)  | (9.1)      | (9.1)        |
| OSESG-Yemen     | 18    | 62     | 80           | 0.1   | 0.3       | 0.2          | 18    | 60     | 78           | 0.1   | 0.3       | 0.2          | _     | (2)    | (2)          | _      | (3.2)      | (2.5)        |
| SCR 2231        | 3     | 5      | 8            | _     | _         | -            | 3     | 3      | 6            | _     | _         | -            | _     | (2)    | (2)          | -      | (40.0)     | (25.0)       |
| UNSCOL          | 17    | 59     | 76           | 0.1   | 0.3       | 0.2          | 18    | 56     | 74           | 0.1   | 0.3       | 0.2          | 1     | (3)    | (2)          | 5.9    | (5.1)      | (2.6)        |
| OSESG-Syria     | 22    | 48     | 70           | 0.2   | 0.2       | 0.2          | 22    | 45     | 67           | 0.2   | 0.2       | 0.2          | _     | (3)    | (3)          | -      | (6.3)      | (4.3)        |
| UNTSO           | 54    | 160    | 214          | 0.4   | 0.7       | 0.6          | 53    | 158    | 211          | 0.4   | 0.7       | 0.6          | (1)   | (2)    | (3)          | (1.9)  | (1.3)      | (1.4)        |
| BINUH           | 40    | 53     | 93           | 0.3   | 0.2       | 0.3          | 38    | 51     | 89           | 0.3   | 0.2       | 0.2          | (2)   | (2)    | (4)          | (5.0)  | (3.8)      | (4.3)        |
| UNOAU           | 23    | 33     | 56           | 0.2   | 0.1       | 0.2          | 21    | 30     | 51           | 0.1   | 0.1       | 0.1          | (2)   | (3)    | (5)          | (8.7)  | (9.1)      | (8.9)        |
|                 |       |        |              |       |           |              |       |        |              |       |           |              |       |        |              |        |            |              |

|  |         |        | 20.          | 20    |            |              |        |        | 20.          | 21    |           |              |       |         | Cha          | nge    |            |              |
|--|---------|--------|--------------|-------|------------|--------------|--------|--------|--------------|-------|-----------|--------------|-------|---------|--------------|--------|------------|--------------|
|  |         | Number |              | F     | Percentage |              |        | Number |              | Р     | ercentage |              |       | Number  |              | i      | Percentage | ?            |
| Entity grouping                        | Women   | Men    | All<br>staff | Women | Men        | All<br>staff | Women  | Men    | All<br>staff | Women | Men       | All<br>staff | Women | Men     | All<br>staff | Women  | Men        | All<br>staff |
| UNMISS                                 | 437     | 1 816  | 2 253        | 3.1   | 8.0        | 6.1          | 448    | 1 794  | 2 242        | 3.1   | 8.4       | 6.3          | 11    | (22)    | (11)         | 2.5    | (1.2)      | (0.5)        |
| UNSOS                                  | 150     | 335    | 485          | 1.1   | 1.5        | 1.3          | 151    | 321    | 472          | 1.0   | 1.5       | 1.3          | 1     | (14)    | (13)         | 0.7    | (4.2)      | (2.7)        |
| UNAMI                                  | 153     | 572    | 725          | 1.1   | 2.5        | 2.0          | 147    | 562    | 709          | 1.0   | 2.6       | 2.0          | (6)   | (10)    | (16)         | (3.9)  | (1.7)      | (2.2)        |
| UNIFIL                                 | 244     | 567    | 811          | 1.7   | 2.5        | 2.2          | 244    | 550    | 794          | 1.7   | 2.6       | 2.2          | -     | (17)    | (17)         | _      | (3.0)      | (2.1)        |
| MINURSO                                | 48      | 186    | 234          | 0.3   | 0.8        | 0.6          | 50     | 164    | 214          | 0.3   | 0.8       | 0.6          | 2     | (22)    | (20)         | 4.2    | (11.8)     | (8.5)        |
| MINUSCA                                | 305     | 932    | 1 237        | 2.1   | 4.1        | 3.4          | 296    | 913    | 1 209        | 2.1   | 4.3       | 3.4          | (9)   | (19)    | (28)         | (3.0)  | (2.0)      | (2.3)        |
| UNAMA                                  | 165     | 890    | 1 055        | 1.2   | 3.9        | 2.9          | 151    | 856    | 1 007        | 1.0   | 4.0       | 2.8          | (14)  | (34)    | (48)         | (8.5)  | (3.8)      | (4.5)        |
| MONUSCO                                | 470     | 1 834  | 2 304        | 3.3   | 8.1        | 6.3          | 458    | 1 757  | 2 215        | 3.2   | 8.2       | 6.2          | (12)  | (77)    | (89)         | (2.6)  | (4.2)      | (3.9)        |
| UNAMID                                 | 253     | 1 155  | 1 408        | 1.8   | 5.1        | 3.8          | 37     | 155    | 192          | 0.3   | 0.7       | 0.5          | (216) | (1 000) | (1 216)      | (85.4) | (86.6)     | (86.4)       |
| Subtotal, peace operations             | 3 538   | 11 484 | 15 022       | 24.9  | 50.8       | 40.8         | 3 404  | 10 306 | 13 710       | 23.6  | 48.2      | 38.3         | (134) | (1 178) | (1 312)      | (3.8)  | (10.3)     | (8.7)        |
| Resident coordinator system            | ı       |        |              |       |            |              |        |        |              |       |           |              |       |         |              |        |            |              |
| RCS                                    | 415     | 377    | 792          | 2.9   | 1.7        | 2.2          | 537    | 443    | 980          | 3.7   | 2.1       | 2.7          | 122   | 66      | 188          | 29.4   | 17.5       | 23.7         |
| Subtotal, resident coordinator system  | 415     | 377    | 792          | 2.9   | 1.7        | 2.2          | 537    | 443    | 980          | 3.7   | 2.1       | 2.7          | 122   | 66      | 188          | 29.4   | 17.5       | 23.7         |
| Regional economic commissions          |         |        |              |       |            |              |        |        |              |       |           |              |       |         |              |        |            |              |
| ESCWA                                  | 148     | 114    | 262          | 1.0   | 0.5        | 0.7          | 147    | 130    | 277          | 1.0   | 0.6       | 0.8          | (1)   | 16      | 15           | (0.7)  | 14.0       | 5.7          |
| ECLAC                                  | 309     | 237    | 546          | 2.2   | 1.0        | 1.5          | 316    | 241    | 557          | 2.2   | 1.1       | 1.6          | 7     | 4       | 11           | 2.3    | 1.7        | 2.0          |
| ECE                                    | 134     | 102    | 236          | 0.9   | 0.5        | 0.6          | 143    | 103    | 246          | 1.0   | 0.5       | 0.7          | 9     | 1       | 10           | 6.7    | 1.0        | 4.2          |
| RCNYO                                  | 3       | 2      | 5            | _     | _          | -            | 3      | 2      | 5            | _     | _         | _            | -     | _       | _            | -      | _          | -            |
| ESCAP                                  | 294     | 221    | 515          | 2.1   | 1.0        | 1.4          | 291    | 216    | 507          | 2.0   | 1.0       | 1.4          | (3)   | (5)     | (8)          | (1.0)  | (2.3)      | (1.6)        |
| ECA                                    | 291     | 384    | 675          | 2.0   | 1.7        | 1.8          | 283    | 346    | 629          | 2.0   | 1.6       | 1.8          | (8)   | (38)    | (46)         | (2.7)  | (9.9)      | (6.8)        |
| Subtotal, regional economic commission | s 1 179 | 1 060  | 2 239        | 8.3   | 4.7        | 6.1          | 1 183  | 1 038  | 2 221        | 8.2   | 4.9       | 6.2          | 4     | (22)    | (18)         | 0.3    | (2.1)      | (0.8)        |
| Total                                  | 14 233  | 22 594 | 36 827       | 100.0 | 100.0      | 100.0        | 14 400 | 21 362 | 35 762       | 100.0 | 100.0     | 100.0        | 167   | (1 232) | (1 065)      | 1.2    | (5.5)      | (2.9)        |

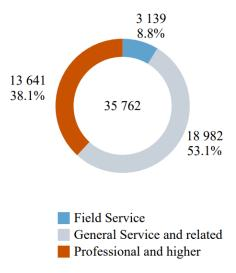
<sup>&</sup>lt;sup>a</sup> Seconded military and police officers are included in the DPO, DOS and DMSPC staff numbers.

### **B.** Category

21. Figure III shows the overall number and percentages of all staff categories. In the annex to the present report, table 1.A provides details by category and nationality, and table 1.B shows the same details by category and entity.

Figure III
All staff of the Secretariat by category as at 31 December 2021

(Population: 35,762)



### 1. Grade and entity

22. Table 9 illustrates an overall increasing trend of staff in the Professional and higher categories from 2017 to 2021. The share of P-5, D-1 and D-2 positions increased from 20.4 per cent in 2017 to 21.1 per cent in 2020, driven in part by MINUSMA, MONUSCO and UNCTAD in 2017 and 2018, then by RCS starting in 2019. Although the number of staff in P-5 to D-2 categories remained the same in 2021 as in 2020, its share decreased to 21.0 per cent in 2021, because the number of staff in P-1, P-2, P-3 and P-4 categories increased by a net change of 96. The increase of staff in the P-1 to P-4 categories was attributable to OHCHR (64), UNODC (43) and UNEP (33).

Table 9 **Staff in the Professional and higher categories by grade as at 31 December for 2017 to 2021**(Population: 12,948<sup>a</sup> as at 31 December 2021)

|                    | 201    | 7          | 20     | 18         | 20     | 19         | 20.    | 20         | 20.    | 21         |
|--------------------|--------|------------|--------|------------|--------|------------|--------|------------|--------|------------|
| Levels             | Number | Percentage |
| P-5, D-1, D-2      | 2 435  | 20.4       | 2 515  | 20.7       | 2 616  | 20.9       | 2 714  | 21.1       | 2 714  | 21.0       |
| P-1, P-2, P-3, P-4 | 9 494  | 79.6       | 9 630  | 79.3       | 9 908  | 79.1       | 10 138 | 78.9       | 10 234 | 79.0       |
| Total              | 11 929 | 100.0      | 12 145 | 100.0      | 12 524 | 100.0      | 12 852 | 100.0      | 12 948 | 100.0      |

<sup>&</sup>lt;sup>a</sup> Excluding the Deputy Secretary-General, Under-Secretary-General and Assistant Secretary-General categories.

23. Table 10 provides the distribution of staff by category and grade. The number of staff in the Field Service and the General Service and related categories decreased by 7.5 per cent and 4.5 per cent, respectively, in 2021 compared with 2020, while the number of staff in the Professional and higher categories saw a slight increase of 0.6 per cent. The decrease of staff in the Field Service category was mainly driven by UNAMID (-221), as a result of the completion of its mandate on 31 December 2020, MONUSCO (-20), in response to the transition plan, and UNIOGBIS (-17), as it completed its mandate on 31 December 2020. The decrease of staff in the General Service and related categories was again driven by UNAMID (-835), owing to the completion of the mandate, DGACM (-93), as a result of the separation of temporary appointments (72.9 per cent of all separated staff were in the General Service and related categories), and MONUSCO (-71), as a result of its transition plan.

Table 10 All staff of the Secretariat by category, grade and entity as at 31 December 2021 (Population: 35,762)

| Category/grade          | Departments/<br>offices | Regional<br>commissions | Tribunals | Peacekeeping operations and special political missions and other political presences | Total  | Change<br>from 2020 |
|-------------------------|-------------------------|-------------------------|-----------|--|--------|---------------------|
| Professional and higher |                         |                         |           |  |        |                     |
| $\mathrm{DSG}^a$        | 1                       | _                       | _         | _  | 1      | -                   |
| $\mathrm{USG}^a$        | 46                      | 6                       | 1         | 19   | 72     | -                   |
| ASG                     | 39                      | _                       | 1         | 33   | 73     | (7)                 |
| D-2                     | 150                     | 6                       | _         | 40   | 196    | 9                   |
| D-1                     | 418                     | 59                      | 1         | 123  | 601    | (14)                |
| P-5                     | 1 344                   | 150                     | 15        | 408  | 1 917  | 5                   |
| P-4                     | 3 127                   | 259                     | 40        | 867  | 4 293  | 70                  |
| P-3                     | 3 141                   | 288                     | 84        | 1 111  | 4 624  | 47                  |
| P-2                     | 999                     | 115                     | 45        | 131  | 1 290  | (32)                |
| P-1                     | 23                      | 2                       | 2         | _  | 27     | 11                  |
| INT                     | 282                     | 95                      | 13        | _  | 390    | (22)                |
| R                       | 11                      | _                       | _         | _  | 11     | (2)                 |
| T                       | 142                     | 4                       | _         | _  | 146    | 21                  |
| Subtotal                | 9 723                   | 984                     | 202       | 2 732  | 13 641 | 87                  |
| Field Service           |                         |                         |           |  |        |                     |
| FS-7                    | _                       | _                       | _         | 32   | 32     | 1                   |
| FS-6                    | 1                       | _                       | 1         | 422  | 424    | (7)                 |
| FS-5                    | 14                      | 1                       | 19        | 1 456  | 1 490  | (116)               |
| FS-4                    | 8                       | _                       | 31        | 1 145  | 1 184  | (132)               |
| FS-3                    | _                       | -                       | 2         | 7  | 9      | (2)                 |
| Subtotal                | 23                      | 1                       | 53        | 3 062  | 3 139  | (256)               |

22-25063 **35/189** 

<sup>&</sup>lt;sup>6</sup> As at 31 December 2021, no active staff reported to UNIOGBIS.

| Category/grade              | Departments/<br>offices | Regional<br>commissions | Tribunals | Peacekeeping operations and<br>special political missions and<br>other political presences | Total  | Change<br>from 2020 |
|-----------------------------|-------------------------|-------------------------|-----------|--|--------|---------------------|
| General Service and related |                         |                         |           |  |        |                     |
| NPO-D                       | 59                      | 11                      | _         | 10   | 80     | 2                   |
| NPO-C                       | 349                     | 24                      | _         | 201  | 574    | 31                  |
| NPO-B                       | 555                     | 17                      | _         | 786  | 1 358  | 1                   |
| NPO-A                       | 443                     | 6                       | _         | 202  | 651    | (7)                 |
| G-7                         | 675                     | 240                     | 5         | 38   | 958    | 34                  |
| G-6                         | 2 629                   | 401                     | 77        | 488  | 3 595  | 167                 |
| G-5                         | 1 927                   | 284                     | 70        | 2 390  | 4 671  | (227)               |
| G-4                         | 1 133                   | 167                     | 74        | 2 553  | 3 927  | (352)               |
| G-3                         | 361                     | 64                      | 16        | 1 484  | 1 925  | (301)               |
| G-2                         | 380                     | 17                      | 3         | 399  | 799    | (220)               |
| G-1                         | 19                      | _                       | _         | 5  | 24     | (4)                 |
| TC                          | 83                      | _                       | _         | _  | 83     | (1)                 |
| SS                          | 286                     | _                       | _         | _  | 286    | (13)                |
| LT                          | 33                      | _                       | _         | -  | 33     | 1                   |
| PIA                         | 18                      | _                       | _         | _  | 18     | (7)                 |
| Subtotal                    | 8 950                   | 1 231                   | 245       | 8 556  | 18 982 | (896)               |
| Total                       | 18 696                  | 2 216                   | 500       | 14 350   | 35 762 | (1 065)             |

<sup>&</sup>lt;sup>a</sup> As this is the first report that presents the categories of Deputy Secretary-General and Under-Secretary-General separately, changes from previous periods are not applicable.

### 2. Grade, economic grouping and gender

24. Table 11 shows Secretariat staff at the D-1 level and above by economic grouping<sup>7</sup> of the staff member's country of nationality (developed and developing countries) and gender from 2017 to 2021. The share of Under-Secretaries-General from developing countries increased from 48.6 per cent in 2017 to 52.7 per cent in 2021, with a notable increase in the share of women from developing countries from 11.7 per cent in 2017 to 16.9 per cent in 2021. The increased share of staff from developing countries was also observed at the Assistant Secretary-General, D-2 and D-1 levels for the five-year period.

<sup>&</sup>lt;sup>7</sup> Economic groupings as at 31 July 2021. Source: United Nations, Department of Economic and Social Affairs, Statistics Division, "Standard country or area codes for statistical use". Available at https://unstats.un.org/unsd/methodology/m49/.

Table 11

Distribution of Secretariat staff at the D-1 level and above by economic grouping<sup>a</sup> and gender as at 31 December for 2017 to 2021

(Population: 35,762 as at 31 December 2021)

|                        | DSG      |         |      | USG  |      |      |      |      | ASG  |      |      |      |      | D-2  |      |      |      |      | D-1  |      |      |        |        | All staff |        |        |
|------------------------|----------|---------|------|------|------|------|------|------|------|------|------|------|------|------|------|------|------|------|------|------|------|--------|--------|-----------|--------|--------|
| Economic grouping      | 2021     | 2017    | 2018 | 2019 | 2020 | 2021 | 2017 | 2018 | 2019 | 2020 | 2021 | 2017 | 2018 | 2019 | 2020 | 2021 | 2017 | 2018 | 2019 | 2020 | 2021 | 2017   | 2018   | 2019      | 2020   | 2021   |
| Developing             | countri  | es (143 | 3)   |      |      |      |      |      |      |      |      |      |      |      |      |      |      |      |      |      |      |        |        |           |        |        |
| Women                  | 1        | 12      | 16   | 17   | 21   | 21   | 8    | 8    | 12   | 15   | 14   | 17   | 19   | 20   | 23   | 29   | 60   | 67   | 79   | 80   | 95   | 7 789  | 7 707  | 7 809     | 8 079  | 8 153  |
| Men                    | -        | 23      | 18   | 20   | 19   | 17   | 24   | 24   | 22   | 25   | 20   | 50   | 48   | 56   | 59   | 56   | 139  | 139  | 156  | 158  | 151  | 17 892 | 17 113 | 15 979    | 16 140 | 15 092 |
| All                    | 1        | 35      | 34   | 37   | 40   | 38   | 32   | 32   | 34   | 40   | 34   | 67   | 67   | 76   | 82   | 85   | 199  | 206  | 235  | 238  | 246  | 25 681 | 24 820 | 23 788    | 24 219 | 23 245 |
| Developed of           | countrie | s (50)  |      |      |      |      |      |      |      |      |      |      |      |      |      |      |      |      |      |      |      |        |        |           |        |        |
| Women                  | _        | 10      | 13   | 12   | 12   | 13   | 19   | 26   | 27   | 23   | 20   | 35   | 45   | 55   | 45   | 48   | 104  | 114  | 155  | 161  | 161  | 5 856  | 6 066  | 6 198     | 6 114  | 6 202  |
| Men                    | _        | 27      | 24   | 22   | 20   | 21   | 27   | 21   | 21   | 17   | 19   | 55   | 51   | 60   | 59   | 62   | 217  | 220  | 229  | 212  | 190  | 6 403  | 6 446  | 6 414     | 6 316  | 6 134  |
| All                    | _        | 37      | 37   | 34   | 32   | 34   | 46   | 47   | 48   | 40   | 39   | 90   | 96   | 115  | 104  | 110  | 321  | 334  | 384  | 373  | 351  | 12 259 | 12 512 | 12 612    | 12 430 | 12 336 |
| Other <sup>a</sup> (2) |          |         |      |      |      |      |      |      |      |      |      |      |      |      |      |      |      |      |      |      |      |        |        |           |        |        |
| Women                  | _        | _       | _    | _    | _    | _    | _    | _    | _    | _    | _    | _    | _    | _    | _    | _    | 1    | _    | 1    | 1    | 1    | 30     | 33     | 35        | 40     | 45     |
| Men                    | _        | _       | _    | _    | _    | _    | _    | _    | _    | _    | _    | 1    | 1    | 1    | 1    | 1    | 2    | 2    | 3    | 3    | 3    | 135    | 140    | 139       | 138    | 136    |
| All                    | _        | -       | -    | -    | -    | -    | -    | -    | -    | -    | -    | 1    | 1    | 1    | 1    | 1    | 3    | 2    | 4    | 4    | 4    | 165    | 173    | 174       | 178    | 181    |
| Subtota                | ıl       |         |      |      |      |      |      |      |      |      |      |      |      |      |      |      |      |      |      |      |      |        |        |           |        |        |
| Women                  | ı 1      | 22      | 29   | 29   | 33   | 34   | 27   | 34   | 39   | 38   | 34   | 52   | 64   | 75   | 68   | 77   | 165  | 181  | 235  | 242  | 257  | 13 675 | 13 806 | 14 042    | 14 233 | 14 400 |
| Men                    | _        | 50      | 42   | 42   | 39   | 38   | 51   | 45   | 43   | 42   | 39   | 106  | 100  | 117  | 119  | 119  | 358  | 361  | 388  | 373  | 344  | 24 430 | 23 699 | 22 532    | 22 594 | 21 362 |
| Total                  | 1        | 72      | 71   | 71   | 72   | 72   | 78   | 79   | 82   | 80   | 73   | 158  | 164  | 192  | 187  | 196  | 523  | 542  | 623  | 615  | 601  | 38 105 | 37 505 | 36 574    | 36 827 | 35 762 |

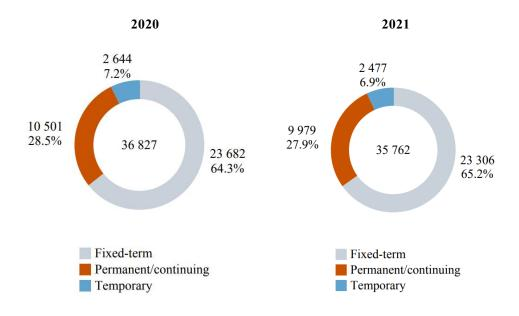
<sup>&</sup>lt;sup>a</sup> Includes staff from the State of Palestine and staff who are stateless.

# C. Appointment type

25. Figure IV shows the number and percentage of staff appointed under one of the three appointment types: permanent or continuing, <sup>8</sup> fixed-term or temporary. <sup>9</sup> The number of staff holding a permanent or continuing appointment decreased by 0.6 per cent from 2020 to 2021 and was predominantly driven by retirements or early retirements, which represented 39.9 per cent of separated staff. As shown in table 2 above, there was a downward trend from 2018 to 2021 in the number staff holding a permanent or continuing appointment, largely driven by retirements and early retirements, which represented almost half of the separations that have occurred since 2018. Table 1.A (see annex) provides details on appointment types by nationality and category.

Figure IV All staff of the Secretariat by appointment type as at 31 December for 2020 and 2021

(Population as at 31 December 2020: 36, 827) (Population as at 31 December 2021: 35,762)



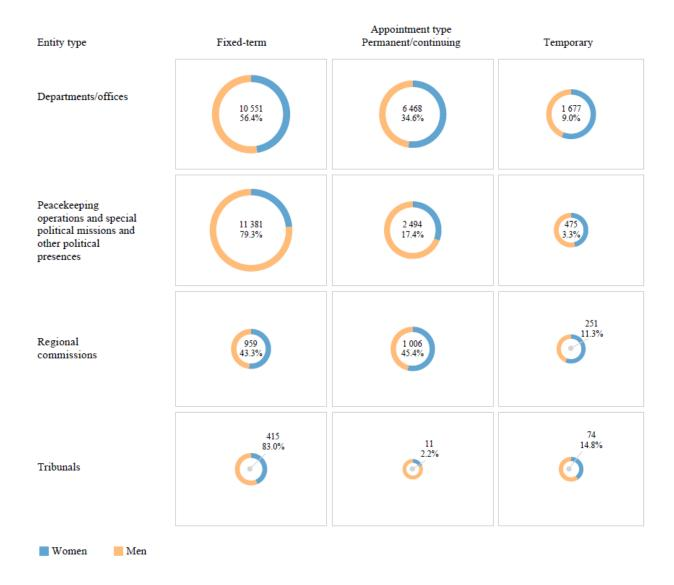
#### 1. Appointment type and entity

26. Figure V shows appointment type by entity group as at 31 December 2021. Table 1.B (see annex) provides further details on appointment type by entity. Compared with 2020, the number of staff for all types of appointments at peacekeeping operations and special political missions and other political presences was smaller; however, decreases only applied to staff holding a permanent or continuing appointment in other entity groups.

<sup>8</sup> Throughout the present report, the 25 staff with indefinite contracts have been reported under the permanent or continuing appointment type.

<sup>9</sup> Throughout the present report, the 610 staff with when-actually-employed contracts have been reported under the temporary appointment type.

Figure V All staff of the Secretariat by appointment type and entity as at 31 December 2021 (Population: 35,762)



22-25063 **39/189** 

#### 2. Appointment type, category and grade

27. Table 12 shows appointment type by category and grade, reflecting a slight increase at the D-2, P-5, P-4 and P-3 levels and reductions at the D-1 and P-2 levels, as well as in the Field Service and the General Service and related categories, which is attributable to the closure of UNAMID and the transition plan for MONUSCO. Overall, the number of staff in each type of appointment decreased from 2020 to 2021.

Table 12 All staff of the Secretariat by appointment type, category and grade as at 31 December 2021

(Population: 35,762)

| Category/grade              | Permanent/<br>continuing | Fixed-term | Temporary | Total  | Change from<br>2020 |
|-----------------------------|--------------------------|------------|-----------|--------|---------------------|
| Professional and higher     |                          |            |           |        |                     |
| $DSG^a$                     | _                        | 1          | _         | 1      | _                   |
| $USG^a$                     | _                        | 56         | 16        | 72     | -                   |
| ASG                         | 4                        | 66         | 3         | 73     | (7)                 |
| D-2                         | 83                       | 105        | 8         | 196    | 9                   |
| D-1                         | 329                      | 265        | 7         | 601    | (14)                |
| P-5                         | 1 115                    | 744        | 58        | 1 917  | 5                   |
| P-4                         | 1 931                    | 2 126      | 236       | 4 293  | 70                  |
| P-3                         | 1 280                    | 2 707      | 637       | 4 624  | 47                  |
| P-2                         | 342                      | 719        | 229       | 1 290  | (32)                |
| P-1                         | 1                        | 8          | 18        | 27     | 11                  |
| INT                         | _                        | _          | 390       | 390    | (22)                |
| R                           | _                        | _          | 11        | 11     | (2)                 |
| T                           | _                        | _          | 146       | 146    | 21                  |
| Subtotal                    | 5 085                    | 6 797      | 1 759     | 13 641 | 87                  |
| Field Service               |                          |            |           |        |                     |
| FS-7                        | 23                       | 9          | _         | 32     | 1                   |
| FS-6                        | 298                      | 119        | 7         | 424    | (7)                 |
| FS-5                        | 859                      | 599        | 32        | 1 490  | (116)               |
| FS-4                        | 429                      | 718        | 37        | 1 184  | (132)               |
| FS-3                        | _                        | 9          | _         | 9      | (2)                 |
| Subtotal                    | 1 609                    | 1 454      | 76        | 3 139  | (256)               |
| General Service and related |                          |            |           |        |                     |
| NPO-D                       | 4                        | 75         | 1         | 80     | 2                   |
| NPO-C                       | 24                       | 529        | 21        | 574    | 31                  |
| NPO-B                       | 25                       | 1 295      | 38        | 1 358  | 1                   |
| NPO-A                       | 12                       | 601        | 38        | 651    | (7)                 |
| G-7                         | 613                      | 338        | 7         | 958    | 34                  |
| G-6                         | 1 358                    | 2 151      | 86        | 3 595  | 167                 |
| G-5                         | 755                      | 3 720      | 196       | 4 671  | (227)               |
| G-4                         | 252                      | 3 528      | 147       | 3 927  | (352)               |
|                             |                          |            |           |        |                     |

| Category/grade | Permanent/<br>continuing | Fixed-term | Temporary | Total  | Change from 2020 |
|----------------|--------------------------|------------|-----------|--------|------------------|
| G-3            | 43                       | 1 825      | 57        | 1 925  | (301)            |
| G-2            | 28                       | 737        | 34        | 799    | (220)            |
| G-1            | _                        | 9          | 15        | 24     | (4)              |
| TC             | 29                       | 53         | 1         | 83     | (1)              |
| SS             | 118                      | 168        | _         | 286    | (13)             |
| LT             | 23                       | 9          | 1         | 33     | 1                |
| PIA            | 1                        | 17         | _         | 18     | (7)              |
| Subtotal       | 3 285                    | 15 055     | 642       | 18 982 | (896)            |
| Total          | 9 979                    | 23 306     | 2 477     | 35 762 | (1 065)          |

<sup>&</sup>lt;sup>a</sup> As this is the first report that presents the categories of Deputy Secretary-General and Under-Secretary-General separately, changes from previous periods are not applicable.

28. Table 13 shows the number of high-level appointments with one-dollar-per-year contracts, indicating a reduction of three compared with 2020. 10

Table 13 **High-level appointments with one-dollar-per-year contracts as at 31 December 2021**(Population: 14)

| Department/office | USG | ASG | Total |
|-------------------|-----|-----|-------|
| DESA              | 4   | -   | 4     |
| ECE               | 1   | _   | 1     |
| EOSG              | 6   | 1   | 7     |
| HSU               | 1   | _   | 1     |
| UNCTAD            | 1   | -   | 1     |
| Total             | 13  | 1   | 14    |

#### D. Gender

29. Figure VI shows the overall percentage of women in the all-staff population, which was 40.3 per cent. The percentage of women in departments/offices, regional commissions and tribunals was 50.0 per cent, and in peacekeeping operations and special political missions and other political presences was 25.7 per cent, as at 31 December 2021. Comparable percentages in 2020 were 38.6 per cent women in the all-staff population, 49.3 per cent in departments/offices, regional commissions and tribunals and 24.3 per cent in peacekeeping operations and special political

22-25063 41/189

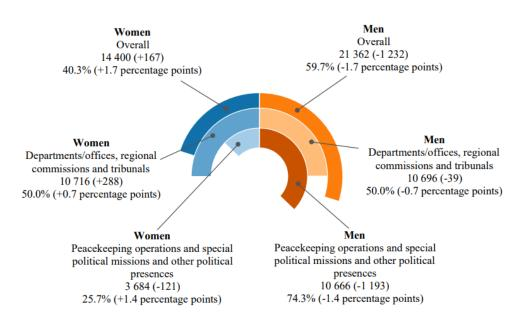
As requested by the General Assembly in paragraph 64 of resolution 67/255, the present report incorporates a table showing high-level appointments with one-dollar-per-year contracts. In addition, in a letter dated 6 July 2022 addressed to the Chair of the Advisory Committee on Administrative and Budgetary Questions, the Controller informed the Advisory Committee of the establishment of extrabudgetary positions at the D-1 level and above that were on the basis of contracts the duration of which did not exceed 12 months, for which the approval of the Committee was not required. During the period from January to December 2021, a total of six positions at the D-1 level and above funded by extrabudgetary resources were authorized (2 Assistant Secretary-General and 4 D-1); all were positions authorized for a period not exceeding 12 months.

missions and other political presences. The main driver of the net decrease of men in peacekeeping operations and special political missions and other political presences was the completion of the mandate of UNAMID (-1,000 men and -216 women) and the transition plan of MONUSCO (-77 men and -12 women). This also contributed to the overall reduction of men in the Secretariat during the reporting period. Table 1.A (see annex) provides details regarding staff in the Secretariat disaggregated by gender, nationality, category and appointment type.

Figure VI
Percentage of all staff of the Secretariat by gender and entity as at 31 December for 2020 and 2021

(Population: 35,762 as at 31 December 2021)

#### 2021



Note: Differences in all staff of the Secretariat compared with 2020 shown in parentheses.

#### 1. Gender and entity

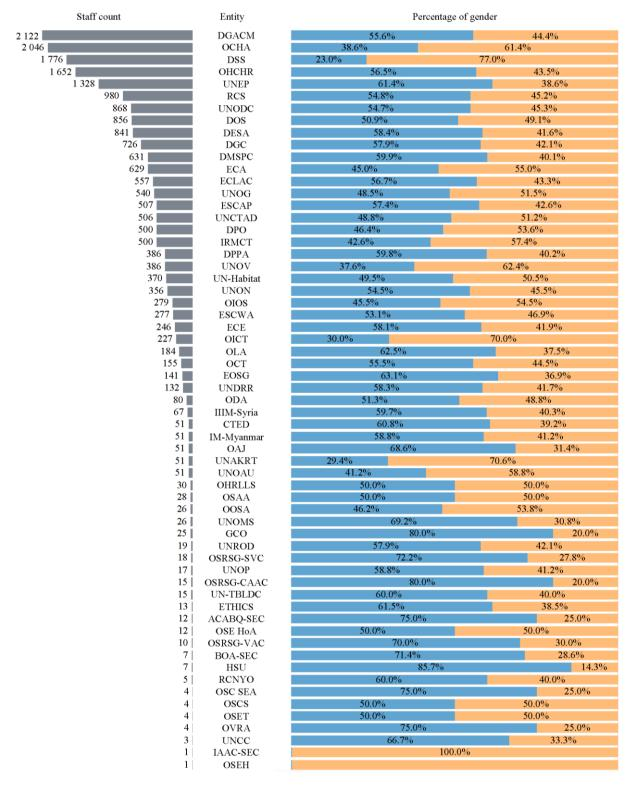
- 30. Figure VII shows the percentages of women in departments/offices, regional commissions and tribunals, while figure VIII shows the same information for peacekeeping operations and special political missions and other political presences. Table 1.B (see annex) provides details regarding all staff disaggregated by gender, entity, location, category and appointment type.
- 31. Figure IX summarizes the same information as figures VII and VIII using the seven-entity grouping approach. It provides a comparative disaggregation of the staff population through the seven-entity grouping approach for 2017, as well as for the one-year period from 2020 to 2021. Figure IX shows that the representation of women increased in all entity types, except for corporate service entities, where it remained stable.

Figure VII Staff of the Secretariat in departments/offices, regional commissions and tribunals by gender and entity as at 31 December 2021

(Population: 21,412 of 35,762)

Women

Men



22-25063 **43/189** 

Figure VIII
Staff of the Secretariat in peacekeeping operations and special political missions and other political presences by gender and entity as at 31 December 2021

(Population: 14,350 of 35,762)

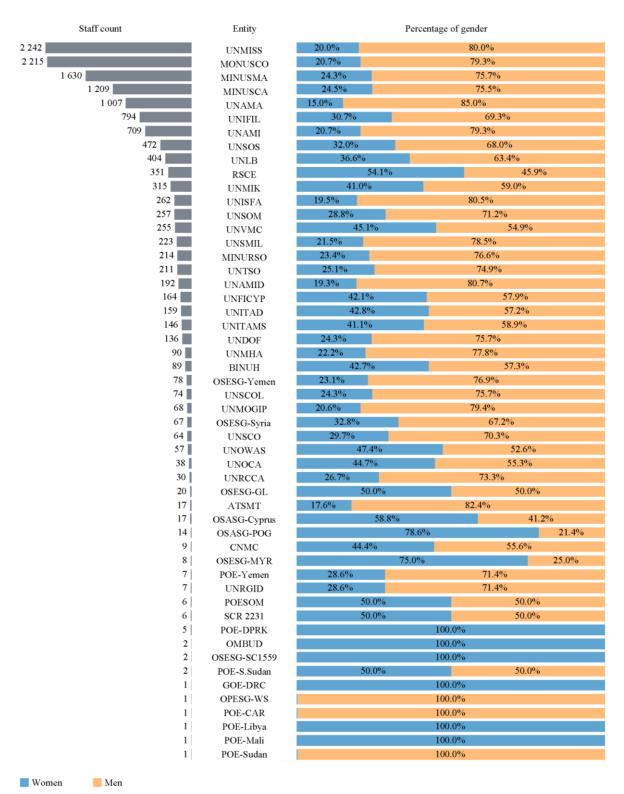


Figure IX
Staff of the Secretariat by gender and entity according to the seven-entity grouping approach as at 31 December for 2017, 2020 and 2021

(Population: 35,762 as at 31 December 2021)

| Entity grouping                  | 2017   | 2020   | 2021   | 20    | 17    | 2020  |       | 2021  |       |
|----------------------------------|--------|--------|--------|-------|-------|-------|-------|-------|-------|
| Corporate service entities       | 6 425  | 5 955  | 5 870  | 53.4% | 46.6% | 52.7% | 47.3% | 53.2% | 46.8% |
| Field-focused entities           | 8 279  | 8 995  | 9 150  | 43.0% | 57.0% | 44.8% | 55.2% | 45.8% | 54.2% |
| Headquarters-based entities      | 2 280  | 2 561  | 2 549  | 50.8% | 49.2% | 52.9% | 47.1% | 53.3% | 46.7% |
| Office away from<br>Headquarters | 1 298  | 1 263  | 1 282  | 44.0% | 56.0% | 46.2% | 53.8% | 46.9% | 53.1% |
| Peace operations                 | 17 542 | 15 022 | 13 710 | 21.4% | 78.6% | 23.6% | 76.4% | 24.8% | 75.2% |
| Regional economic commissions    | 2 281  | 2 239  | 2 221  | 52.2% | 47.8% | 52.7% | 47.3% | 53.3% | 46.7% |
| Resident coordinator<br>system   | 0      | 792    | 980    |       |       | 52.4% | 47.6% | 54.8% | 45.2% |
| Total                            | 38 105 | 36 827 | 35 762 | 35.9% | 64.1% | 38.6% | 61.4% | 40.3% | 59.7% |

# 2. Gender, category and grade

32. Table 14 provides a breakdown of the number and percentage of women and men in the all-staff population by category and grade.

Table 14 All staff of the Secretariat by gender, category and grade as at 31 December 2021 (Population: 35,762)

|                         | Wome   | n          | Men    |            |        |                  |
|-------------------------|--------|------------|--------|------------|--------|------------------|
| Category/grade          | Number | Percentage | Number | Percentage | Total  | Change from 2020 |
| Professional and higher |        |            |        |            |        |                  |
| $DSG^a$                 | 1      | 100.0      | _      | _          | 1      | _                |
| $\mathrm{USG}^a$        | 34     | 47.2       | 38     | 52.8       | 72     | _                |
| ASG                     | 34     | 46.6       | 39     | 53.4       | 73     | (7)              |
| D-2                     | 77     | 39.3       | 119    | 60.7       | 196    | 9                |
| D-1                     | 257    | 42.8       | 344    | 57.2       | 601    | (14)             |
| P-5                     | 797    | 41.6       | 1 120  | 58.4       | 1 917  | 5                |
| P-4                     | 1 909  | 44.5       | 2 384  | 55.5       | 4 293  | 70               |
| P-3                     | 2 224  | 48.1       | 2 400  | 51.9       | 4 624  | 47               |
| P-2                     | 738    | 57.2       | 552    | 42.8       | 1 290  | (32)             |
| P-1                     | 15     | 55.6       | 12     | 44.4       | 27     | 11               |
| INT                     | 235    | 60.3       | 155    | 39.7       | 390    | (22)             |
| R                       | _      | _          | 11     | 100.0      | 11     | (2)              |
| T                       | 77     | 52.7       | 69     | 47.3       | 146    | 21               |
| Subtotal                | 6 398  | 46.9       | 7 243  | 53.1       | 13 641 | 87               |
| Field Service           |        |            |        |            |        |                  |
| FS-7                    | 4      | 12.5       | 28     | 87.5       | 32     | 1                |
| FS-6                    | 96     | 22.6       | 328    | 77.4       | 424    | (7)              |

22-25063 **45/189** 

|                             | Wome   | n          | Men    |            |        |                  |
|-----------------------------|--------|------------|--------|------------|--------|------------------|
| Category/grade              | Number | Percentage | Number | Percentage | Total  | Change from 2020 |
| FS-5                        | 477    | 32.0       | 1 013  | 68.0       | 1 490  | (116)            |
| FS-4                        | 318    | 26.9       | 866    | 73.1       | 1 184  | (132)            |
| FS-3                        | 2      | 22.2       | 7      | 77.8       | 9      | (2)              |
| Subtotal                    | 897    | 28.6       | 2 242  | 71.4       | 3 139  | (256)            |
| General Service and related |        |            |        |            |        |                  |
| NPO-D                       | 25     | 31.3       | 55     | 68.8       | 80     | 2                |
| NPO-C                       | 234    | 40.8       | 340    | 59.2       | 574    | 31               |
| NPO-B                       | 442    | 32.5       | 916    | 67.5       | 1 358  | 1                |
| NPO-A                       | 247    | 37.9       | 404    | 62.1       | 651    | (7)              |
| G-7                         | 574    | 59.9       | 384    | 40.1       | 958    | 34               |
| G-6                         | 2 036  | 56.6       | 1 559  | 43.4       | 3 595  | 167              |
| G-5                         | 2 165  | 46.3       | 2 506  | 53.7       | 4 671  | (227)            |
| G-4                         | 1 002  | 25.5       | 2 925  | 74.5       | 3 927  | (352)            |
| G-3                         | 204    | 10.6       | 1 721  | 89.4       | 1 925  | (301)            |
| G-2                         | 60     | 7.5        | 739    | 92.5       | 799    | (220)            |
| G-1                         | 12     | 50.0       | 12     | 50.0       | 24     | (4)              |
| TC                          | 2      | 2.4        | 81     | 97.6       | 83     | (1)              |
| SS                          | 66     | 23.1       | 220    | 76.9       | 286    | (13)             |
| LT                          | 24     | 72.7       | 9      | 27.3       | 33     | 1                |
| PIA                         | 12     | 66.7       | 6      | 33.3       | 18     | (7)              |
| Subtotal                    | 7 105  | 37.4       | 11 877 | 62.6       | 18 982 | (896)            |
| Total                       | 14 400 | 40.3       | 21 362 | 59.7       | 35 762 | (1 065)          |

<sup>&</sup>lt;sup>a</sup> As this is the first report that presents the categories of Deputy Secretary-General and Under-Secretary-General separately, changes from previous periods are not applicable.

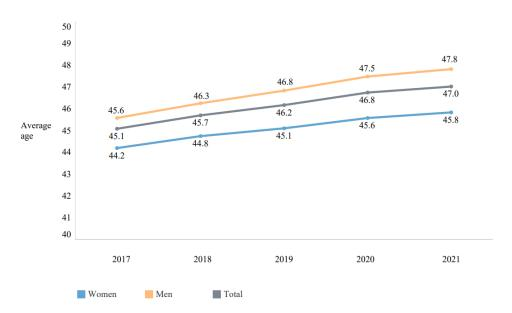
## E. Age

33. The average age for all staff as at 31 December 2021 was 47.0 years (see figure X) compared with 46.8 years as at 31 December 2020. Figure XI shows the age distribution of all staff by gender. The upward trend in the average age of staff is driven by a number of factors, such as the reduction in the number of staff in the lower age ranges, in particular those in the ranges 30-34 and 35-39, owing to the decrease in staff in the G-2 to G-4 grades, who tend to be younger than the overall average age. It is also a reflection of external movements into and out of the Secretariat, which also lowered the average age, as well as the fact that the existing staff population ages by one year, every year. The slowing of the increase in the average age of staff from 0.6 years in 2020 to 0.2 years in 2021 was driven by the number and the average age of the external movement and separation of staff. Compared with 2020, the average age of staff who joined the Secretariat in 2021 was 5.6 years below the average age of all staff in 2020, while the average age of staff who separated from the Secretariat in 2021 was 1.5 years above the average age in 2020. As a result, despite the increase of the overall average age of the all-staff population, the increase decelerated to 0.2 years in 2021.

- 34. The entity that experienced the most significant decrease in size was UNAMID (average age of staff: 48.0 years in 2021) owing to the completion of its mandate on 31 December 2020, followed by MONUSCO (average age of staff: 49.3 years in 2021) as a result of its transition plan, and also contributed to the deceleration of the increase in the average age during 2021.
- 35. As illustrated in figure X, the year-on-year increase of the average age of men decelerated from 0.7 years to 0.3 years from 2019 to 2021 and from 0.5 years to 0.2 years during the same period for women. In addition to the separation of staff from UNAMID and MONUSCO, the increase in the number of retirements across the all-staff population also contributed to the deceleration of the increase in the average age of all staff. Compared with 2020, the number of retirements for men increased by 242.9 per cent and the number of retirements for women increased by 175.4 per cent.

Figure X
Average age of all staff of the Secretariat by gender as at 31 December for 2017 to 2021

(Population: 35,762 as at 31 December 2021)



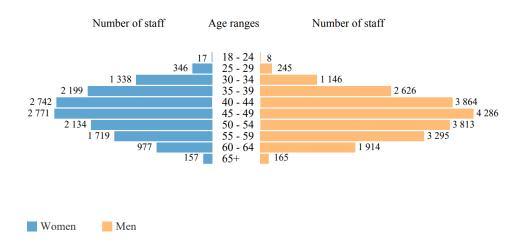
36. As illustrated in figure XI, there were more women than men in age groups ranging from 18 to 34 as at 31 December 2021. Compared with the previous reporting period, the number of men decreased in age groups ranging from 18 to 59. Changes were observed in the age group 40–44, where the decrease in men was the most significant (-377 staff) among all age groups, driven mainly by expirations of appointment, including temporary appointments, with the majority separated from field-based entities, specifically peacekeeping operations. An increase was observed in the number of women aged 45 and above; most were appointed at the Professional and higher categories, held a fixed-term or temporary appointment and served field-focused entities, corporate service entities and peacekeeping operations.

22-25063 **47/189** 

Figure XI

Distribution of all staff of the Secretariat by age as at 31 December 2021

(Population: 35,762)



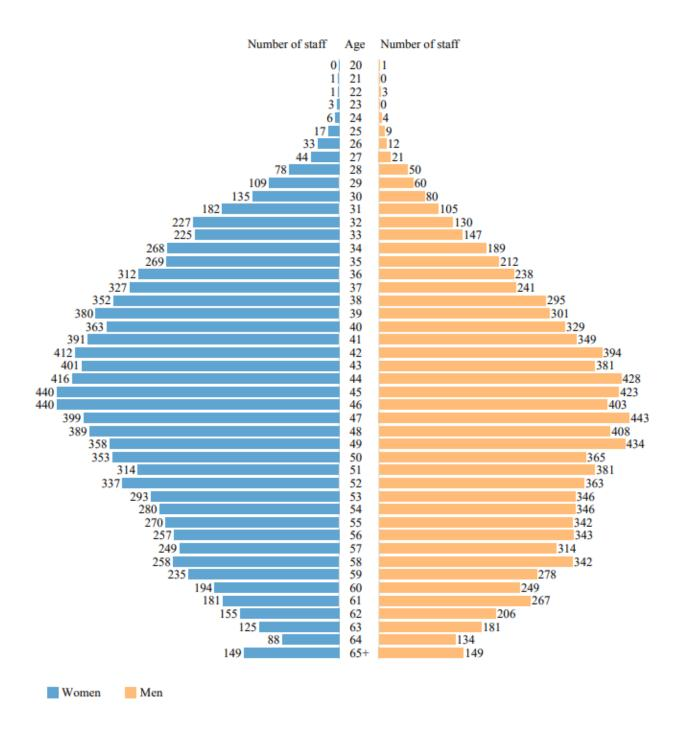
#### 1. Age by entity group and gender

- 37. The average age of staff of the Secretariat in departments/offices, regional commissions and tribunals was 46.8 years, and 47.3 years in peacekeeping operations and special political missions and other political presences. Figures XII and XIII show the distribution of staff of the Secretariat by age and gender in departments/offices, regional commissions and tribunals, and in peacekeeping operations and special political missions and other political presences, respectively.
- 38. The distribution trend of more women than men, seen in the age groups of 18 to 34, is also observed in the departments/offices, regional commissions and tribunals of the Secretariat (see figure XII). Figure XII also highlights that women aged 45 and 46 years, respectively, made up the highest proportion in departments/offices, regional commissions and tribunals. They represented 8.2 per cent of all women in departments/offices, regional commissions and tribunals, and were mainly in the Professional and higher categories in field-focused entities, when considering the seven-entity grouping operational context.
- 39. When considering the age distribution of men in departments/offices, regional commissions and tribunals since the previous report in 2020, figure XII highlights that men aged 47 and 49 years were the two most common age points and represented 8.2 per cent of all men in departments/offices, regional commissions and tribunals of the Secretariat as at 31 December 2021.
- 40. Figure XIII highlights the same distribution of all staff in peacekeeping operations and special political missions and other political presences by age and gender as at 31 December 2021. Figure XIII highlights the ages of 43 and 44 as the most common for women, representing 9.8 per cent of all women in peacekeeping and special political missions and other political presences, who were mainly in the General Service and related categories in peacekeeping operations.
- 41. Regarding the distribution in age of men in peacekeeping operations and special political missions and other political presences, men aged 47 and 49 years were the most populous, and represented 8.7 of all men in peacekeeping operations and special political missions and other political presences of the Secretariat as at 31 December 2021.

Figure XII

Distribution of all staff of the Secretariat in departments/offices, regional commissions and tribunals by age and gender as at 31 December 2021

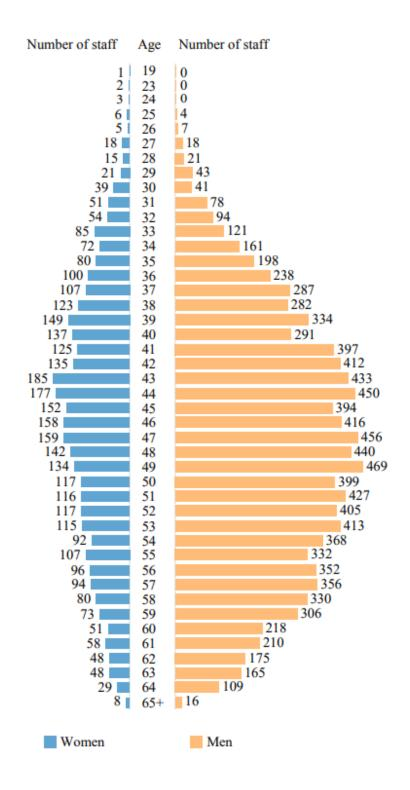
(Population: 21,412)



22-25063 **49/189** 

Figure XIII
Distribution of all staff of the Secretariat in peacekeeping operations and special political missions and other political presences by age and gender as at 31 December 2021

(Population: 14,350)



#### 2. Age, length of service, category, grade and gender

42. Table 15 provides the average age, gender and length of service for all staff by category and grade as at 31 December 2021. The average length of service for all staff in 2021 increased from 9.6 to 9.9 years compared with 2020. The longest average length of service was 17.3 years, observed at the G-7 level, indicative of the fact that staff members in the General Service and related categories can only be recruited to the Professional and higher categories through a competitive examination and not through the staff selection system.

Table 15 All staff of the Secretariat by category, grade, average age, average length of service and gender as at 31 December 2021

(Population: 35,762)

|                             | Averag | e age (year: | s)        | a.                  | Average leng | gth of servic | e (years) | Change              |
|-----------------------------|--------|--------------|-----------|---------------------|--------------|---------------|-----------|---------------------|
| Category/grade              | Women  | Men          | All staff | Change<br>from 2020 | Women        | Men           | All staff | Change<br>from 2020 |
| Professional and higher     |        |              |           |                     |              |               |           |                     |
| $USG^a$                     | 61.0   | 63.0         | 62.1      | 1.2                 | 4.6          | 4.7           | 4.7       | 0.2                 |
| ASG                         | 61.2   | 59.7         | 60.4      | 0.7                 | 6.1          | 6.3           | 6.2       | 0.5                 |
| D-2                         | 55.9   | 58.0         | 57.2      | (0.3)               | 9.3          | 12.0          | 11.0      | 1.1                 |
| D-1                         | 54.5   | 55.9         | 55.3      | _                   | 12.1         | 13.4          | 12.8      | 0.3                 |
| P-5                         | 51.5   | 54.2         | 53.1      | 0.3                 | 13.6         | 13.3          | 13.4      | 0.6                 |
| P-4                         | 47.7   | 51.0         | 49.5      | 0.2                 | 10.1         | 10.3          | 10.3      | 0.4                 |
| P-3                         | 42.9   | 46.7         | 44.9      | (0.1)               | 6.1          | 7.3           | 6.7       | _                   |
| P-2                         | 35.6   | 39.2         | 37.1      | (0.2)               | 4.1          | 4.7           | 4.3       | (0.1)               |
| P-1                         | 31.1   | 37.8         | 34.0      | 1.3                 | 0.6          | 2.4           | 1.4       | 0.5                 |
| INT                         | 53.2   | 53.8         | 53.4      | (0.6)               | 2.9          | 2.1           | 2.6       | 0.1                 |
| R                           | _      | 72.4         | 72.4      | (1.4)               | _            | 3.6           | 3.6       | 1.3                 |
| T                           | 49.7   | 57.4         | 53.4      | (0.3)               | 1.2          | 1.9           | 1.6       | (0.1)               |
| Average/subtotal            | 45.8   | 49.7         | 47.9      | _                   | 8.1          | 9.2           | 8.7       | 0.3                 |
| Field Service               |        |              |           |                     |              |               |           |                     |
| FS-7                        | 48.0   | 55.8         | 54.8      | 0.4                 | 12.3         | 16.4          | 15.9      | (0.5)               |
| FS-6                        | 50.1   | 52.8         | 52.2      | 0.4                 | 11.9         | 13.2          | 12.9      | 0.4                 |
| FS-5                        | 50.6   | 51.4         | 51.1      | 0.4                 | 11.1         | 11.3          | 11.2      | 0.7                 |
| FS-4                        | 49.5   | 50.4         | 50.1      | 0.4                 | 9.6          | 9.5           | 9.5       | 0.7                 |
| FS-3                        | 52.0   | 54.0         | 53.6      | 0.2                 | 17.3         | 12.3          | 13.4      | 0.6                 |
| Average/subtotal            | 50.1   | 51.2         | 50.9      | 0.4                 | 10.7         | 11.0          | 10.9      | 0.7                 |
| General Service and related |        |              |           |                     |              |               |           |                     |
| NPO-D                       | 50.1   | 48.9         | 49.3      | 1.1                 | 4.5          | 4.8           | 4.7       | (2.1)               |
| NPO-C                       | 43.5   | 46.6         | 45.3      | 0.2                 | 4.6          | 5.4           | 5.1       | (0.9)               |
| NPO-B                       | 41.7   | 45.1         | 44.0      | 0.2                 | 5.2          | 6.9           | 6.3       | 0.1                 |
| NPO-A                       | 40.0   | 43.2         | 42.0      | 0.3                 | 5.1          | 6.4           | 5.9       | 0.3                 |
| G-7                         | 50.7   | 49.7         | 50.3      | 0.2                 | 17.9         | 16.4          | 17.3      | 0.2                 |
| G-6                         | 48.1   | 47.3         | 47.8      | 0.1                 | 13.3         | 11.6          | 12.6      | (0.4)               |
| G-5                         | 45.2   | 45.5         | 45.4      | 0.4                 | 10.1         | 10.7          | 10.4      | 0.4                 |
|                             |        |              |           |                     |              |               |           |                     |

22-25063 51/189

|                               | Averag | e age (year: | s)        | CI.                 | Average leng | gth of servic | e (years) | CI.                 |
|-------------------------------|--------|--------------|-----------|---------------------|--------------|---------------|-----------|---------------------|
| Category/grade                | Women  | Men          | All staff | Change<br>from 2020 | Women        | Men           | All staff | Change<br>from 2020 |
| G-4                           | 41.5   | 45.4         | 44.4      | 0.5                 | 7.8          | 11.3          | 10.4      | 0.6                 |
| G-3                           | 40.8   | 46.3         | 45.7      | 0.4                 | 8.8          | 10.8          | 10.6      | 0.5                 |
| G-2                           | 41.3   | 46.7         | 46.3      | 0.5                 | 5.5          | 11.0          | 10.6      | 0.3                 |
| G-1                           | 28.4   | 40.3         | 34.3      | 0.4                 | 1.2          | 7.6           | 4.4       | (0.5)               |
| TC                            | 37.0   | 50.3         | 50.0      | 0.2                 | 4.8          | 14.2          | 14.0      | 0.6                 |
| SS                            | 42.0   | 46.7         | 45.6      | 0.4                 | 11.0         | 16.7          | 15.4      | 0.3                 |
| LT                            | 49.7   | 45.6         | 48.6      | _                   | 10.4         | 7.8           | 9.7       | (0.4)               |
| PIA                           | 37.4   | 36.7         | 37.2      | 2.9                 | 4.2          | 3.7           | 4.0       | 0.5                 |
| Average/subtotal              | 45.3   | 46.0         | 45.8      | 0.4                 | 10.6         | 10.7          | 10.6      | 0.2                 |
| Average/total, all categories | 45.8   | 47.8         | 47.0      | 0.3                 | 9.5          | 10.2          | 9.9       | 0.3                 |

<sup>&</sup>lt;sup>a</sup> The average age and the average length of service of staff in the Deputy Secretary-General category is combined with that of the Under-Secretary-General category.

#### 3. Age, length of service and appointment type

43. Table 16 shows the average age and length of service for all staff by appointment type and category as at 31 December 2021. The data show an increase in the average length of service from 2020 to 2021 for staff with permanent or continuing and fixed-term appointments, but a reduction in the average length for staff who hold temporary appointments. This is particularly the case for staff in the General Service and related categories, which may be attributable to the closure of UNAMID and the reductions in DGACM.

Table 16 All staff of the Secretariat by appointment type, category, average age and average length of service as at 31 December 2021

(Population: 35,762)

|                           | Average age (ye | ears) | Average length o<br>(years) | f service | Number of | staff  |
|---------------------------|-----------------|-------|-----------------------------|-----------|-----------|--------|
| Appointment type/category | 2020            | 2021  | 2020                        | 2021      | 2020      | 2021   |
| Permanent/continuing      |                 |       |                             |           |           |        |
| D+                        | 56.4            | 56.5  | 18.4                        | 19.1      | 418       | 416    |
| P                         | 49.7            | 50.2  | 14.5                        | 15.2      | 4 829     | 4 669  |
| FS                        | 52.0            | 52.6  | 13.0                        | 14.1      | 1 771     | 1 609  |
| GS+                       | 52.1            | 52.7  | 20.3                        | 21.0      | 3 483     | 3 285  |
| Average/subtotal          | 51.2            | 51.7  | 16.3                        | 17.1      | 10 501    | 9 979  |
| Fixed-term                |                 |       |                             |           |           |        |
| D+                        | 56.3            | 56.4  | 5.0                         | 5.3       | 493       | 493    |
| P                         | 45.6            | 45.6  | 5.2                         | 5.5       | 6 055     | 6 304  |
| FS                        | 49.1            | 49.3  | 7.4                         | 7.9       | 1 525     | 1 454  |
| GS+                       | 44.1            | 44.5  | 8.6                         | 8.8       | 15 609    | 15 055 |
| Average/subtotal          | 45.1            | 45.3  | 7.6                         | 7.8       | 23 682    | 23 306 |

|                               | Average age (y | ears) | Average length o<br>(years) | f service | Number of staff |        |
|-------------------------------|----------------|-------|-----------------------------|-----------|-----------------|--------|
| Appointment type/category     | 2020           | 2021  | 2020                        | 2021      | 2020            | 2021   |
| Temporary                     |                |       |                             |           |                 |        |
| D+                            | 60.4           | 60.7  | 2.8                         | 2.7       | 43              | 34     |
| P                             | 45.6           | 45.2  | 1.3                         | 1.3       | 1 716           | 1 725  |
| FS                            | 46.3           | 45.9  | 0.9                         | 0.7       | 99              | 76     |
| GS+                           | 40.1           | 40.2  | 1.4                         | 0.9       | 786             | 642    |
| Average/subtotal              | 44.3           | 44.2  | 1.4                         | 1.2       | 2 644           | 2 477  |
| Average/total, all categories | 46.8           | 47.0  | 9.6                         | 9.9       | 36 827          | 35 762 |

#### 4. Forecast of retirements

44. Table 17 shows the forecast of retirements by category from 1 January 2022 to 31 December 2026 for all staff in the Secretariat, based on the mandatory age of separation of staff of 65 years.

Table 17
Forecast of retirements from 1 January 2022 to 31 December 2026 by category for all staff of the Secretariat as at 31 December 2021

(Population: 33,158<sup>a</sup>)

| Category | Average yearly number of staff<br>retirements 2022–2026<br>(if all retire at 65) | Number of staff in category | Retirements as a percentage of category |
|----------|--|-----------------------------|---|
| D        | 43   | 782                         | 5.5                                     |
| P        | 191  | 10 973                      | 1.7                                     |
| FS       | 68   | 3 063                       | 2.2                                     |
| GS+      | 257  | 18 340                      | 1.4                                     |
| Total    | 558  | 33 158                      | 1.7                                     |

<sup>&</sup>lt;sup>a</sup> Excluding Under-Secretaries-General, Assistant Secretaries-General and staff with temporary appointments.

45. Table 18 provides a detailed breakdown of the annual forecast retirements from 1 January 2022 to 31 December 2030 by category and gender, focusing on the population used for determining gender parity <sup>11</sup> (i.e. staff in the Professional and higher categories as well as staff in the Field Service category with permanent, continuing or fixed-term appointments). Under-Secretaries-General and Assistant Secretaries-General are excluded as they are not subject to the mandatory age of retirement. Table 18 highlights that the number of forecast retirements, by year, accelerates for all categories as well as for men and women over the period. However, more than two thirds of retirees are men and their absolute retirement numbers peak

22-25063 53/189

Small departments or entities – comprising 10 persons or less – are excluded from the target measurement approach outlined in the system-wide strategy on gender parity (www.un.org/gender/content/un-secretariat-gender-parity-dashboard). The present report captures the all-staff population across all entities as presented in table 8 and the corresponding table in the annex (table 1.D).

earlier than those of women. This is a result of the lower average age of women in the Secretariat.

Table 18
Yearly forecast of retirements from 1 January 2022 to 31 December 2031 for staff of the Secretariat in the Director, Professional and Field Service categories by gender

(Population: 4,209 as at 31 December 2021)

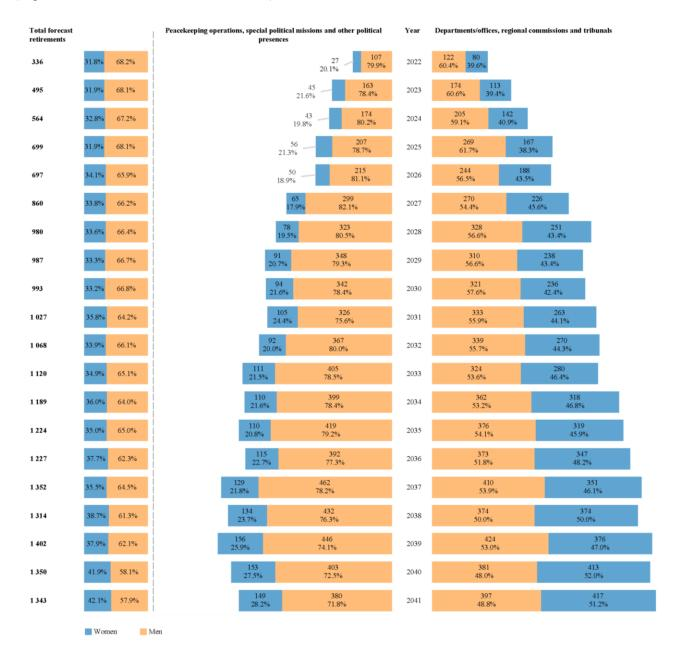
| Total, all staff | Men    | 135  | 207  | 209  | 393  | 390  | 324<br>469 | 388<br>555 | 376<br>540 | 395<br>585 | 336<br>524 | 2 940<br>4 209 |
|------------------|--------|------|------|------|------|------|------------|------------|------------|------------|------------|----------------|
| Total, gender    | Women  | 54   | 63   | 85   | 103  | 110  | 145        | 167        | 164        | 190        | 188        | 1 269          |
| Subtotal         |        | 35   | 60   | 64   | 85   | 96   | 123        | 121        | 146        | 151        | 134        | 1 015          |
|                  | Men    | 22   | 46   | 42   | 63   | 73   | 93         | 94         | 111        | 120        | 93         | 757            |
| Field Service    | Women  | 13   | 14   | 22   | 22   | 23   | 30         | 27         | 35         | 31         | 41         | 258            |
| Subtotal         |        | 128  | 169  | 190  | 257  | 238  | 315        | 359        | 347        | 378        | 350        | 2 731          |
|                  | Men    | 96   | 134  | 139  | 191  | 170  | 217        | 246        | 244        | 239        | 219        | 1 895          |
| Professional     | Women  | 32   | 35   | 51   | 66   | 68   | 98         | 113        | 103        | 139        | 131        | 836            |
| Subtotal         |        | 26   | 41   | 40   | 51   | 56   | 31         | 75         | 47         | 56         | 40         | 463            |
|                  | Men    | 17   | 27   | 28   | 36   | 37   | 14         | 48         | 21         | 36         | 24         | 288            |
| Director         | Women  | 9    | 14   | 12   | 15   | 19   | 17         | 27         | 26         | 20         | 16         | 175            |
| Category         | Gender | 2022 | 2023 | 2024 | 2025 | 2026 | 2027       | 2028       | 2029       | 2030       | 2031       | Total          |

<sup>&</sup>lt;sup>a</sup> Excluding Under-Secretaries-General, Assistant Secretaries-General and staff with temporary appointments.

46. Figure XIV provides information on retirements by gender for 2022 to 2041 for peacekeeping operations and special political missions and other political presences, and for departments/offices, regional commissions and tribunals. The extension to 2041 has been introduced to identify when retirements peak and to allow for long-range forecasting. The forecast annual increase in the number of staff retiring from the Secretariat continues to 2039. By 2041, 11,705 staff or 58 per cent of all current staff in departments/offices, regional commissions and tribunals will have retired – in other words, more than half of the staff population in these entities will change in the next 20 years. In peacekeeping operations and special political missions and other political presences, 8,522 staff are forecast to retire by 2041, which is 42.1 per cent of the total staff in these entities. As women account for only 36.0 per cent of all forecast retirements up to 2041, opportunities to increase gender parity remain, especially with regard to the composition of staff in peacekeeping operations and special political missions and other political presences.

Figure XIV
Yearly forecast of retirements from 1 January 2022 to 31 December 2041 for all staff of the Secretariat by entity group and gender

(Population: 20,227 as at 31 December 2021)



22-25063 55/189

### **III.** Staff movements

- 47. Section III provides a description of Secretariat movements, including appointments, separations, reassignments, promotions and transfers. Staff appointments, as presented in table 19, are defined for the purpose of the present report as the inflow of staff from external sources (i.e. through initial appointments and reappointments), for example, when staff have been appointed to the Secretariat for the first time, or when staff have had prior appointments but separated temporarily at some point and are reappointed.
- 48. For the purpose of interpreting the data, reassignments, promotions and transfers of staff already serving within the Organization are considered internal movements. The population used for reporting on staff appointments and separations, which was 33,872 as at 31 December 2021, includes only staff members administered in Umoja and is 1,890<sup>12</sup> staff members smaller than that reported in section II on the all-staff population (35,762). Table 19 provides a summary of staff movements.

Table 19 Summary of staff movements by gender from 1 January to 31 December 2021

| (Population: | 33,872) |
|--------------|---------|
|--------------|---------|

|                                | Women   | Percentage<br>of total | Men     | Percentage<br>of total | Total   |
|--------------------------------|---------|------------------------|---------|------------------------|---------|
| Balance as at 31 December 2020 | 13 340  | 38.9                   | 20 934  | 61.1                   | 34 274  |
| External movements             |         |                        |         |                        |         |
| Appointments <sup>a</sup>      | 2 342   | 54.4                   | 1 963   | 45.6                   | 4 305   |
| Separations $^b$               | (2 208) | 41.2                   | (3 149) | 58.8                   | (5 357) |
| Others <sup>c</sup>            | 250     | 38.5                   | 400     | 61.5                   | 650     |
| Balance as at 31 December 2021 | 13 724  | 40.5                   | 20 148  | 59.5                   | 33 872  |
| Internal movements             |         |                        |         |                        |         |
| $Promotions^d$                 | 649     | 55.7                   | 517     | 44.3                   | 1 166   |
| Transfers <sup>e</sup>         | 287     | 53.6                   | 248     | 46.4                   | 535     |
| Reassignments <sup>f</sup>     | 789     | 45.8                   | 933     | 54.2                   | 1 722   |

<sup>&</sup>lt;sup>a</sup> Including initial appointments and reappointments.

49. Table 20 shows the various types of separations accounting for the outflow of staff from the Organization. To better contextualize this data, the percentage change from 2020 is included for reference. The data indicate a 51.4 per cent increase in separations from 2020 to 2021, particularly for men, which was driven by an increased number of appointment expirations, mostly due to the closure of UNAMID, the gradual exits from MONUSCO, and retirements. In addition, the increase in

<sup>&</sup>lt;sup>b</sup> The movement of staff out of the Secretariat.

<sup>&</sup>lt;sup>c</sup> Net movements of staff other than appointments and separations, including movement to and return from special leave without pay and secondment to other organizations.

<sup>&</sup>lt;sup>d</sup> The movement of staff to a higher grade, except from the General Service and related categories to the Professional category, which is considered recruitment, pursuant to General Assembly resolution 55/258.

<sup>&</sup>lt;sup>e</sup> Lateral movements of staff involving two departments or offices at one or more duty stations.

f Based on the latest personnel action recorded in Umoja.

The 1,890 staff members of the Secretariat not included in the appointments and separations population are UNDP-administered staff of the Secretariat, including some senior staff who are not yet administered in Umoja.

agreed terminations was largely owing to the closure of UNAMID but was otherwise distributed among entities. While the data also show a change in the ratio of men who separated because of appointment expiration in 2021, they also reveal that a higher share of women were reappointed after their appointment expiration in 2021, which is a continuation of the retention trend also observed in the previous report (A/76/570 and A/76/570/Corr.1).

Table 20 Separations by type and gender from 1 January to 31 December 2021

(Population: 5,357)

|   | Number o | f staff sepa | rations |       | ige change<br>itions from | 20    | Percentag<br>separa |      |       | nber of sto<br>ppointmen | 00    |       | tage chang<br>pintments fr |       |
|---|----------|--------------|---------|-------|---------------------------|-------|---------------------|------|-------|--------------------------|-------|-------|----------------------------|-------|
| Type of separation                                    | Women    | Men          | Total   | Women | Men                       | Total | Women               | Men  | Women | Men                      | Total | Women | Men                        | Total |
| Appointment expiration                                | 1 492    | 2 054        | 3 546   | 13.9  | 89.5                      | 48.1  | 42.1                | 57.9 | 760   | 615                      | 1 375 | 13.3  | 28.9                       | 19.8  |
| Resignation   | 392      | 466          | 858     | 23.3  | 32.0                      | 27.9  | 45.7                | 54.3 | 75    | 91                       | 166   | 13.6  | 44.4                       | 28.7  |
| Retirement  | 132      | 231          | 363     | 407.7 | 327.8                     | 353.8 | 36.4                | 63.6 | 7     | 9                        | 16    | _     | _                          | _     |
| Agreed termination                                    | 47       | 93           | 140     | 113.6 | 304.3                     | 211.1 | 33.6                | 66.4 | _     | _                        | _     | _     | _                          | _     |
| Transfer to other organizations in the United Nations | 47       | 49           | 96      | 17.5  | 6.5                       | 11.6  | 49.0                | 51.0 | 1     |                          | 1     |       |                            |       |
| common system   |          |              |         |       |                           |       |                     |      | 1     | _                        | 1     | _     | _                          | _     |
| Other <sup>b</sup>                                    | 98       | 256          | 354     | 40.0  | 33.3                      | 35.1  | 27.7                | 72.3 | 7     | 6                        | 13    | 250.0 | 100.0                      | 160.0 |
| Total   | 2 208    | 3 149        | 5 357   | 23.6  | 79.7                      | 51.4  | 41.2                | 58.8 | 850   | 721                      | 1 571 | 15.0  | 32.8                       | 22.5  |

<sup>&</sup>lt;sup>a</sup> Defined as staff who separated between 1 January and 31 December 2021 and were reappointed within the same period.

50. Of the 858 staff members who resigned from the Secretariat during 2021 (see table 20), almost three quarters (73 per cent) were not reappointed as at 31 August 2022 (i.e. they did not rejoin the Secretariat within at least eight months of their resignation). For those 628 staff who resigned without returning, there were more men (55.3 per cent) than women (44.7 per cent). The largest regional group experiencing such resignations was Western European and other States, which accounted for 27 per cent of the staff population, but 46 per cent of such resignations.

51. Resignations occurred predominantly in two age groups: from 35 to 44 years and from 60 to 64 years. The first age group also corresponded to the levels experiencing the largest number of resignations in the Professional and higher categories: the P-3 and P-4 levels. It is important to note that the number of staff at the P-3 and P-4 levels are also the largest subset of staff in the Professional and higher categories. It is notable that staff from the Western European and other States group had a disproportionally higher rate of resignation at the P-3 level. Resignations in the age group 60–64 may be attributable to staff who chose early retirement. The resignation rate of staff members at the P-2 level was disproportionally higher than their representation in the Secretariat, with more than half of them holding a fixed-term appointment and belonging to the Western European and other States group. Almost half (47.2 per cent) of the resignations at the P-2 level were Junior Professional Officers and 11.3 per cent were members of the young professionals programme, and were equally from the Asia-Pacific, Eastern European and Western European and other States groups. In the General Service and related categories, staff

22-25063 57/189

<sup>&</sup>lt;sup>b</sup> Including death and separation for health reasons.

at the G-5 level accounted for a disproportionally large share of resignations. The resignations of staff at the G-5 level were partially driven by MONUSCO, MINUSMA and UNEP and were in the age groups of 35 to 44. A further breakdown of resignations by age and level is shown in table 24.

52. To complete the detailed view of the outflow of staff from the Organization, table 21 shows the historical trend of retirements by category, gender and average age for all staff of the Secretariat from 1 January 2017 to 31 December 2021. Although a relative decline in the number of staff retiring has been observed since 31 December 2017, the Organization saw a significant increase in the number of retirements from 2020 to 2021. The increase was driven by women and men in all categories, but particularly those in the General Service and related categories. The forecast of future retirements as shown in figure XIV indicates that the rate of retirements is forecast to remain relatively stable in 2022. Looking ahead, the Organization can expect to see significant increases in retirements beginning in 2023, with forecast retirements doubling by 2030 and peaking in 2039. The forecast acceleration of retirements is attributable to the average age of staff in the Organization and the implementation of General Assembly resolution 70/244, which raised the mandatory age of separation for staff recruited before 1 January 2014 to 65 years.

Table 21
Retirements by category, gender and average age from 1 January 2017 to 31 December 2021

|          |       |     | ry 2017<br>nber 20 |                |       |     | y 2018<br>nber 20 |                |       |     | y 2019<br>ber 20 |                |       |     | y 2020 to<br>ber 202 |                |       |     | ry 2021 t<br>mber 202 |                |
|----------|-------|-----|--------------------|----------------|-------|-----|-------------------|----------------|-------|-----|------------------|----------------|-------|-----|----------------------|----------------|-------|-----|-----------------------|----------------|
| Category | Women | Men | Total              | Average<br>age | Women | Men |                   | Average<br>age | Women | Men |                  | Average<br>age | Women | Men | Total                | Average<br>age | Women | Men | Total                 | Average<br>age |
| D+       | 13    | 29  | 42                 | 62.0           | 5     | 11  | 16                | 63.4           | 4     | 7   | 11               | 63.4           | 2     | 10  | 12                   | 63.8           | 11    | 24  | 35                    | 64.2           |
| P        | 53    | 120 | 173                | 61.7           | 9     | 27  | 36                | 61.5           | 7     | 16  | 23               | 62.3           | 10    | 17  | 27                   | 63.1           | 36    | 92  | 128                   | 64.3           |
| FS       | 21    | 49  | 70                 | 61.9           | 5     | 17  | 22                | 61.9           | 5     | 6   | 11               | 62.4           | 4     | 14  | 18                   | 62.8           | 13    | 35  | 48                    | 64.0           |
| GS+      | 105   | 126 | 231                | 61.5           | 29    | 37  | 66                | 61.0           | 17    | 16  | 33               | 62.6           | 10    | 13  | 23                   | 62.3           | 71    | 79  | 150                   | 64.4           |
| Total    | 192   | 324 | 516                | 61.7           | 48    | 92  | 140               | 61.6           | 33    | 45  | 78               | 62.6           | 26    | 54  | 80                   | 62.9           | 132   | 231 | 363                   | 64.3           |

<sup>&</sup>lt;sup>a</sup> See A/73/79.

#### A. Entity

#### **Appointments and separations**

53. Table 22 shows the appointments and separations in the 10 entities with the largest number of appointments in departments/offices, regional commissions and tribunals, and in peacekeeping operations and special political missions and other political presences. In order to better contextualize this data, the percentage change from 2020 is also included with the totals. A notable increase was observed in the change in appointments and separations of staff in DGC. During the period from 2020 to 2021, DGC had an increase of 29 initial appointments and 18 reappointments during the period. It also had an increase of 13 retirements and 33 separations owing to termination. In field operations, the transition plan of MONUSCO resulted in an increase in the percentage change in separations in RSCE, and MINUSCA saw an increase in separations in 2021 compared with 2020, with half of the separations occurring at the P-3 and P-4 levels.

<sup>&</sup>lt;sup>b</sup> See A/74/82.

<sup>&</sup>lt;sup>c</sup> See A/75/591.

<sup>&</sup>lt;sup>d</sup> See A/76/570.

Table 22
Appointments and separations from 1 January to 31 December 2021 in the 10 entities with the largest number of appointments in departments/ offices, regional commissions and tribunals, and in peacekeeping operations and special political missions and other political presences

(Population: 33,872)

|  |       | App   | ointment | \$                                     |        | entage cha<br>atments fro |         |       | Sepa  | rations <sup>a</sup> |                                       |        | ntage cha<br>ations fro |         |
|--|-------|-------|----------|--|--------|---------------------------|---------|-------|-------|----------------------|---------------------------------------|--------|-------------------------|---------|
| Entity   | Women | Men   | Total    | Percentage<br>of total<br>appointments | Women  | Men                       | Total   | Women | Men   | Total                | Percentage<br>of total<br>separations | Women  | Men                     | Total   |
| Departments/offices, regional commissions and tribunals                              |       |       |          |  |        |                           |         |       |       |                      |                                       |        |                         |         |
| DGACM  | 419   | 235   | 654      | 15.2                                   | 50.7   | 21.1                      | 38.6    | 407   | 257   | 664                  | 12.4                                  | (3.3)  | (6.2)                   | (4.5)   |
| OHCHR  | 180   | 133   | 313      | 7.3                                    | 9.8    | 44.6                      | 22.3    | 137   | 110   | 247                  | 4.6                                   | (9.9)  | 22.2                    | 2.1     |
| RCS  | 114   | 90    | 204      | 4.7                                    | 32.6   | (5.3)                     | 12.7    | 55    | 30    | 85                   | 1.6                                   | 205.6  | 130.8                   | 174.2   |
| UNEP   | 117   | 61    | 178      | 4.1                                    | 82.8   | 48.8                      | 69.5    | 102   | 66    | 168                  | 3.1                                   | 52.2   | 69.2                    | 58.5    |
| OCHA   | 97    | 54    | 151      | 3.5                                    | _      | (34.1)                    | (15.6)  | 89    | 78    | 167                  | 3.1                                   | 7.2    | (9.3)                   | (1.2)   |
| DESA   | 85    | 58    | 143      | 3.3                                    | 3.7    | 16.0                      | 8.3     | 94    | 53    | 147                  | 2.7                                   | 59.3   | 43.2                    | 53.1    |
| DPO  | 53    | 67    | 120      | 2.8                                    | 12.8   | (16.3)                    | (5.5)   | 46    | 67    | 113                  | 2.1                                   | 15.0   | _                       | 5.6     |
| UNODC  | 65    | 55    | 120      | 2.8                                    | (25.3) | 31.0                      | (7.0)   | 44    | 32    | 76                   | 1.4                                   | 7.3    | (15.8)                  | (3.8)   |
| DGC  | 75    | 38    | 113      | 2.6                                    | 127.3  | 31.0                      | 82.3    | 79    | 50    | 129                  | 2.4                                   | 92.7   | 51.5                    | 74.3    |
| DOS  | 59    | 49    | 108      | 2.5                                    | 25.5   | 157.9                     | 63.6    | 42    | 40    | 82                   | 1.5                                   | (8.7)  | 17.6                    | 2.5     |
| Other <sup>b</sup>   | 656   | 493   | 1 149    | 26.7                                   | _      | _                         | _       | 555   | 564   | 1 119                | 20.9                                  | _      | _                       | _       |
| Subtotal   | 1 920 | 1 333 | 3 253    | 75.6                                   | 31.4   | 16.5                      | 24.9    | 1 650 | 1 347 | 2 997                | 56                                    | 10.5   | 13.2                    | 11.7    |
| Peacekeeping operations and special political missions and other political presences |       |       |          |  |        |                           |         |       |       |                      |                                       |        |                         |         |
| MINUSMA  | 58    | 96    | 154      | 3.6                                    | 20.8   | 14.3                      | 16.7    | 40    | 77    | 117                  | 2.2                                   | 5.3    | 8.5                     | 7.3     |
| MONUSCO  | 45    | 87    | 132      | 3.1                                    | 40.6   | 29.9                      | 33.3    | 66    | 155   | 221                  | 4.1                                   | 106.3  | 72.2                    | 81.1    |
| UNITAMS  | 31    | 58    | 89       | 2.1                                    | 933.3  | 2 800.0                   | 1 680.0 | 5     | 14    | 19                   | 0.4                                   | _      | 1 300.0                 | 1 800.0 |
| UNMISS   | 33    | 49    | 82       | 1.9                                    | 57.1   | 28.9                      | 39.0    | 23    | 67    | 90                   | 1.7                                   | (20.7) | 36.7                    | 15.4    |
| UNMHA  | 10    | 55    | 65       | 1.5                                    | 233.3  | 1 000.0                   | 712.5   | 4     | 42    | 46                   | 0.9                                   | _      | 1 300.0                 | 557.1   |
| MINUSCA  | 19    | 46    | 65       | 1.5                                    | (20.8) | (2.1)                     | (8.5)   | 29    | 78    | 107                  | 2.0                                   | 61.1   | 160.0                   | 122.9   |
| UNITAD   | 30    | 21    | 51       | 1.2                                    | 25.0   | (27.6)                    | (3.8)   | 12    | 16    | 28                   | 0.5                                   | 71.4   | 77.8                    | 75.0    |
| RSCE   | 28    | 13    | 41       | 1.0                                    | 600.0  | 160.0                     | 355.6   | 24    | 14    | 38                   | 0.7                                   | 380.0  | 75.0                    | 192.3   |
| UNVMC  | 17    | 20    | 37       | 0.9                                    | 54.5   | 122.2                     | 85.0    | 16    | 20    | 36                   | 0.7                                   | 45.5   | 66.7                    | 56.5    |

|           |       | Appe  | ointment. | s                                      |       | ntage chan<br>tments fron |       |       | Sepa  | rations <sup>a</sup> |                                       |        | ntage char<br>utions from |       |
|-----------|-------|-------|-----------|--|-------|---------------------------|-------|-------|-------|----------------------|---------------------------------------|--------|---------------------------|-------|
| Entity    | Women | Men   | Total     | Percentage<br>of total<br>appointments | Women | Men                       | Total | Women | Men   | Total                | Percentage<br>of total<br>separations | Women  | Men                       | Total |
| UNSMIL    | 8     | 27    | 35        | 0.8                                    | 300.0 | 125.0                     | 150.0 | 4     | 35    | 39                   | 0.7                                   | (33.3) | 105.9                     | 69.6  |
| $Other^b$ | 143   | 158   | 301       | 7.0                                    | _     | _                         | _     | 335   | 1 284 | 1 619                | 30.2                                  | _      | _                         | _     |
| Subtotal  | 422   | 630   | 1 052     | 24.4                                   | 46.5  | 31.5                      | 37.2  | 558   | 1 802 | 2 360                | 44.1                                  | 90.4   | 220.6                     | 176.0 |
| Total     | 2 342 | 1 963 | 4 305     | 100.0                                  | 33.9  | 20.9                      | 27.7  | 2 208 | 3 149 | 5 357                | 100.0                                 | 23.6   | 79.7                      | 51.4  |

The figures for separations include all types of separations, including retirements.
 The percentage change from 2020 is not provided for "Other" because the composition of entities in 2020 differs from that in 2021.

# **B.** Category

#### Appointments and separations

- 54. Table 23 shows information on appointments and separations, including resignations by category and gender. To better contextualize this data, the percentage difference from 2020 has been included for the totals of each category and each type of movement. Overall, comparing the appointments and separations in table 23 with the previous year, there was a notable increase in overall numbers of appointments and separations in the Secretariat. The inflow of appointments, which is defined as initial appointments and reappointments, increased in 2021 by 933 (27.7 per cent). The outflow of staff through separations, which covers all types of separations captured in Umoja, including retirements, increased by 1,819 (51.4 per cent) during 2021.
- 55. The increase of appointments in 2021 may be attributable to an increase in hiring following the lifting of the temporary suspension of hiring for all regular budget vacant positions during 2020, as well as the use of effective measures to address the impact of the COVID-19 pandemic. In the Professional and higher categories, there was an increase of 416 appointments (17.9 per cent) and an increase of 460 separations (21.3 per cent) in 2021 compared with the same period in 2020.
- 56. At the Under-Secretary-General to P-5 levels, the total number of separations during 2021 was 371, including 108 retirements (29.1 per cent) as part of the total separations pool. With regard to separations other than retirements at the Under-Secretary-General to P-5 levels, they were spread across all of the entities affected, with no single particular entity driving the 136 separations. Peacekeeping operations had 127 separations other than retirements (43.8 per cent) at the Under-Secretary-General to P-5 level, attributable to UNAMID, MONUSCO, MINUSCA and MINUSMA.
- 57. At the P-1 to P-4 levels, there were 1,639 separations in total, of which 1,522 (92.9 per cent) were due to all types of separations other than retirements, and 117 (7.1 per cent) were due to retirements. Most separations other than retirements occurred in OHCHR (192 separations), OCHA (136 separations) and DESA (117 separations, mainly owing to the expirations of appointments for Junior Professional Officers), and in UNAMID (101 separations). Collectively, these four entities accounted for 35.9 per cent of the 1,522 separations that did not result from retirements.
- 58. In the Field Service category, there was an increase of 206 separations (115.1 per cent), which were the most prevalent at the FS-4 and FS-5 levels. The increase of separations at the FS-4 and FS-5 levels was attributable to UNAMID, MONUSCO and MINUSMA.
- 59. In the General Service and related categories, there were 2,349 types of separations, including retirements, which accounted for 43.8 per cent of total separations as shown in table 23. Of the 2,349 separations in the General Service and related categories, the largest share of the separations were from UNAMID, which made UNAMID the main driver of separations during the reporting period.

22-25063 **61/189** 

Table 23
Appointments, separations and resignations by category, grade and gender from 1 January to 31 December 2021
(Population: 33,827)

| _                           | Ap    | pointments | 5     |        | entage char<br>atments from |        | S     | eparations | а     |         | entage char<br>ations from |        | Re    | esignations |       |         | entage char<br>ations fron |        |
|-----------------------------|-------|------------|-------|--------|-----------------------------|--------|-------|------------|-------|---------|----------------------------|--------|-------|-------------|-------|---------|----------------------------|--------|
| Category/grade              | Women | Men        | Total | Women  | Men                         | Total  | Women | Men        | Total | Women   | Men                        | Total  | Women | Men         | Total | Women   | Men                        | Tota   |
| Professional and higher     |       |            |       |        |                             |        |       |            |       |         |                            |        |       |             |       |         |                            |        |
| USG                         | 4     | 12         | 16    | (33.3) | 500.0                       | 100.0  | 4     | 12         | 16    | 300.0   | 100.0                      | 128.6  | _     | 4           | 4     | _       | 300.0                      | 300.0  |
| ASG                         | 5     | 9          | 14    | 25.0   | 80.0                        | 55.6   | 10    | 16         | 26    | 25.0    | 100.0                      | 62.5   | 1     | 4           | 5     | _       | 300.0                      | 150.0  |
| D-2                         | 13    | 15         | 28    | 160.0  | 15.4                        | 55.6   | 15    | 23         | 38    | 15.4    | 35.3                       | 26.7   | 1     | 5           | 6     | (85.7)  | 66.7                       | (40.0  |
| D-1                         | 29    | 14         | 43    | 38.1   | (30.0)                      | 4.9    | 33    | 63         | 96    | 83.3    | 50.0                       | 60.0   | 9     | 14          | 23    | 350.0   | 180.0                      | 228.6  |
| P-5                         | 47    | 68         | 115   | (27.7) | (27.7)                      | (27.7) | 60    | 135        | 195   | 36.4    | 48.4                       | 44.4   | 12    | 21          | 33    | (7.7)   | (12.5)                     | (10.8  |
| P-4                         | 207   | 205        | 412   | 3.0    | (12.4)                      | (5.3)  | 184   | 304        | 488   | 5.1     | 30.5                       | 19.6   | 35    | 59          | 94    | (25.5)  | 28.3                       | 1.     |
| P-3                         | 532   | 429        | 961   | 28.8   | 24.7                        | 26.9   | 389   | 408        | 797   | 13.1    | 36.9                       | 24.1   | 60    | 55          | 115   | (9.1)   | 22.2                       | 3.0    |
| P-2                         | 262   | 171        | 433   | 29.7   | 18.8                        | 25.1   | 206   | 133        | 339   | 35.5    | 41.5                       | 37.8   | 57    | 25          | 82    | 111.1   | 47.1                       | 86.4   |
| P-1                         | 17    | 7          | 24    | 54.5   | 75.0                        | 60.0   | 13    | 2          | 15    | 30.0    | 100.0                      | 36.4   | 1     | _           | 1     | (50.0)  | _                          | (50.0  |
| INT                         | 286   | 143        | 429   | 42.3   | 1.4                         | 25.4   | 235   | 131        | 366   | 7.8     | (4.4)                      | 3.1    | 1     | 6           | 7     | _       | (14.3)                     | -      |
| R                           | 2     | 10         | 12    | (33.3) | (47.4)                      | (45.5) | 3     | 10         | 13    | (62.5)  | (54.5)                     | (56.7) | _     | _           | _     | (100.0) | _                          | (100.0 |
| T                           | 146   | 103        | 249   | 65.9   | 28.8                        | 48.2   | 139   | 95         | 234   | 11.2    | (3.1)                      | 4.9    | 1     | 3           | 4     | (80.0)  | 200.0                      | (33.3  |
| Subtotal                    | 1 550 | 1 186      | 2 736 | 27.0   | 7.8                         | 17.9   | 1 291 | 1 332      | 2 623 | 15.7    | 27.2                       | 21.3   | 178   | 196         | 374   | 4.1     | 30.7                       | 16.5   |
| Field Service               |       |            |       |        |                             |        |       |            |       |         |                            |        |       |             |       |         |                            |        |
| FS-7                        | _     | _          | _     | _      | _                           | _      | _     | 3          | 3     | (100.0) | 200.0                      | 50.0   | _     | _           | _     | _       | _                          | -      |
| FS-6                        | 7     | 9          | 16    | 133.3  | 12.5                        | 45.5   | 5     | 30         | 35    | (58.3)  | 7.1                        | (12.5) | 1     | 9           | 10    | (75.0)  | 12.5                       | (16.7  |
| FS-5                        | 24    | 36         | 60    | 14.3   | 140.0                       | 66.7   | 43    | 128        | 171   | 168.8   | 287.9                      | 249.0  | 11    | 21          | 32    | 83.3    | 250.0                      | 166.7  |
| FS-4                        | 25    | 42         | 67    | 8.7    | (6.7)                       | (1.5)  | 56    | 118        | 174   | 100.0   | 100.0                      | 100.0  | 2     | 17          | 19    | (60.0)  | 30.8                       | 5.0    |
| FS-3                        | _     | _          | _     | _      | _                           | _      | _     | 2          | 2     | (100.0) | _                          | 100.0  | _     | _           | _     | _       | _                          | -      |
| Subtotal                    | 56    | 87         | 143   | 19.1   | 27.9                        | 24.3   | 104   | 281        | 385   | 79.3    | 132.2                      | 115.1  | 14    | 47          | 61    | (6.7)   | 74.1                       | 45.2   |
| General Service and related |       |            |       |        |                             |        |       |            |       |         |                            |        |       |             |       |         |                            |        |
| NPO-D                       | 5     | 11         | 16    | _      | _                           | _      | 3     | 5          | 8     | 200.0   | 25.0                       | 60.0   | 1     | 4           | 5     | _       | _                          | 400.0  |
| NPO-C                       | 44    | 50         | 94    | 388.9  | 163.2                       | 235.7  | 28    | 34         | 62    | 366.7   | 183.3                      | 244.4  | 10    | 11          | 21    | 900.0   | 175.0                      | 320.0  |

|                | Ap    | pointments | ï     |        | ntage chan<br>tments fron |        | S     | eparations | a     |        | entage char<br>ations from |        | Re    | esignations |       |         | entage char<br>ations fron |         |
|----------------|-------|------------|-------|--------|---------------------------|--------|-------|------------|-------|--------|----------------------------|--------|-------|-------------|-------|---------|----------------------------|---------|
| Category/grade | Women | Men        | Total | Women  | Men                       | Total  | Women | Men        | Total | Women  | Men                        | Total  | Women | Men         | Total | Women   | Men                        | Total   |
| NPO-B          | 43    | 65         | 108   | 72.0   | 103.1                     | 89.5   | 48    | 90         | 138   | 242.9  | 190.3                      | 206.7  | 9     | 9           | 18    | 12.5    | (25.0)                     | (10.0)  |
| NPO-A          | 8     | 31         | 39    | (11.1) | 210.0                     | 105.3  | 9     | 23         | 32    | 28.6   | 4.5                        | 10.3   | 3     | 1           | 4     | 50.0    | (88.9)                     | (63.6)  |
| G-7            | 16    | 10         | 26    | 300.0  | 150.0                     | 225.0  | 37    | 25         | 62    | 54.2   | 108.3                      | 72.2   | 12    | 7           | 19    | 50.0    | 16.7                       | 35.7    |
| G-6            | 131   | 77         | 208   | 89.9   | 108.1                     | 96.2   | 144   | 100        | 244   | 33.3   | 66.7                       | 45.2   | 39    | 37          | 76    | 11.4    | 32.1                       | 20.6    |
| G-5            | 233   | 178        | 411   | 50.3   | 32.8                      | 42.2   | 235   | 296        | 531   | 33.5   | 117.6                      | 70.2   | 77    | 76          | 153   | 92.5    | 61.7                       | 75.9    |
| G-4            | 169   | 139        | 308   | 15.8   | 16.8                      | 16.2   | 175   | 393        | 568   | 13.6   | 156.9                      | 85.0   | 33    | 44          | 77    | 13.8    | 7.3                        | 10.0    |
| G-3            | 43    | 74         | 117   | 48.3   | 21.3                      | 30.0   | 70    | 300        | 370   | 25.0   | 289.6                      | 178.2  | 6     | 14          | 20    | 50.0    | (26.3)                     | (13.0)  |
| G-2            | 21    | 40         | 61    | 23.5   | 42.9                      | 35.6   | 42    | 232        | 274   | 27.3   | 321.8                      | 211.4  | 7     | 6           | 13    | 133.3   | 100.0                      | 116.7   |
| G-1            | 11    | 4          | 15    | (8.3)  | (42.9)                    | (21.1) | 10    | 11         | 21    | (56.5) | 22.2                       | (34.4) | _     | _           | _     | (100.0) | _                          | (100.0) |
| TC             | 1     | 2          | 3     | _      | (33.3)                    | _      | _     | 4          | 4     | _      | (33.3)                     | (33.3) | _     | 3           | 3     | _       | (25.0)                     | (25.0)  |
| SS             | 1     | 5          | 6     | _      | _                         | _      | 1     | 19         | 20    | (50.0) | 216.7                      | 150.0  | 1     | 11          | 12    | _       | 266.7                      | 300.0   |
| LT             | 3     | 1          | 4     | 50.0   | _                         | 100.0  | 3     | _          | 3     | _      | _                          | _      | 1     | _           | 1     | _       | _                          | _       |
| PIA            | 7     | 3          | 10    | 40.0   | 200.0                     | 66.7   | 8     | 4          | 12    | 60.0   | 300.0                      | 100.0  | 1     | _           | 1     | _       | _                          | _       |
| Subtotal       | 736   | 690        | 1 426 | 52.7   | 51.6                      | 52.2   | 813   | 1 536      | 2 349 | 32.8   | 163.0                      | 96.4   | 200   | 223         | 423   | 51.5    | 26.7                       | 37.3    |
| Total          | 2 342 | 1 963      | 4 305 | 33.9   | 20.9                      | 27.7   | 2 208 | 3 149      | 5 357 | 23.6   | 79.7                       | 51.4   | 392   | 466         | 858   | 23.3    | 32.0                       | 27.9    |

<sup>&</sup>lt;sup>a</sup> The figures for separations include all types of separations, including resignations and retirements.

60. In section VIII of its resolution 57/305, the General Assembly approved the proposal of the Secretary-General on the placement of staff members serving in the Executive Office of the Secretary-General (see A/56/816) and requested him to report on the implementation of the procedure. During the period from 1 January to 31 December 2021, no staff members were transferred from the Executive Office of the Secretary-General to a post in another department at the same level in the Professional and higher categories.

#### C. Gender

61. To facilitate the interpretation of workforce data on the outflow of staff, as well as its impact on human resources imperatives, gender-disaggregated details on resignations are presented below. Table 24 considers the proportion of resignations comparable to the proportion of staff count by category, grade and gender for the Professional and higher categories and the Field Service category as at 31 December 2021. The table highlights resignations as a subset of separations, and shows that the overall share of resignations was almost half among women and men in the Professional and higher categories. In contrast, more men resigned in the Field Service category, as more than 70 per cent of staff in this category were men. From 2020 to 2021, there were no resignations of women at the D-2 level. The highest proportion of overall resignations by grade in the Professional and higher categories was at the P-3 and P-4 levels, and in the Field Service category at the FS-5 level, which continues the pattern of previous years. Overall, when comparing the current reporting period ending 31 December 2021 with the period ending 31 December 2020, the Organization experienced an increase in the number of resignations, from a total of 258 resignations in 2020 to 332 resignations in 2021.

Table 24
Resignations as a subset of separations of all staff of the Secretariat by category, grade and gender from 1 January to 31 December 2021
(Population: 14,818<sup>a</sup>)

|                |        |            |             | Resign | ations     |             |             |       |        |            | Staff  | count      |             |        |
|----------------|--------|------------|-------------|--------|------------|-------------|-------------|-------|--------|------------|--------|------------|-------------|--------|
|                |        | Women      |             |        | Men        |             |             |       | Wo     | men        | M      | len        |             |        |
| Category/grade | Number | Percentage | Average age | Number | Percentage | Average age | Average age | Total | Number | Percentage | Number | Percentage | Average age | Total  |
| D-2            | _      | _          | _           | 3      | 100.0      | 60.0        | 60.0        | 3     | 77     | 41.0       | 111    | 59.0       | 55.9        | 188    |
| D-1            | 8      | 40.0       | 59.1        | 12     | 60.0       | 55.4        | 56.9        | 20    | 254    | 42.8       | 340    | 57.2       | 54.5        | 594    |
| P-5            | 12     | 37.5       | 56.6        | 20     | 62.5       | 55.2        | 55.7        | 32    | 777    | 41.8       | 1 082  | 58.2       | 51.6        | 1 859  |
| P-4            | 27     | 32.9       | 47.5        | 55     | 67.1       | 50.4        | 49.5        | 82    | 1 788  | 44.1       | 2 269  | 55.9       | 48.0        | 4 057  |
| P-3            | 40     | 53.3       | 40.2        | 35     | 46.7       | 48.1        | 43.9        | 75    | 1 884  | 47.3       | 2 103  | 52.7       | 43.5        | 3 987  |
| P-2            | 47     | 75.8       | 33.5        | 15     | 24.2       | 34.9        | 33.8        | 62    | 593    | 55.9       | 468    | 44.1       | 36.0        | 1 061  |
| P-1            | _      | _          | _           | _      | _          | _           | _           | _     | 4      | 44.4       | 5      | 55.6       | 26.0        | 9      |
| Subtotal       | 134    | 48.9       | 41.9        | 140    | 51.1       | 49.5        | 45.8        | 274   | 5 377  | 45.7       | 6 378  | 54.3       | 46.0        | 11 755 |
| FS-7           | _      | _          | _           | _      | _          | _           | _           | _     | 4      | 12.5       | 28     | 87.5       | 48.0        | 32     |
| FS-6           | 1      | 10.0       | 61.0        | 9      | 90.0       | 59.0        | 59.2        | 10    | 94     | 22.5       | 323    | 77.5       | 50.0        | 417    |
| FS-5           | 10     | 33.3       | 52.5        | 20     | 66.7       | 56.5        | 55.1        | 30    | 461    | 31.6       | 997    | 68.4       | 50.8        | 1 458  |
| FS-4           | 1      | 5.6        | 51.0        | 17     | 94.4       | 52.2        | 52.1        | 18    | 305    | 26.6       | 842    | 73.4       | 49.7        | 1 147  |
| FS-3           | _      | _          | _           | -      | _          | _           | _           | _     | 2      | 22.2       | 7      | 77.8       | 52.0        | 9      |
| Subtotal       | 12     | 20.7       | 53.1        | 46     | 79.3       | 55.4        | 54.9        | 58    | 866    | 28.3       | 2 197  | 71.7       | 50.3        | 3 063  |
| Total          | 146    | 44.0       | 42.8        | 186    | 56.0       | 50.9        | 47.4        | 332   | 6 243  | 42.1       | 8 575  | 57.9       | 46.6        | 14 818 |

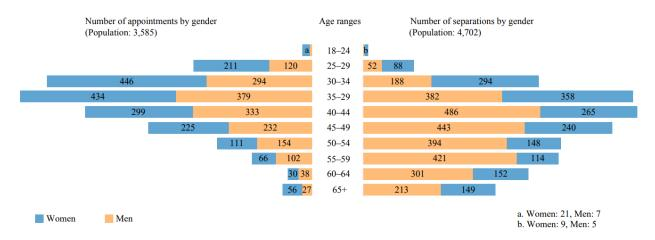
<sup>&</sup>lt;sup>a</sup> The population excludes Under-Secretaries-General and Assistant Secretaries-General and staff with temporary appointments.

# D. Age

#### Appointments and separations

- 62. Figure XV shows that most appointed staff were in the 35–39 age group and separated staff were mostly in the 40–44 age group. More women than men are appointed at a younger age, with a turning point observed at the 40–44 age group, when men start to be appointed at higher rates.
- 63. For the period from 1 January to 31 December 2021, the average age of staff of the Secretariat at the time of resignation was 50.9 years, as shown in table 24.

Figure XV Distribution of appointments and separations by age from 1 January to 31 December 2021 (Population: 8,287<sup>a</sup>)



<sup>&</sup>lt;sup>a</sup> Excluding Under-Secretaries-General, Assistant Secretaries-General, interpreters, revisers and translators.

# IV. Staff subject to the system of desirable ranges

- 64. As at 31 December 2021, there were 3,116 Secretariat staff with geographical status pursuant to paragraph 66 of General Assembly resolution 65/247, in which the Assembly decided that staff members should retain geographical status only when serving against a post subject to geographical distribution, except those recruited under the young professionals programme. <sup>13</sup>
- 65. The representation of Member States falls into four groups: unrepresented, underrepresented, within range and overrepresented. A Member State is considered "unrepresented" when not a single one of its nationals, after having gone through the established selection process, is serving in a post subject to geographical distribution. It is "underrepresented" when the number of its nationals appointed to such posts is greater than zero but below the lower limit of the desirable range; it is "within range"

**66/189** 22-25063

\_

The number of posts subject to geographical distribution was 3,693 (see General Assembly resolution 65/247, para. 67). The difference between the number of posts subject to geographical distribution (3,693) and the number of staff with geographical status serving against a geographical post (3,033) is accounted for by 416 posts that are vacant, 200 posts that are temporarily encumbered by staff without geographical status and 44 personnel with limited appointments. In addition, the total number of staff with geographical status (3,116) includes 51 staff in the young professionals programme serving against non-geographical posts.

when the number of its nationals appointed to such posts is between the lower and upper limits of the desirable range; and it is "overrepresented" when the number of its nationals appointed to such posts exceeds the upper limit of the desirable range.

66. The representation of Member States under the system of desirable ranges over the past five reporting periods is shown in table 25. Table 26 shows the representation status of individual Member States as at 31 December 2021, as well as the representation status as at 31 December 2020 if it is different from that as at 31 December 2021. Table 2.A (see annex) provides a detailed breakdown of Secretariat staff with geographical status by nationality, grade and gender, including information on appointments, separations and balances, as at 31 December 2020 and 31 December 2021. Table 2.C (see annex) provides a breakdown of staff in posts with special language requirements by nationality, grade and gender, including appointments and separations.

Table 25
Representation of Member States under the system of desirable ranges as at 31 December for 2017 to 2021

(Population: 193 Member States)

| Year          | Unrepresented | Underrepresented | Within range | Overrepresented |
|---------------|---------------|------------------|--------------|-----------------|
| December 2017 | 19            | 44               | 103          | 27              |
| December 2018 | 21            | 40               | 105          | 27              |
| December 2019 | 22            | 34               | 108          | 29              |
| December 2020 | 20            | 37               | 109          | 27              |
| December 2021 | 21            | 36               | 106          | 30              |

Table 26
Representation status of Member States under the system of desirable ranges as at 31 December 2021
(Population: 193 Member States)

| Unrepresented (21 Member States)           |                                      |                                  |
|--|--------------------------------------|----------------------------------|
| Andorra                                    | Kiribati                             | Qatar                            |
| Angola                                     | Lao People's Democratic Republic     | Saint Lucia                      |
| Antigua and Barbuda (December 2020: under) | Liechtenstein (December 2020: under) | Sao Tome and Principe            |
| Belize                                     | Marshall Islands                     | Timor-Leste                      |
| Brunei Darussalam                          | Monaco                               | Tuvalu                           |
| Democratic People's Republic of            | Nauru                                | United Arab Emirates             |
| Korea                                      |                                      |                                  |
| Dominica (December 2020: under)            | Palau                                | Vanuatu                          |
| Underrepresented (36 Member State          | s)                                   |                                  |
| Afghanistan                                | Haiti (December 2020: within)        | Papua New Guinea                 |
| Bahrain                                    | Israel (December 2020: within)       | Republic of Korea                |
| Cabo Verde                                 | Japan                                | Saint Vincent and the Grenadines |
| Cambodia                                   | Kuwait                               | San Marino                       |
| China                                      | Lesotho                              | Saudi Arabia                     |
| Comoros                                    | Liberia                              | Solomon Islands                  |
| Cuba                                       | Libya (December 2020: un)            | Somalia (December 2020: within)  |
| Djibouti                                   | Luxembourg                           | South Sudan                      |

22-25063 **67/189** 

| A////580                             |                                     |   |  |  |  |  |
|--------------------------------------|-------------------------------------|---|--|--|--|--|
| Equatorial Guinea (December 2020: ur | n) Micronesia (Federated States of) | Türkiye (December 2020: within)           |  |  |  |  |
| Gabon                                | Namibia                             | Turkmenistan                              |  |  |  |  |
| Grenada                              | Norway                              | United States of America                  |  |  |  |  |
| Guinea-Bissau                        | Oman                                | Venezuela (Bolivarian Republic of)        |  |  |  |  |
| Within range (106 Member States)     |                                     |   |  |  |  |  |
| Albania                              | Germany (December 2020: over)       | Pakistan                                  |  |  |  |  |
| Algeria                              | Ghana                               | Panama                                    |  |  |  |  |
| Argentina                            | Greece                              | Paraguay                                  |  |  |  |  |
| Armenia                              | Guatemala                           | Peru                                      |  |  |  |  |
| Australia                            | Guinea                              | Philippines                               |  |  |  |  |
| Azerbaijan                           | Guyana                              | Poland                                    |  |  |  |  |
| Bahamas                              | Honduras                            | Republic of Moldova                       |  |  |  |  |
| Bangladesh                           | Hungary                             | Russian Federation (December 2020: under) |  |  |  |  |
| Barbados                             | Iceland                             | Rwanda                                    |  |  |  |  |
| Belarus                              | India                               | Saint Kitts and Nevis                     |  |  |  |  |
| Benin                                | Indonesia                           | Samoa                                     |  |  |  |  |
| Bhutan                               | Iran (Islamic Republic of)          | Senegal                                   |  |  |  |  |
| Bolivia (Plurinational State of)     | Iraq                                | Serbia                                    |  |  |  |  |
| Bosnia and Herzegovina               | Jamaica                             | Seychelles                                |  |  |  |  |
| Botswana                             | Kazakhstan                          | Sierra Leone                              |  |  |  |  |
| Brazil (December 2020: under)        | Kyrgyzstan                          | Singapore                                 |  |  |  |  |
| Burkina Faso                         | Latvia                              | Slovakia                                  |  |  |  |  |
| Burundi                              | Lithuania                           | Slovenia                                  |  |  |  |  |
| Central African Republic             | Madagascar                          | Sri Lanka                                 |  |  |  |  |
| Chad                                 | Malawi (December 2020: over)        | Sudan                                     |  |  |  |  |
| Colombia                             | Malaysia                            | Suriname                                  |  |  |  |  |
| Congo                                | Maldives                            | Sweden                                    |  |  |  |  |
| Costa Rica                           | Mali                                | Switzerland                               |  |  |  |  |
| Côte d'Ivoire                        | Malta                               | Syrian Arab Republic                      |  |  |  |  |
| Croatia                              | Mauritania                          | Tajikistan                                |  |  |  |  |
| Cyprus                               | Mauritius                           | Thailand                                  |  |  |  |  |
| Democratic Republic of the Congo     | Mongolia                            | Togo                                      |  |  |  |  |
| Denmark                              | Montenegro                          | Tonga                                     |  |  |  |  |
| Dominican Republic                   | Mozambique (December 2020: unde     |   |  |  |  |  |
| El Salvador                          | Myanmar                             | Ukraine                                   |  |  |  |  |
| Eritrea                              | Nepal                               | United Republic of Tanzania               |  |  |  |  |
| Estonia                              | New Zealand                         | Viet Nam                                  |  |  |  |  |
| Eswatini                             | Nicaragua                           | Yemen                                     |  |  |  |  |
| Fiji                                 | Niger                               | Zambia                                    |  |  |  |  |
| Gambia                               | Nigeria                             |   |  |  |  |  |
| Georgia                              | North Macedonia                     |   |  |  |  |  |
| Overrepresented (30 Member States)   |                                     |   |  |  |  |  |
| Austria                              | Finland                             | Portugal                                  |  |  |  |  |
| Belgium                              | France                              | Romania (December 2020: within)           |  |  |  |  |
|                                      |                                     |   |  |  |  |  |

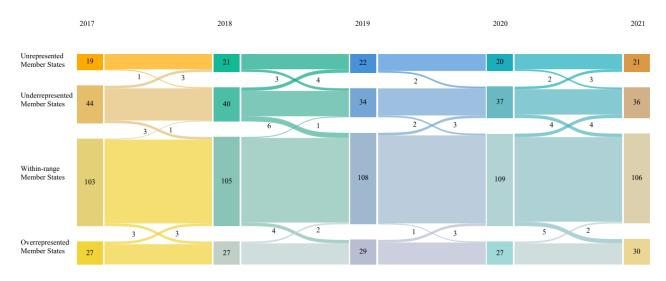
| Bulgaria                        | Ireland                        | South Africa (December 2020: within)                    |  |  |  |
|---------------------------------|--------------------------------|---|--|--|--|
| Cameroon                        | Italy                          | Spain   |  |  |  |
| Canada                          | Jordan (December 2020: within) | Trinidad and Tobago                                     |  |  |  |
| Chile                           | Kenya                          | Uganda  |  |  |  |
| Czechia (December 2020: within) | Lebanon                        | United Kingdom of Great Britain and<br>Northern Ireland |  |  |  |
| Ecuador                         | Mexico                         | Uruguay   |  |  |  |
| Egypt                           | Morocco                        | Uzbekistan (December 2020: within)                      |  |  |  |
| Ethiopia                        | Netherlands                    | Zimbabwe  |  |  |  |

*Note*: Status in parentheses indicates Member State representation status as at 31 December 2020 if different from that of 31 December 2021 (un = unrepresented; under = underrepresented; within = within range; over = overrepresented).

67. Figure XVI visualizes the flow of Member States under the system of desirable ranges during the period. It illustrates fluctuations in representation status during the period, which resulted in an overall decrease in the number of underrepresented Member States and an increase in the number of unrepresented, within-range and overrepresented Member States between 2017 and 2021. This visual illustrates yearly multidirectional fluctuations, including that the largest changes occur when Member States move from underrepresented to within range, and vice versa. Those changes are driven by appointments to vacant geographical posts as well as separations of staff with geographical status owing to events such as retirements, transfers or promotions to non-geographical posts.

Figure XVI Multidirectional movement patterns of representation status under the system of desirable ranges as at 31 December for 2017 to 2021

(Population: 193 Member States)



68. Table 27 shows Secretariat staff with geographical status by economic grouping (developed countries and developing countries).

22-25063 **69/189** 

Table 27
Distribution of Secretariat staff with geographical status by economic grouping as at 31 December 2021

(Population: 3,116)

| Representation status | Developed       |                     | Developing      |                     |  |  |
|-----------------------|-----------------|---------------------|-----------------|---------------------|--|--|
|                       | Number of staff | Number of countries | Number of staff | Number of countries |  |  |
| Unrepresented         | -               | 3                   | -               | 18                  |  |  |
| Underrepresented      | 457             | 6                   | 223             | 30                  |  |  |
| Within range          | 496             | 27                  | 732             | 79                  |  |  |
| Overrepresented       | 795             | 14                  | 413             | 16                  |  |  |
| Total                 | 1 748           | 50                  | 1 368           | 143                 |  |  |

# A. Entity

69. Table 28 shows the distribution of Secretariat staff with geographical status by entity and grade for the 25 entities with the largest number of such staff.

Table 28 Distribution of Secretariat staff with geographical status by entity  $^a$  and grade as at 31 December 2021

(Population: 3,116)

| Entity     | $DSG^b$ | $USG^b$ | ASG | D-2 | D-I | P-5 | P-4 | P-3 | P-2 | Total/change<br>from 2020 |
|------------|---------|---------|-----|-----|-----|-----|-----|-----|-----|---------------------------|
| OHCHR      | _       | 1       | 2   | 2   | 10  | 36  | 94  | 140 | 18  | 303 (+13)                 |
| DESA       | _       | 1       | 2   | 7   | 23  | 61  | 81  | 54  | 34  | 263 (-14)                 |
| DGC        | _       | 1       | _   | _   | 14  | 24  | 67  | 101 | 40  | 247 (-10)                 |
| UNCTAD     | _       | 1       | 1   | 4   | 13  | 46  | 49  | 61  | 26  | 201 (-4)                  |
| ECA        | _       | 1       | _   | 1   | 11  | 37  | 50  | 52  | 21  | 173 (+16)                 |
| ECLAC      | _       | 1       | _   | 2   | 12  | 22  | 46  | 51  | 20  | 154 (-11)                 |
| DMSPC      | _       | 1       | 2   | 6   | 15  | 28  | 46  | 33  | 22  | 153 (+7)                  |
| ESCAP      | _       | 1       | _   | 1   | 13  | 30  | 47  | 31  | 25  | 148 (-8)                  |
| DPPA       | _       | 1       | 2   | 7   | 12  | 32  | 45  | 21  | 15  | 135 (-9)                  |
| ECE        | _       | 1       | _   | 1   | 8   | 20  | 32  | 35  | 19  | 116 (+5)                  |
| DGACM      | _       | 1       | 1   | 6   | 16  | 18  | 28  | 25  | 7   | 102 (-2)                  |
| UNODC      | _       | 1       | _   | 3   | 6   | 13  | 29  | 26  | 13  | 91 (-5)                   |
| UNEP       | _       | 1       | 1   | 4   | 11  | 26  | 30  | 12  | _   | 85 (-2)                   |
| ESCWA      | _       | 1       | _   | 1   | 7   | 18  | 25  | 21  | 11  | 84 (+4)                   |
| UNOG       | _       | 1       | _   | 1   | 6   | 11  | 19  | 22  | 20  | 80 (+7)                   |
| OLA        | _       | 1       | 1   | 4   | 7   | 16  | 19  | 19  | 13  | 80 (+8)                   |
| OICT       | _       | _       | 1   | 1   | 4   | 11  | 24  | 31  | 7   | 79 (-4)                   |
| DOS        | _       | 1       | 2   | 5   | 5   | 12  | 15  | 14  | 12  | 66 (-)                    |
| OIOS       | _       | 1       | 1   | 2   | 1   | 10  | 14  | 12  | 11  | 52 (+2)                   |
| UN-Habitat | _       | 1       | _   | 1   | 4   | 7   | 18  | 13  | 5   | 49 (+4)                   |

| Entity             | $DSG^b$ | $USG^b$ | ASG | D-2 | D-1 | P-5 | P-4 | P-3 | P-2 | Total/change<br>from 2020 |
|--------------------|---------|---------|-----|-----|-----|-----|-----|-----|-----|---------------------------|
| ОСНА               | _       | 1       | _   | 2   | 1   | 6   | 13  | 18  | 2   | 43 (-9)                   |
| DSS                | _       | 1       | _   | 1   | 3   | 5   | 14  | 11  | 6   | 41 (-3)                   |
| UNON               | _       | 1       | _   | 1   | 3   | 6   | 10  | 14  | 4   | 39 (-6)                   |
| ODA                | _       | 1       | _   | 1   | 3   | 10  | 7   | 8   | 3   | 33 (-2)                   |
| IIIM-Syria         | _       | _       | 1   | _   | 1   | 3   | 8   | 18  | 1   | 32 (+3)                   |
| $Other^c$          | 1       | 8       | 7   | 21  | 24  | 52  | 61  | 72  | 21  | 267                       |
| Total <sup>b</sup> | 1       | 31      | 24  | 85  | 233 | 560 | 891 | 915 | 376 | 3 116                     |

<sup>&</sup>lt;sup>a</sup> In the 25 entities with the largest number of such staff.

# B. Category

#### 1. Grades

70. As shown in table 29, the P-3 level has the largest number of staff with geographical status. Table 2.A (see annex) provides details on Secretariat staff with geographical status by grade and nationality.

Table 29
Distribution of Secretariat staff with geographical status by grade and gender as at 31 December 2021

(Population: 3,116)

| Grade | Women | Men   | Total | Percentage of total staff with geographical status by grade |
|-------|-------|-------|-------|---|
| DSG   | 1     | -     | 1     | 0.0   |
| USG   | 22    | 9     | 31    | 1.0   |
| ASG   | 13    | 11    | 24    | 0.8   |
| D-2   | 34    | 51    | 85    | 2.7   |
| D-1   | 100   | 133   | 233   | 7.5   |
| P-5   | 247   | 313   | 560   | 18.0  |
| P-4   | 412   | 479   | 891   | 28.6  |
| P-3   | 487   | 428   | 915   | 29.4  |
| P-2   | 206   | 170   | 376   | 12.1  |
| Total | 1 522 | 1 594 | 3 116 | 100.0   |

# 2. Representation of Member States at the senior and policymaking levels (D-1 level and above)

71. Table 30 shows Secretariat staff with geographical status at the D-1 level and above by economic grouping (developed countries and developing countries) and gender as at 31 December for 2017 to 2021. The share of Under-Secretaries-General from developing countries increased from 54.8 per cent in 2017 to 65.6 per cent in 2021, with a notable increase in the share of women from developing countries, from

22-25063 **71/189** 

<sup>&</sup>lt;sup>b</sup> As this is the first report that presents the categories of Deputy Secretary-General and Under-Secretary-General separately, changes from previous periods are not applicable.

<sup>&</sup>lt;sup>c</sup> The change in number from 2020 is not provided for "Other" and "Total" because the composition of entities in 2020 differs from that of 2021.

16.8 per cent in 2017 to 19.8 per cent in 2021. Overall, women from developing countries experienced the strongest increase in representation at the D-1 level and above, when comparing 2017 with 2021.

72. Table 2.B (see annex) provides a five-period comparison of Secretariat staff with geographical status at the D-1 level and above by country of nationality.

Table 30 Distribution of Secretariat staff with geographical status at the D-1 level and above by economic grouping and gender as at 31 December for 2017 to  $2021^a$ 

|                      |         |         | USG  |      |      |      |      | ASG  |      |      |      |      | D-2  |      |      |      |      | D-1  |      |      |       | All g | eograph | ical sta <u>f</u> | F     |
|----------------------|---------|---------|------|------|------|------|------|------|------|------|------|------|------|------|------|------|------|------|------|------|-------|-------|---------|-------------------|-------|
| Economic<br>grouping | 2017    | 2018    | 2019 | 2020 | 2021 | 2017 | 2018 | 2019 | 2020 | 2021 | 2017 | 2018 | 2019 | 2020 | 2021 | 2017 | 2018 | 2019 | 2020 | 2021 | 2017  | 2018  | 2019    | 2020              | 2021  |
| Developing           | countr  | ies (14 | 3)   |      |      |      |      |      |      |      |      |      |      |      |      |      |      |      |      |      |       |       |         |                   |       |
| Women                | 11      | 14      | 15   | 17   | 17   | 4    | 2    | 3    | 4    | 5    | 12   | 11   | 12   | 9    | 13   | 35   | 35   | 36   | 36   | 39   | 559   | 575   | 609     | 601               | 632   |
| Men                  | 6       | 3       | 4    | 4    | 4    | 7    | 8    | 7    | 7    | 4    | 22   | 21   | 20   | 19   | 20   | 55   | 55   | 61   | 67   | 59   | 741   | 739   | 737     | 742               | 736   |
| All                  | 17      | 17      | 19   | 21   | 21   | 11   | 10   | 10   | 11   | 9    | 34   | 32   | 32   | 28   | 33   | 90   | 90   | 97   | 103  | 98   | 1 300 | 1 314 | 1 346   | 1 343             | 1 368 |
| Developed            | countri | es (50) | ١    |      |      |      |      |      |      |      |      |      |      |      |      |      |      |      |      |      |       |       |         |                   |       |
| Women                | 4       | 5       | 6    | 6    | 6    | 6    | 9    | 9    | 8    | 8    | 22   | 28   | 29   | 24   | 21   | 58   | 54   | 57   | 64   | 61   | 879   | 908   | 918     | 907               | 890   |
| Men                  | 10      | 6       | 6    | 5    | 5    | 5    | 5    | 6    | 6    | 7    | 27   | 27   | 26   | 26   | 31   | 84   | 75   | 81   | 78   | 74   | 895   | 885   | 894     | 879               | 858   |
| All                  | 14      | 11      | 12   | 11   | 11   | 11   | 14   | 15   | 14   | 15   | 49   | 55   | 55   | 50   | 52   | 142  | 129  | 138  | 142  | 135  | 1 774 | 1 793 | 1 812   | 1 786             | 1 748 |
| Subtotal             |         |         |      |      |      |      |      |      |      |      |      |      |      |      |      |      |      |      |      |      |       |       |         |                   |       |
| Women                | 15      | 19      | 21   | 23   | 22   | 10   | 11   | 12   | 12   | 13   | 34   | 39   | 41   | 33   | 34   | 93   | 89   | 93   | 100  | 100  | 1 438 | 1 483 | 1 527   | 1 508             | 1 522 |
| Men                  | 16      | 9       | 10   | 9    | 9    | 12   | 13   | 13   | 13   | 11   | 49   | 48   | 46   | 45   | 51   | 139  | 130  | 142  | 145  | 133  | 1 636 | 1 624 | 1 631   | 1 621             | 1 594 |
| Total                | 31      | 28      | 31   | 32   | 32   | 22   | 24   | 25   | 25   | 24   | 83   | 87   | 87   | 78   | 85   | 232  | 219  | 235  | 245  | 233  | 3 074 | 3 107 | 3 158   | 3 129             | 3 116 |

<sup>&</sup>lt;sup>a</sup> For the purposes of this table, staff in the Deputy Secretary-General category is included in the Under-Secretary-General category.

### C. Appointments

73. From 1 January to 31 December 2021, 139 Secretariat staff, who were recruited through a competitive process under staff rule 4.15, were appointed to posts subject to geographical distribution, as shown in table 32. During the same period, 50 Secretariat staff were appointed through the young professionals programme, as shown in table 33, 46 of whom were placed against posts subject to geographical distribution.

74. Table 31 shows information on appointments by economic grouping, representation status and gender. During the reporting period in 2021, there were more appointments of women and more appointments of staff from developing countries (51.1 per cent) than from developed countries (48.9 per cent). Although there was no change in the appointment of Secretariat staff to posts subject to geographical distribution by gender, representation status and economic grouping for unrepresented Member States compared with the previous reporting period, there were 22 appointments from underrepresented developing countries, and underrepresented Member States saw a 50.0 per cent share in the total appointments made (44 appointments) during the period. Table 2.A (see annex) provides a detailed breakdown of Secretariat staff with geographical status by nationality, grade and gender, including information on appointments and separations, as at 31 December 2020 and 31 December 2021.

Table 31

Appointment of Secretariat staff to posts subject to geographical distribution by gender, representation status and economic grouping from 1 January to 31 December 2021

(Population: 139)

| _  | Economic grouping as at December 2021 |                        |          |                         |                        |          |       |  |  |  |  |  |  |
|--|---------------------------------------|------------------------|----------|-------------------------|------------------------|----------|-------|--|--|--|--|--|--|
|  | Number                                | of women appoin        | ited     | Numbe                   | ted                    |          |       |  |  |  |  |  |  |
| Representation status as at 31 December 2021 | Developing<br>countries               | Developed<br>countries | Subtotal | Developing<br>countries | Developed<br>countries | Subtotal | Total |  |  |  |  |  |  |
| Unrepresented                                | 1                                     | _                      | 1        | _                       | _                      | _        | 1     |  |  |  |  |  |  |
| Underrepresented                             | 13                                    | 13                     | 26       | 9                       | 9                      | 18       | 44    |  |  |  |  |  |  |
| Within range                                 | 17                                    | 11                     | 28       | 12                      | 9                      | 21       | 49    |  |  |  |  |  |  |
| Overrepresented                              | 15                                    | 14                     | 29       | 4                       | 12                     | 16       | 45    |  |  |  |  |  |  |
| Total  | 46                                    | 38                     | 84       | 25                      | 30                     | 55       | 139   |  |  |  |  |  |  |

75. A summary of the gender distribution of the appointments to posts subject to geographical distribution by grade is shown in table 32. For more details, table 2.A (see annex) provides a breakdown of Secretariat staff with geographical status by nationality, grade and gender, including information on appointments and separations, as at 31 December 2020 and 31 December 2021.

**74/189** 22-25063

Table 32
Appointment of Secretariat staff to posts subject to geographical distribution by gender, grade and number of nationalities represented from 1 January to 31 December 2021

(Population: 139)

|       | We                  | omen appointed                  |                                     |                     | Men appointed                   |                                     | Total               |   |  |  |
|-------|---------------------|---------------------------------|-------------------------------------|---------------------|---------------------------------|-------------------------------------|---------------------|---|--|--|
| Grade | Number<br>appointed | Percentage<br>of grade<br>total | Number of nationalities represented | Number<br>appointed | Percentage<br>of grade<br>total | Number of nationalities represented | Number<br>appointed | Number of<br>nationalities<br>represented |  |  |
| USG   | 1                   | 50.0                            | 1                                   | 1                   | 50.0                            | 1                                   | 2                   | 2   |  |  |
| ASG   | 2                   | 50.0                            | 2                                   | 2                   | 50.0                            | 2                                   | 4                   | 4   |  |  |
| D-2   | 3                   | 50.0                            | 2                                   | 3                   | 50.0                            | 2                                   | 6                   | 4   |  |  |
| D-1   | 7                   | 77.8                            | 6                                   | 2                   | 22.2                            | 2                                   | 9                   | 7   |  |  |
| P-5   | 2                   | 50.0                            | 2                                   | 2                   | 50.0                            | 2                                   | 4                   | 4   |  |  |
| P-4   | 11                  | 73.3                            | 10                                  | 4                   | 26.7                            | 4                                   | 15                  | 13  |  |  |
| P-3   | 34                  | 66.7                            | 23                                  | 17                  | 33.3                            | 15                                  | 51                  | 31  |  |  |
| P-2   | 22                  | 47.8                            | 8                                   | 24                  | 52.2                            | 14                                  | 46                  | 16  |  |  |
| P-1   | 2                   | 100.0                           | 2                                   | _                   | _                               | _                                   | 2                   | 2   |  |  |
| Total | 84                  | 60.4                            | 42                                  | 55                  | 39.6                            | 33                                  | 139                 | 57  |  |  |

76. In 2021, 62 Member States were invited to participate in the young professionals programme: Afghanistan, Andorra, Angola, Antigua and Barbuda, Bahrain, Belize, Brazil, Brunei Darussalam, Cabo Verde, Cambodia, China, Comoros, Cuba, Democratic People's Republic of Korea, Djibouti, Dominica, Equatorial Guinea, Gabon, Grenada, Guinea-Bissau, Haiti, Israel, Japan, Kiribati, Kuwait, Lao People's Democratic Republic, Lesotho, Liberia, Libya, Liechtenstein, Luxembourg, Marshall Islands, Micronesia (Federated States of), Monaco, Mozambique, Namibia, Nauru, Norway, Oman, Palau, Papua New Guinea, Qatar, Republic of Korea, Russian Federation, Saint Lucia, Saint Vincent and the Grenadines, Samoa, San Marino, Sao Tome and Principe, Saudi Arabia, Solomon Islands, Somalia, South Sudan, Suriname, Timor-Leste, Türkiye, Turkmenistan, Tuvalu, United Arab Emirates, United States of America, Vanuatu and Venezuela (Bolivarian Republic of). These Member States were unrepresented, underrepresented or considered at risk of becoming unrepresented or underrepresented. Examinations were conducted at the "job family" level for 2021 rather than within broad job networks. <sup>14</sup> After the exercise held in 2020, and at the time of preparation of the present report, there were 93 rostered candidates for Global Communications and Political Affairs and Human Rights. The assessment process for Management and Administration remains ongoing at the time of preparation of the present report.

77. Table 33 shows that 50 candidates (23 women and 27 men) from young professionals programme rosters were placed with various entities during the period from 1 January to 31 December 2021.

22-25063 **75/189** 

-

<sup>&</sup>lt;sup>14</sup> Examinations for the 2021 young professionals programme were held on statistics and data science and on social affairs/social policy and development.

Table 33
Young professionals programme placements at the P-2 level by entity and gender from 1 January to 31 December 2021

(Population: 50)

| Entity     | Women | Men          | Total |
|------------|-------|--------------|-------|
| DESA       | 1     | <del>-</del> | 1     |
| DGACM      | 1     | _            | 1     |
| DGC        | 4     | 2            | 6     |
| DMSPC      | 3     | 1            | 4     |
| DPPA       | _     | 1            | 1     |
| ECA        | 6     | 3            | 9     |
| ECE        | _     | 1            | 1     |
| ESCAP      | 1     | 1            | 2     |
| IM-Myanmar | _     | 2            | 2     |
| OHCHR      | 1     | _            | 1     |
| OLA        | 1     | 2            | 3     |
| UNCTAD     | 1     | 1            | 2     |
| UNOG       | _     | 4            | 4     |
| UNON       | 1     | _            | 1     |
| DSS        | 1     | _            | 1     |
| DOS        | 1     | 1            | 2     |
| UNODC      | _     | 1            | 1     |
| ESCWA      | _     | 6            | 6     |
| OICT       | _     | 1            | 1     |
| UNOV       | 1     | _            | 1     |
| Total      | 23    | 27           | 50    |

Note: Forty-six candidates were placed on posts subject to geographical distribution.

#### D. Gender

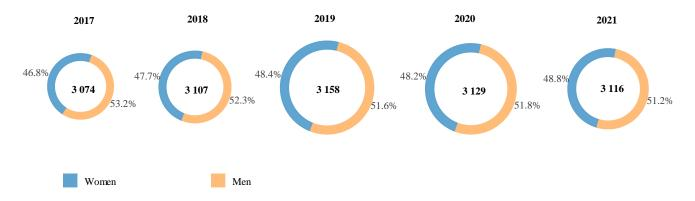
78. The distribution of staff of the Secretariat with geographical status for the five periods as at 31 December for 2017 to 2021 is shown in figure XVII. The percentage of women with geographical status increased from 48.2 per cent in 2020 to 48.8 per cent in 2021, continuing to demonstrate that since 2018, gender parity has been within the desired 47 to 53 per cent margin.

**76/189** 22-25063

Figure XVII

Gender distribution of Secretariat staff with geographical status as at 31 December for 2017 to 2021

(Population: 3,116 as at 31 December 2021)



79. Table 34 shows the number and percentage of men and women Secretariat staff with geographical status by grade as at 31 December 2017 and 31 December 2021, showing an increase of women by two percentage points, most notably at the Under-Secretary-General, Assistant Secretary-General, D-1 and P-5 levels.

Table 34
Gender distribution of Secretariat staff with geographical status by grade as at 31 December for 2017 and 2021

(Population: 3,116 as at 31 December 2021)

|       |        |            | 2017   |            |       | 2021   |            |        |            |       |  |  |  |  |
|-------|--------|------------|--------|------------|-------|--------|------------|--------|------------|-------|--|--|--|--|
| _     | Woi    | nen        | Men    |            |       | Wo     | omen       | Λ      | 1en        |       |  |  |  |  |
| Grade | Number | Percentage | Number | Percentage | Total | Number | Percentage | Number | Percentage | Total |  |  |  |  |
| DSG   | _      | _          | _      | _          | _     | 1      | 100.0      | _      | _          | 1     |  |  |  |  |
| USG   | 15     | 48.4       | 16     | 51.6       | 31    | 22     | 71.0       | 9      | 29.0       | 31    |  |  |  |  |
| ASG   | 10     | 45.5       | 12     | 54.5       | 22    | 13     | 54.2       | 11     | 45.8       | 24    |  |  |  |  |
| D-2   | 34     | 41.0       | 49     | 59.0       | 83    | 34     | 40.0       | 51     | 60.0       | 85    |  |  |  |  |
| D-1   | 93     | 40.1       | 139    | 59.9       | 232   | 100    | 42.9       | 133    | 57.1       | 233   |  |  |  |  |
| P-5   | 219    | 39.2       | 339    | 60.8       | 558   | 247    | 44.1       | 313    | 55.9       | 560   |  |  |  |  |
| P-4   | 385    | 44.7       | 477    | 55.3       | 862   | 412    | 46.2       | 479    | 53.8       | 891   |  |  |  |  |
| P-3   | 424    | 51.2       | 404    | 48.8       | 828   | 487    | 53.2       | 428    | 46.8       | 915   |  |  |  |  |
| P-2   | 258    | 56.3       | 200    | 43.7       | 458   | 206    | 54.8       | 170    | 45.2       | 376   |  |  |  |  |
| Total | 1 438  | 46.8       | 1 636  | 53.2       | 3 074 | 1 522  | 48.8       | 1 594  | 51.2       | 3 116 |  |  |  |  |

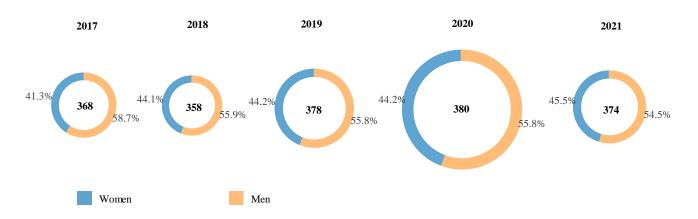
80. Figure XVIII shows the gender distribution of Secretariat staff subject to geographical status in posts at the D-1 level and above. As at 31 December 2021, the percentage of women in the Secretariat with geographical status at the D-1 level and above increased from 4.9 per cent in 2017 to 5.5 per cent in 2021.

22-25063 **77/189** 

Figure XVIII

## Gender distribution of Secretariat staff with geographical status at the D-1 level and above as at 31 December for 2017 to 2021

(Population: 374 as at 31 December 2021)



# E. Age: forecast of retirements of staff under the system of desirable ranges

- 81. The present report provides a 5-year and a 10-year forecast of retirements of staff under the system of desirable ranges. From 1 January to 31 December 2021, 52 staff with geographical status retired.
- 82. Table 35 shows a five-year forecast of retirements of Secretariat staff members with geographical status at the level of Director and in the Professional category. It is forecast that an average of 67 Secretariat staff with geographical status will retire yearly from 2022 to 2026.

Table 35
Forecast of retirements from 1 January 2022 to 31 December 2026 by category for all Secretariat staff with geographical status as at 31 December 2021

(Population:  $3,060^a$ )

| Category | Average yearly number of staff retirements 2022–2026 (if all retire at age 65) | Number of staff<br>in category | Retirements as a percentage of category |
|----------|--|--------------------------------|---|
| D        | 22   | 318                            | 6.8                                     |
| P        | 45   | 2 742                          | 1.6                                     |
| Total    | 67   | 3 060                          | 2.2                                     |

<sup>&</sup>lt;sup>a</sup> Excluding Under-Secretaries-General and Assistant Secretaries-General.

83. Table 36 shows the percentage of staff members with geographical status forecast to retire during the period from 1 January 2022 to 31 December 2026 by Member State. Table 36 also shows the representation status of Member States whose status could change at the end of the five-year period as a result of their nationals retiring as forecast, assuming that there are no new recruitments to geographical posts from that Member State within the period.

**78/189** 22-25063

Table 36
Percentage of staff with geographical status<sup>a</sup> forecast to retire during the period from 1 January 2022 to 31 December 2026 by Member State

(Population: 193)

| No forecast retirements (96 Member State   | Estonia                                   | Oman                              |
|--|---|-----------------------------------|
| Afghanistan<br>Albania                     |   | Oman<br>Palau                     |
|  | Eswatini                                  |                                   |
| Algeria                                    | Gabon                                     | Panama                            |
| Andorra                                    | Gambia                                    | Papua New Guinea                  |
| Angola                                     | Greece                                    | Paraguay                          |
| Antigua and Barbuda                        | Grenada                                   | Peru                              |
| Armenia                                    | Guinea                                    | Qatar                             |
| Bahamas                                    | Haiti                                     | Republic of Moldova               |
| Bahrain                                    | Honduras                                  | Saint Lucia                       |
| Barbados                                   | Indonesia                                 | Saint Vincent and the Grenadines  |
| Belize                                     | Kazakhstan                                | Samoa                             |
| Bhutan                                     | Kiribati                                  | San Marino                        |
| Bolivia (Plurinational State of)           | Kuwait                                    | Sao Tome and Principe             |
| Bosnia and Herzegovina                     | Kyrgyzstan                                | Saudi Arabia                      |
| Botswana                                   | Lao People's Democratic Republic          | Seychelles                        |
| Brunei Darussalam                          | Latvia                                    | Sierra Leone                      |
| Burkina Faso                               | Lesotho                                   | Slovenia                          |
| Cabo Verde                                 | Libya                                     | Solomon Islands                   |
| Cambodia                                   | Liechtenstein                             | Somalia                           |
| Chad                                       | Luxembourg                                | Suriname                          |
| Colombia                                   | Madagascar                                | Sweden                            |
| Comoros                                    | Maldives                                  | Tajikistan                        |
| Congo                                      | Malta                                     | Timor-Leste                       |
| Côte d'Ivoire                              | Marshall Islands                          | Togo                              |
| Democratic People's Republic of Korea      | Mauritius                                 | Tonga                             |
| Democratic Republic of the Congo           | Micronesia (Federated States of)          | Turkmenistan                      |
| Ojibouti                                   | Monaco                                    | Tuvalu                            |
| Dominica (under/un)                        | Montenegro                                | United Arab Emirates              |
| Ecuador                                    | Nauru                                     | Uzbekistan                        |
| El Salvador                                | New Zealand                               | Vanuatu                           |
| Equatorial Guinea (un/under)               | Nicaragua                                 | Venezuela (Bolivarian Republic of |
| Eritrea                                    | North Macedonia                           | Yemen                             |
| Less than 20 per cent of currently serving | staff with geographical status forecast t | to retire (71 Member States)      |
| Argentina (1)                              | India (8)                                 | Portugal (over/within) (2)        |
|  | * /                                       | · / / /                           |

| Argentina (1)             | India (8)                      | Portugai (over/within) |
|---------------------------|--------------------------------|------------------------|
| Australia (1)             | Iran (Islamic Republic of) (1) | Republic of Korea (2)  |
| Austria (3)               | Iraq (1)                       | Romania (3)            |
| Azerbaijan (1)            | Ireland (over/within) (2)      | Rwanda (1)             |
| Bangladesh (1)            | Israel (within/under) (1)      | Senegal (1)            |
| Belgium (2)               | Italy (13)                     | Serbia (1)             |
| Brazil (within/under) (2) | Jamaica (1)                    | Singapore (2)          |
| Bulgaria (4)              | Japan (10)                     | Slovakia (1)           |
| Cameroon (3)              | Jordan (2)                     | South Africa (3)       |
| Canada (18)               | Kenya (7)                      | Spain (4)              |

22-25063 **79/189** 

| China (8)                                      | Lebanon (1)                               | Sri Lanka (1)                         |
|--|---|---------------------------------------|
| Costa Rica (1)                                 | Lithuania (1)                             | Switzerland (3)                       |
| Croatia (1)                                    | Malawi (over/within) (2)                  | Syrian Arab Republic (1)              |
| Czechia (3)                                    | Malaysia (1)                              | Thailand (1)                          |
| Denmark (2)                                    | Mexico (3)                                | Trinidad and Tobago (over/within) (3) |
| Dominican Republic (1)                         | Morocco (1)                               | Tunisia (2)                           |
| Egypt (over/within) (3)                        | Myanmar (1)                               | Türkiye (within/under) (1)            |
| Ethiopia (2)                                   | Nepal (1)                                 | United Kingdom of Great Britain and   |
| (_)  | - · · · · · · · · · · · · · · · · · · ·   | Northern Ireland (over/within) (19)   |
| Fiji (1)                                       | Netherlands (over/within) (7)             | United Republic of Tanzania (1)       |
| Finland (over/within) (2)                      | Niger (1)                                 | United States of America (41)         |
| France (11)                                    | Norway (1)                                | Uruguay (1)                           |
| Germany (over/within) (14)                     | Pakistan (3)                              | Viet Nam (1)                          |
| Guyana (1)                                     | Philippines (3)                           | Zimbabwe (over/within) (1)            |
| Iceland (1)                                    | Poland (2)                                |                                       |
| 20 to 40 per cent of currently serving staff v | vith geographical status forecast to reti | re (16 Member States)                 |
| Belarus (1)                                    | Guatemala (2)                             | Saint Kitts and Nevis (1)             |
| Burundi (2)                                    | Mali (2)                                  | Uganda (9)                            |
| Central African Republic (within/under) (1)    | Mongolia (1)                              | Ukraine (3)                           |
| Chile (8)                                      | Mozambique (1)                            | Zambia (2)                            |
| Cyprus (within/under) (1)                      | Nigeria (within/under) (4)                |                                       |
| Georgia (1)                                    | Russian Federation (11)                   |                                       |
| More than 40 per cent of currently serving     | staff with geographical status forecast t | to retire (10 Member States)          |
| Benin (within/under) (2)                       | Hungary (within/under) (4)                | South Sudan (1)                       |
| Cuba (2)                                       | Liberia (under/un) (1)                    | Sudan (within/under) (2)              |
| Ghana (6)                                      | Mauritania (3)                            |                                       |
| Guinea-Bissau (under/un) (2)                   | Namibia (1)                               |                                       |

Note: The number in parentheses represents the number of staff with geographical status from the respective Member State forecast to retire during the period from 1 January 2022 to 31 December 2026. Retirement numbers are forecast on the assumption that all staff members will retire at 65 years. In cases where the Member State's representation status will have changed at the end of the five-year period if the forecast number of staff members do retire and there are no new recruitments from that Member State within the period, the representation status as at 31 December 2020 and as at 31 December 2026 is indicated in parentheses (un = unrepresented, under = underrepresented, within = within range, over = overrepresented). The representation statuses are based on the Member States' desirable ranges as at 31 December 2020.

- 84. Figure XIX provides the extended forecast of retirements of staff subject to geographical distribution over a 10-year period to 2031. For future consideration, the forecast includes data on anticipated retirements up to 2041 to highlight how the trend may accelerate or decelerate beyond 2031.
- 85. As at 31 December 2021, the population of staff with geographical status was 3,116, with 864 staff among this population (27.7 per cent) expected to retire at their mandatory age of separation by 2031. Forecasts from 2026 to 2031 show that 620 staff are expected to retire. An overall increase in retirements for men is forecast starting from 2025, and a substantial overall increase for women is forecast starting from 2026, despite some year-on-year fluctuations, as illustrated in figure XIX. The figure also shows a general upward trend in forecast retirements from 2022 to 2031, again despite some year-on-year fluctuations. The largest population of staff due to retire by 31 December 2031 will be overrepresented staff. Looking forward, some of the data beyond 2031, based on the current staff population, show that the trend for women shows no evidence of peaking before 2039. The retirement rate for men

80/189 22-25063

<sup>&</sup>lt;sup>a</sup> Excluding Under-Secretaries-General and Assistant Secretaries-General.

currently in the Organization is forecast to reach its peak by 2028 but will continue to have some traction through 2041.

86. As a result of expected retirements of geographical staff during the period 2022 to 2031, 58 Member States would see a change in their representation status if no additional nationals of these Member States attained geographical status. Table 37 details the expected changes in the representation status for these Member States.

22-25063 **81/189** 

Figure XIX

Yearly forecast retirements of Secretariat staff with geographical status by representation status and gender as at 31 December 2021 for 2022 to 2041

(Population: 1,093 as at 31 December 2021)

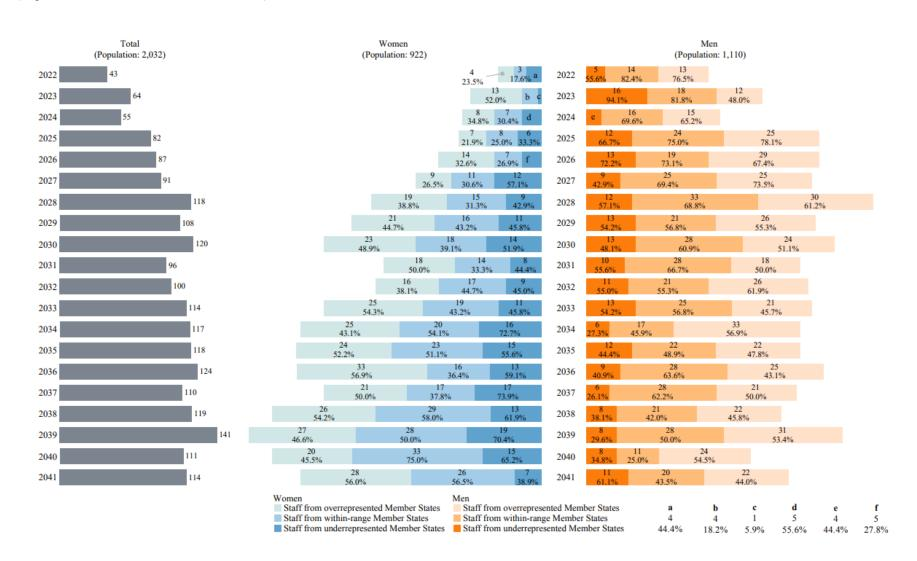


Table 37

# Changes in representation status of Member States as a result of expected retirements during the period from 1 January 2022 to 31 December 2031

(Population: 193 Member States)

| From within range to underrep  | resented (31 Member States)                           |                     |
|--------------------------------|---|---------------------|
| Bahamas                        | Guatemala   | Pakistan            |
| Belarus                        | Hungary   | Paraguay            |
| Benin                          | Iceland   | Russian Federation  |
| Brazil                         | India   | Sri Lanka           |
| Central African Republic       | Indonesia   | Sudan               |
| Croatia                        | Iran (Islamic Republic of)                            | Suriname            |
| Cyprus                         | Latvia  | Sweden              |
| Denmark                        | Mali  | Switzerland         |
| Estonia                        | Mozambique  | Thailand            |
| Georgia                        | Nicaragua   |                     |
| Germany                        | Nigeria   |                     |
| From within range to unrepres  | ented (1 Member State)                                |                     |
| Mongolia                       |   |                     |
| From underrepresented to unre  | epresented (5 Member States)                          |                     |
| Cuba                           | Micronesia (Federated States of                       | f)                  |
| Guinea-Bissau                  | Papua New Guinea                                      |                     |
| Liberia                        |   |                     |
| From overrepresented to within | n range (19 Member States)                            |                     |
| Bulgaria                       | Finland   | South Africa        |
| Canada                         | France  | Trinidad and Tobago |
| Chile                          | Ireland   | Uganda              |
| Czechia                        | Italy   | Uruguay             |
| Ecuador                        | Jordan  | Zimbabwe            |
| Egypt                          | Portugal  |                     |
| Ethiopia                       | Romania   |                     |
| From overrepresented to under  | represented (2 Member States)                         |                     |
| Netherlands                    | United Kingdom of Great Brita<br>and Northern Ireland | in                  |

87. By the end of 2031, the Secretariat would need to recruit 701 staff members with geographical status from unrepresented and underrepresented Member States, as well as staff members from those Member States that will become unrepresented and underrepresented as a result of expected retirements of geographical staff, for those States to reach within-range status, based on the number of geographical staff as at 31 December 2021 and anticipated retirements.

## V. Action to be taken by the General Assembly

88. The Secretary-General invites the General Assembly to take note of the present report.

22-25063 **83/189** 

### Comprehensive statistical tables

Table 1.A All staff by nationality, gender, category and appointment type as at 31 December 2021

(Population: 35,762)

|                        |        |    | P+ |    |    | FS |    |    | GS+ |    | Totals |     |    |       |                            |
|------------------------|--------|----|----|----|----|----|----|----|-----|----|--------|-----|----|-------|----------------------------|
| Country of nationality | Gender | PC | FT | TA | PC | FT | TA | PC | FT  | TA | PC     | FT  | TA | Total | Percentage<br>of all staff |
| Afghanistan            | Women  | _  | 1  | _  | _  | _  | _  | 1  | 73  | 2  | 1      | 74  | 2  | 77    | 0.22                       |
|                        | Men    | 8  | 21 | 2  | 14 | 12 | _  | 5  | 760 | 3  | 27     | 793 | 5  | 825   | 2.31                       |
|                        | All    | 8  | 22 | 2  | 14 | 12 | _  | 6  | 833 | 5  | 28     | 867 | 7  | 902   | 2.52                       |
| Albania                | Women  | 11 | 6  | 1  | _  | 1  | _  | 1  | 8   | _  | 12     | 15  | 1  | 28    | 0.08                       |
|                        | Men    | 2  | 2  | 1  | 1  | _  | _  | 2  | 4   | 1  | 5      | 6   | 2  | 13    | 0.04                       |
|                        | All    | 13 | 8  | 2  | 1  | 1  | _  | 3  | 12  | 1  | 17     | 21  | 3  | 41    | 0.11                       |
| Algeria                | Women  | 8  | 7  | 4  | _  | _  | _  | 5  | 9   | _  | 13     | 16  | 4  | 33    | 0.09                       |
|                        | Men    | 7  | 11 | 2  | _  | _  | _  | 7  | 9   | _  | 14     | 20  | 2  | 36    | 0.10                       |
|                        | All    | 15 | 18 | 6  | _  | _  | _  | 12 | 18  | _  | 27     | 36  | 6  | 69    | 0.19                       |
| Andorra                | Women  | _  | _  | _  | _  | _  | _  | _  | _   | _  | _      | _   | _  | _     | _                          |
|                        | Men    | 2  | _  | _  | _  | _  | _  | _  | _   | _  | 2      | _   | _  | 2     | 0.01                       |
|                        | All    | 2  | _  | _  | _  | _  | _  | _  | _   | _  | 2      | _   | _  | 2     | 0.01                       |
| Angola                 | Women  | _  | 1  | 1  | 1  | _  | _  | 1  | _   | _  | 2      | 1   | 1  | 4     | 0.01                       |
|                        | Men    | 1  | 2  | _  | 5  | 3  | _  | _  | 4   | _  | 6      | 9   | _  | 15    | 0.04                       |
|                        | All    | 1  | 3  | 1  | 6  | 3  | _  | 1  | 4   | _  | 8      | 10  | 1  | 19    | 0.05                       |
| Antigua and Barbuda    | Women  | 1  | 1  | _  | 1  | _  | _  | 1  | 2   | _  | 3      | 3   | _  | 6     | 0.02                       |
|                        | Men    | _  | _  | _  | _  | _  | _  | _  | _   | _  | _      | _   | _  | _     | _                          |
|                        | All    | 1  | 1  | _  | 1  | _  | _  | 1  | 2   | _  | 3      | 3   | _  | 6     | 0.02                       |
| Argentina              | Women  | 24 | 25 | 6  | _  | 2  | _  | 11 | 20  | 3  | 35     | 47  | 9  | 91    | 0.25                       |
|                        | Men    | 19 | 36 | 8  | 3  | 2  | 1  | 4  | 14  | 3  | 26     | 52  | 12 | 90    | 0.25                       |
|                        | A11    | 43 | 61 | 14 | 3  | 4  | 1  | 15 | 34  | 6  | 61     | 99  | 21 | 181   | 0.51                       |
| Armenia                | Women  | 2  | 5  | 2  | 1  | 1  | _  | _  | 7   | _  | 3      | 13  | 2  | 18    | 0.05                       |
|                        | Men    | 6  | 7  | 1  | 1  | _  | _  | _  | 2   | _  | 7      | 9   | 1  | 17    | 0.05                       |
|                        | All    | 8  | 12 | 3  | 2  | 1  | _  | _  | 9   | _  | 10     | 22  | 3  | 35    | 0.10                       |

|                        |        |    | $P^+$ |    |    | FS |    |     | GS+ |    |     | Totals |    |       | _                          |
|------------------------|--------|----|-------|----|----|----|----|-----|-----|----|-----|--------|----|-------|----------------------------|
| Country of nationality | Gender | PC | FT    | TA | PC | FT | TA | PC  | FT  | TA | PC  | FT     | TA | Total | Percentage<br>of all staff |
| Australia              | Women  | 28 | 61    | 12 | 2  | 1  | _  | 5   | 8   | _  | 35  | 70     | 12 | 117   | 0.33                       |
|                        | Men    | 40 | 66    | 12 | 9  | 6  | 1  | 1   | 7   | 1  | 50  | 79     | 14 | 143   | 0.40                       |
|                        | All    | 68 | 127   | 24 | 11 | 7  | 1  | 6   | 15  | 1  | 85  | 149    | 26 | 260   | 0.73                       |
| Austria                | Women  | 23 | 33    | 8  | 2  | _  | -  | 53  | 45  | 16 | 78  | 78     | 24 | 180   | 0.50                       |
|                        | Men    | 30 | 22    | 7  | 5  | 8  | _  | 51  | 44  | 7  | 86  | 74     | 14 | 174   | 0.49                       |
|                        | All    | 53 | 55    | 15 | 7  | 8  | _  | 104 | 89  | 23 | 164 | 152    | 38 | 354   | 0.99                       |
| Azerbaijan             | Women  | 4  | 1     | _  | _  | _  | _  | 1   | 5   | _  | 5   | 6      | _  | 11    | 0.03                       |
|                        | Men    | 6  | 4     | _  | 1  | _  | _  | 1   | 6   | _  | 8   | 10     | _  | 18    | 0.05                       |
|                        | All    | 10 | 5     | _  | 1  | _  | _  | 2   | 11  | _  | 13  | 16     | _  | 29    | 0.08                       |
| Bahamas                | Women  | 6  | 1     | _  | _  | _  | _  | _   | 2   | _  | 6   | 3      | _  | 9     | 0.03                       |
|                        | Men    | 2  | _     | _  | _  | 1  | _  | _   | _   | _  | 2   | 1      | _  | 3     | 0.01                       |
|                        | All    | 8  | 1     | _  | _  | 1  | _  | _   | 2   | _  | 8   | 4      | _  | 12    | 0.03                       |
| Bahrain                | Women  | 2  | 2     | _  | _  | _  | _  | 2   | _   | _  | 4   | 2      | _  | 6     | 0.02                       |
|                        | Men    | _  | _     | _  | _  | _  | _  | _   | 2   | _  | _   | 2      | _  | 2     | 0.01                       |
|                        | All    | 2  | 2     | _  | _  | _  | _  | 2   | 2   | _  | 4   | 4      | _  | 8     | 0.02                       |
| Bangladesh             | Women  | 5  | 8     | 1  | _  | 1  | _  | 3   | 4   | 1  | 8   | 13     | 2  | 23    | 0.06                       |
|                        | Men    | 18 | 55    | 1  | 3  | 3  | _  | 3   | 9   | 1  | 24  | 67     | 2  | 93    | 0.26                       |
|                        | All    | 23 | 63    | 2  | 3  | 4  | _  | 6   | 13  | 2  | 32  | 80     | 4  | 116   | 0.32                       |
| Barbados               | Women  | 7  | 6     | 1  | _  | _  | _  | 3   | 5   | 2  | 10  | 11     | 3  | 24    | 0.07                       |
|                        | Men    | _  | 3     | _  | 1  | 1  | _  | 3   | 2   | _  | 4   | 6      | _  | 10    | 0.03                       |
|                        | All    | 7  | 9     | 1  | 1  | 1  | _  | 6   | 7   | 2  | 14  | 17     | 3  | 34    | 0.10                       |
| Belarus                | Women  | 5  | 7     | 4  | _  | _  | _  | 1   | 8   | 1  | 6   | 15     | 5  | 26    | 0.07                       |
|                        | Men    | 7  | 7     | 3  | _  | _  | _  | 2   | 3   | _  | 9   | 10     | 3  | 22    | 0.06                       |
|                        | All    | 12 | 14    | 7  | _  | _  | _  | 3   | 11  | 1  | 15  | 25     | 8  | 48    | 0.13                       |
| Belgium                | Women  | 21 | 35    | 17 | 1  | 2  | _  | 12  | 9   | 2  | 34  | 46     | 19 | 99    | 0.28                       |
|                        | Men    | 36 | 58    | 11 | 5  | _  | _  | 1   | 7   | 1  | 42  | 65     | 12 | 119   | 0.33                       |
|                        | All    | 57 | 93    | 28 | 6  | 2  | _  | 13  | 16  | 3  | 76  | 111    | 31 | 218   | 0.61                       |
| Belize                 | Women  | 1  | _     | _  | _  | _  | _  | 1   | 6   | _  | 2   | 6      | _  | 8     | 0.02                       |
|                        | Men    | _  | _     | _  | _  | _  | _  | _   | 3   | _  | _   | 3      | _  | 3     | 0.01                       |
|                        | All    | 1  | _     | _  | _  | _  | _  | 1   | 9   | _  | 2   | 9      | _  | 11    | 0.03                       |

|                                  |        |    | $P^+$ |    |    | FS |    |    | GS+ |    |    | Totals |    |       |                            |
|----------------------------------|--------|----|-------|----|----|----|----|----|-----|----|----|--------|----|-------|----------------------------|
| Country of nationality           | Gender | PC | FT    | TA | PC | FT | TA | PC | FT  | TA | PC | FT     | TA | Total | Percentage<br>of all staff |
| Benin                            | Women  | 2  | 7     | 1  | 2  | 4  | _  | 1  | 6   | _  | 5  | 17     | 1  | 23    | 0.06                       |
|                                  | Men    | 13 | 27    | 4  | 5  | 7  | _  | _  | 3   | _  | 18 | 37     | 4  | 59    | 0.16                       |
|                                  | All    | 15 | 34    | 5  | 7  | 11 | _  | 1  | 9   | _  | 23 | 54     | 5  | 82    | 0.23                       |
| Bhutan                           | Women  | _  | 5     | _  | 4  | 2  | 1  | _  | 3   | 1  | 4  | 10     | 2  | 16    | 0.04                       |
|                                  | Men    | 3  | 9     | 1  | 3  | 3  | _  | _  | 1   | _  | 6  | 13     | 1  | 20    | 0.06                       |
|                                  | All    | 3  | 14    | 1  | 7  | 5  | 1  | _  | 4   | 1  | 10 | 23     | 3  | 36    | 0.10                       |
| Bolivia (Plurinational State of) | Women  | 4  | 5     | _  | _  | _  | _  | 4  | 6   | 2  | 8  | 11     | 2  | 21    | 0.06                       |
|                                  | Men    | 5  | 10    | 5  | _  | _  | _  | 1  | 5   | 1  | 6  | 15     | 6  | 27    | 0.08                       |
|                                  | All    | 9  | 15    | 5  | _  | _  | _  | 5  | 11  | 3  | 14 | 26     | 8  | 48    | 0.13                       |
| Bosnia and Herzegovina           | Women  | 7  | 13    | 2  | 13 | 8  | 1  | 4  | 14  | 1  | 24 | 35     | 4  | 63    | 0.18                       |
|                                  | Men    | 14 | 9     | _  | 17 | 12 | 2  | 8  | 14  | 1  | 39 | 35     | 3  | 77    | 0.22                       |
|                                  | All    | 21 | 22    | 2  | 30 | 20 | 3  | 12 | 28  | 2  | 63 | 70     | 7  | 140   | 0.39                       |
| Botswana                         | Women  | 6  | 4     | _  | _  | _  | _  | _  | 4   | _  | 6  | 8      | _  | 14    | 0.04                       |
| sotswana                         | Men    | 2  | 2     | 1  | _  | 1  | _  | _  | 2   | _  | 2  | 5      | 1  | 8     | 0.02                       |
|                                  | All    | 8  | 6     | 1  | _  | 1  | _  | _  | 6   | _  | 8  | 13     | 1  | 22    | 0.06                       |
| Brazil                           | Women  | 26 | 49    | 12 | 1  | _  | _  | 8  | 28  | 4  | 35 | 77     | 16 | 128   | 0.36                       |
|                                  | Men    | 30 | 38    | 6  | 3  | 1  | _  | 7  | 9   | 1  | 40 | 48     | 7  | 95    | 0.27                       |
|                                  | All    | 56 | 87    | 18 | 4  | 1  | _  | 15 | 37  | 5  | 75 | 125    | 23 | 223   | 0.62                       |
| Brunei Darussalam                | Women  | 1  | _     | _  | _  | _  | _  | _  | _   | _  | 1  | _      | _  | 1     | 0.00                       |
|                                  | Men    | 1  | _     | _  | _  | _  | _  | _  | _   | _  | 1  | _      | _  | 1     | 0.00                       |
|                                  | All    | 2  | _     | _  | _  | _  | _  | _  | _   | _  | 2  | _      | _  | 2     | 0.01                       |
| Bulgaria                         | Women  | 11 | 17    | 5  | 2  | 1  | _  | 2  | 4   | 2  | 15 | 22     | 7  | 44    | 0.12                       |
|                                  | Men    | 14 | 8     | 3  | 2  | 2  | _  | 1  | 3   | _  | 17 | 13     | 3  | 33    | 0.09                       |
|                                  | All    | 25 | 25    | 8  | 4  | 3  | _  | 3  | 7   | 2  | 32 | 35     | 10 | 77    | 0.22                       |
| Burkina Faso                     | Women  | 3  | 5     | _  | 4  | 1  | _  | _  | 11  | 1  | 7  | 17     | 1  | 25    | 0.07                       |
|                                  | Men    | 6  | 36    | 3  | 4  | 9  | _  | _  | 16  | _  | 10 | 61     | 3  | 74    | 0.21                       |
|                                  | All    | 9  | 41    | 3  | 8  | 10 | _  | _  | 27  | 1  | 17 | 78     | 4  | 99    | 0.28                       |
| Burundi                          | Women  | 5  | 12    | 4  | 12 | 5  | 2  | 2  | 5   | _  | 19 | 22     | 6  | 47    | 0.13                       |
|                                  | Men    | 9  | 13    | 5  | 8  | 15 | _  | _  | 10  | _  | 17 | 38     | 5  | 60    | 0.17                       |
|                                  | A11    | 14 | 25    | 9  | 20 | 20 | 2  | 2  | 15  | _  | 36 | 60     | 11 | 107   | 0.30                       |

|                          |        |     | P+  |    |    | FS |    |    | GS+ |    |     | Totals |    |       |                            |
|--------------------------|--------|-----|-----|----|----|----|----|----|-----|----|-----|--------|----|-------|----------------------------|
| Country of nationality   | Gender | PC  | FT  | TA | PC | FT | TA | PC | FT  | TA | PC  | FT     | TA | Total | Percentage<br>of all staff |
| Cabo Verde               | Women  | 1   | 1   | _  | _  | _  | _  | 1  | 2   | _  | 2   | 3      | _  | 5     | 0.01                       |
|                          | Men    | 2   | 2   | 1  | _  | _  | _  | _  | 1   | _  | 2   | 3      | 1  | 6     | 0.02                       |
|                          | All    | 3   | 3   | 1  | _  | _  | _  | 1  | 3   | _  | 4   | 6      | 1  | 11    | 0.03                       |
| Cambodia                 | Women  | _   | _   | 1  | 2  | 1  | _  | 1  | 15  | _  | 3   | 16     | 1  | 20    | 0.06                       |
|                          | Men    | 3   | 1   | _  | _  | 2  | _  | 2  | 43  | 1  | 5   | 46     | 1  | 52    | 0.15                       |
|                          | All    | 3   | 1   | 1  | 2  | 3  | _  | 3  | 58  | 1  | 8   | 62     | 2  | 72    | 0.20                       |
| Cameroon                 | Women  | 13  | 34  | 15 | 9  | 6  | 1  | 7  | 21  | 1  | 29  | 61     | 17 | 107   | 0.30                       |
|                          | Men    | 36  | 70  | 18 | 9  | 7  | _  | 7  | 32  | 3  | 52  | 109    | 21 | 182   | 0.51                       |
|                          | All    | 49  | 104 | 33 | 18 | 13 | 1  | 14 | 53  | 4  | 81  | 170    | 38 | 289   | 0.81                       |
| Canada                   | Women  | 69  | 146 | 31 | 6  | 3  | _  | 33 | 32  | _  | 108 | 181    | 31 | 320   | 0.89                       |
|                          | Men    | 79  | 126 | 35 | 12 | 8  | _  | 13 | 17  | 1  | 104 | 151    | 36 | 291   | 0.81                       |
|                          | All    | 148 | 272 | 66 | 18 | 11 | _  | 46 | 49  | 1  | 212 | 332    | 67 | 611   | 1.71                       |
| Central African Republic | Women  | _   | 2   | _  | 6  | _  | _  | _  | 123 | _  | 6   | 125    | _  | 131   | 0.37                       |
| Central African Republic | Men    | 2   | 5   | _  | 2  | 6  | _  | _  | 521 | 3  | 4   | 532    | 3  | 539   | 1.51                       |
|                          | All    | 2   | 7   | _  | 8  | 6  | _  | _  | 644 | 3  | 10  | 657    | 3  | 670   | 1.87                       |
| Chad                     | Women  | 2   | 4   | _  | _  | 1  | _  | 1  | 4   | _  | 3   | 9      | _  | 12    | 0.03                       |
|                          | Men    | 2   | 11  | _  | 1  | 1  | _  | _  | 31  | _  | 3   | 43     | _  | 46    | 0.13                       |
|                          | All    | 4   | 15  | _  | 1  | 2  | _  | 1  | 35  | _  | 6   | 52     | _  | 58    | 0.16                       |
| Chile                    | Women  | 3   | 13  | 22 | _  | _  | _  | 64 | 73  | 24 | 67  | 86     | 46 | 199   | 0.56                       |
|                          | Men    | 16  | 17  | 16 | 1  | 2  | _  | 34 | 76  | 15 | 51  | 95     | 31 | 177   | 0.49                       |
|                          | All    | 19  | 30  | 38 | 1  | 2  | _  | 98 | 149 | 39 | 118 | 181    | 77 | 376   | 1.05                       |
| China                    | Women  | 129 | 75  | 30 | 1  | 1  | _  | 28 | 63  | 3  | 158 | 139    | 33 | 330   | 0.92                       |
|                          | Men    | 114 | 56  | 25 | 3  | _  | _  | 10 | 29  | 2  | 127 | 85     | 27 | 239   | 0.67                       |
|                          | All    | 243 | 131 | 55 | 4  | 1  | _  | 38 | 92  | 5  | 285 | 224    | 60 | 569   | 1.59                       |
| Colombia                 | Women  | 12  | 25  | 11 | 1  | 1  | _  | 14 | 107 | 5  | 27  | 133    | 16 | 176   | 0.49                       |
|                          | Men    | 7   | 20  | 9  | 3  | _  | _  | 18 | 105 | 3  | 28  | 125    | 12 | 165   | 0.46                       |
|                          | All    | 19  | 45  | 20 | 4  | 1  | _  | 32 | 212 | 8  | 55  | 258    | 28 | 341   | 0.95                       |
| Comoros                  | Women  |     | 2   | _  | _  | _  | _  | _  | 1   | _  | _   | 3      | _  | 3     | 0.01                       |
|                          | Men    | 1   | 1   | 1  | _  | _  | _  | _  | 4   | _  | 1   | 5      | 1  | 7     | 0.02                       |
|                          | All    | 1   | 3   | 1  | _  | _  | _  | _  | 5   | _  | 1   | 8      | 1  | 10    | 0.03                       |

A/77/580

|                        |        |    | $P^+$ |    |    | FS |    |    | GS+ |    |    | Totals |    |       |                            |
|------------------------|--------|----|-------|----|----|----|----|----|-----|----|----|--------|----|-------|----------------------------|
| Country of nationality | Gender | PC | FT    | TA | PC | FT | TA | PC | FT  | TA | PC | FT     | TA | Total | Percentage<br>of all staff |
| Djibouti               | Women  | 1  | 2     | _  | 1  | _  | _  | 1  | 2   | _  | 3  | 4      | _  | 7     | 0.02                       |
|                        | Men    | 3  | 3     | _  | _  | 1  | _  | 1  | 2   | _  | 4  | 6      | _  | 10    | 0.03                       |
|                        | All    | 4  | 5     | _  | 1  | 1  | _  | 2  | 4   | _  | 7  | 10     | _  | 17    | 0.05                       |
| Dominica               | Women  | _  | _     | _  | _  | -  | _  | _  | _   | _  | _  | _      | _  | _     | _                          |
|                        | Men    | 1  | _     | _  | _  | _  | _  | 2  | 3   | _  | 3  | 3      | _  | 6     | 0.02                       |
|                        | All    | 1  | _     | _  | _  | _  | _  | 2  | 3   | _  | 3  | 3      | _  | 6     | 0.02                       |
| Dominican Republic     | Women  | 4  | 2     | 2  | _  | _  | 1  | 1  | 5   | _  | 5  | 7      | 3  | 15    | 0.04                       |
|                        | Men    | 4  | 1     | 1  | 1  | 1  | _  | 1  | 4   | _  | 6  | 6      | 1  | 13    | 0.04                       |
|                        | All    | 8  | 3     | 3  | 1  | 1  | 1  | 2  | 9   | _  | 11 | 13     | 4  | 28    | 0.08                       |
| Ecuador                | Women  | 8  | 6     | 1  | _  | _  | _  | 4  | 9   | 1  | 12 | 15     | 2  | 29    | 0.08                       |
|                        | Men    | 8  | 7     | _  | 1  | _  | _  | 3  | 4   | 1  | 12 | 11     | 1  | 24    | 0.07                       |
|                        | All    | 16 | 13    | 1  | 1  | _  | _  | 7  | 13  | 2  | 24 | 26     | 3  | 53    | 0.15                       |
| Egypt                  | Women  | 21 | 23    | 24 | 1  | _  | _  | 3  | 42  | 1  | 25 | 65     | 25 | 115   | 0.32                       |
| gypt                   | Men    | 40 | 50    | 15 | 6  | 13 | 1  | 5  | 37  | 4  | 51 | 100    | 20 | 171   | 0.48                       |
|                        | All    | 61 | 73    | 39 | 7  | 13 | 1  | 8  | 79  | 5  | 76 | 165    | 45 | 286   | 0.80                       |
| El Salvador            | Women  | 1  | 5     | _  | _  | _  | _  | 3  | 11  | _  | 4  | 16     | _  | 20    | 0.06                       |
|                        | Men    | 1  | 10    | _  | 2  | 1  | _  | _  | 5   | _  | 3  | 16     | _  | 19    | 0.05                       |
|                        | All    | 2  | 15    | _  | 2  | 1  | _  | 3  | 16  | _  | 7  | 32     | _  | 39    | 0.11                       |
| Equatorial Guinea      | Women  | 1  | _     | _  | _  | _  | _  | _  | 2   | _  | 1  | 2      | _  | 3     | 0.01                       |
|                        | Men    | _  | _     | _  | _  | _  | _  | _  | 4   | _  | _  | 4      | _  | 4     | 0.01                       |
|                        | All    | 1  | _     | _  | _  | _  | _  | _  | 6   | _  | 1  | 6      | _  | 7     | 0.02                       |
| Eritrea                | Women  | 2  | 2     | 1  | 24 | 8  | _  | 4  | 2   | _  | 30 | 12     | 1  | 43    | 0.12                       |
|                        | Men    | 2  | 2     | 1  | 6  | 7  | _  | _  | 6   | _  | 8  | 15     | 1  | 24    | 0.07                       |
|                        | All    | 4  | 4     | 2  | 30 | 15 | _  | 4  | 8   | _  | 38 | 27     | 2  | 67    | 0.19                       |
| Estonia                | Women  | 3  | 3     | _  | _  | _  | _  | _  | 1   | _  | 3  | 4      | _  | 7     | 0.02                       |
|                        | Men    | 2  | _     | 2  | _  | 1  | _  | _  | _   | _  | 2  | 1      | 2  | 5     | 0.01                       |
|                        | All    | 5  | 3     | 2  | _  | 1  | _  | _  | 1   | _  | 5  | 5      | 2  | 12    | 0.03                       |
| Eswatini               | Women  | 3  | 1     | _  | _  | 1  | _  | _  | 2   | _  | 3  | 4      | _  | 7     | 0.02                       |
|                        | Men    | 2  | _     | _  | _  | _  | _  | 1  | 4   | _  | 3  | 4      | _  | 7     | 0.02                       |
|                        | All    | 5  | 1     | _  | _  | 1  | _  | 1  | 6   | _  | 6  | 8      | _  | 14    | 0.04                       |

A/77/580

|                        |        |     | P+  |    |    | FS |    |    | GS+ |    |     | Totals |    |       |                            |
|------------------------|--------|-----|-----|----|----|----|----|----|-----|----|-----|--------|----|-------|----------------------------|
| Country of nationality | Gender | PC  | FT  | TA | PC | FT | TA | PC | FT  | TA | PC  | FT     | TA | Total | Percentage<br>of all staff |
| Grenada                | Women  | _   | 1   | _  | _  | -  | -  | _  | 2   | _  | _   | 3      | -  | 3     | 0.01                       |
|                        | Men    | 2   | _   | _  | _  | _  | _  | _  | _   | _  | 2   | _      | _  | 2     | 0.01                       |
|                        | All    | 2   | 1   | _  | _  | _  | _  | _  | 2   | _  | 2   | 3      | _  | 5     | 0.01                       |
| Guatemala              | Women  | 3   | 7   | 4  | 7  | 3  | _  | 3  | 25  | 1  | 13  | 35     | 5  | 53    | 0.15                       |
|                        | Men    | 5   | 6   | 1  | 6  | 3  | _  | 1  | 8   | _  | 12  | 17     | 1  | 30    | 0.08                       |
|                        | All    | 8   | 13  | 5  | 13 | 6  | _  | 4  | 33  | 1  | 25  | 52     | 6  | 83    | 0.23                       |
| Guinea                 | Women  | 1   | 4   | _  | 1  | 2  | -  | -  | 5   | -  | 2   | 11     | -  | 13    | 0.04                       |
|                        | Men    | 7   | 6   | 2  | 4  | 5  | 1  | _  | 18  | _  | 11  | 29     | 3  | 43    | 0.12                       |
|                        | All    | 8   | 10  | 2  | 5  | 7  | 1  | _  | 23  | _  | 13  | 40     | 3  | 56    | 0.16                       |
| Guinea-Bissau          | Women  | _   | 1   | _  | 1  | _  | _  | _  | 2   | _  | 1   | 3      | _  | 4     | 0.01                       |
|                        | Men    | 4   | 1   | _  | _  | _  | _  | _  | 3   | _  | 4   | 4      | _  | 8     | 0.02                       |
|                        | All    | 4   | 2   | _  | 1  | _  | _  | _  | 5   | _  | 5   | 7      | _  | 12    | 0.03                       |
| Guyana                 | Women  | 4   | 6   | 4  | 1  | _  | _  | 8  | 11  | _  | 13  | 17     | 4  | 34    | 0.10                       |
| uyana                  | Men    | 4   | 3   | _  | _  | 1  | _  | 4  | 4   | _  | 8   | 8      | _  | 16    | 0.04                       |
|                        | All    | 8   | 9   | 4  | 1  | 1  | _  | 12 | 15  | _  | 21  | 25     | 4  | 50    | 0.14                       |
| Haiti                  | Women  | 5   | 5   | 2  | 12 | 14 | 1  | 9  | 33  | 1  | 26  | 52     | 4  | 82    | 0.23                       |
|                        | Men    | 6   | 12  | 2  | 14 | 11 | 1  | 2  | 33  | 2  | 22  | 56     | 5  | 83    | 0.23                       |
|                        | All    | 11  | 17  | 4  | 26 | 25 | 2  | 11 | 66  | 3  | 48  | 108    | 9  | 165   | 0.46                       |
| Honduras               | Women  | 3   | 5   | _  | 2  | _  | _  | 1  | 12  | _  | 6   | 17     | -  | 23    | 0.06                       |
|                        | Men    | 4   | 3   | _  | 1  | 1  | _  | _  | 8   | _  | 5   | 12     | _  | 17    | 0.05                       |
|                        | All    | 7   | 8   | _  | 3  | 1  | _  | 1  | 20  | _  | 11  | 29     | _  | 40    | 0.11                       |
| Hungary                | Women  | 5   | 10  | 1  | _  | _  | 1  | -  | 10  | -  | 5   | 20     | 2  | 27    | 0.08                       |
|                        | Men    | 5   | 3   | 1  | _  | _  | _  | _  | _   | 1  | 5   | 3      | 2  | 10    | 0.03                       |
|                        | All    | 10  | 13  | 2  | _  | _  | 1  | _  | 10  | 1  | 10  | 23     | 4  | 37    | 0.10                       |
| Iceland                | Women  | 1   | 2   | _  | _  | _  | -  | -  | _   | -  | 1   | 2      | -  | 3     | 0.01                       |
|                        | Men    | 3   | 3   | 1  | 2  | _  | _  | _  | _   | _  | 5   | 3      | 1  | 9     | 0.03                       |
|                        | All    | 4   | 5   | 1  | 2  | _  | _  | _  | _   | _  | 6   | 5      | 1  | 12    | 0.03                       |
| India                  | Women  | 30  | 60  | 7  | 7  | 3  | _  | 12 | 44  | 5  | 49  | 107    | 12 | 168   | 0.47                       |
|                        | Men    | 76  | 114 | 14 | 59 | 44 | 3  | 30 | 58  | 3  | 165 | 216    | 20 | 401   | 1.12                       |
|                        | All    | 106 | 174 | 21 | 66 | 47 | 3  | 42 | 102 | 8  | 214 | 323    | 32 | 569   | 1.59                       |

0.13

A/77/580

All

|                                  |        |     | <i>P</i> + |    |    | FS |    |     | GS+ |    |     | Totals |     |       |                            |
|----------------------------------|--------|-----|------------|----|----|----|----|-----|-----|----|-----|--------|-----|-------|----------------------------|
| Country of nationality           | Gender | PC  | FT         | TA | PC | FT | TA | PC  | FT  | TA | PC  | FT     | TA  | Total | Percentage<br>of all staff |
| Kenya                            | Women  | 72  | 101        | 16 | 43 | 35 | 1  | 200 | 393 | 36 | 315 | 529    | 53  | 897   | 2.51                       |
|                                  | Men    | 60  | 85         | 17 | 49 | 54 | _  | 119 | 368 | 34 | 228 | 507    | 51  | 786   | 2.20                       |
|                                  | All    | 132 | 186        | 33 | 92 | 89 | 1  | 319 | 761 | 70 | 543 | 1 036  | 104 | 1 683 | 4.71                       |
| Kiribati                         | Women  | _   | _          | _  | _  | _  | _  | _   | _   | _  | _   | _      | _   | _     | _                          |
|                                  | Men    | _   | _          | _  | _  | _  | _  | _   | 1   | _  | _   | 1      | _   | 1     | 0.00                       |
|                                  | All    | _   | _          | _  | _  | _  | _  | _   | 1   | _  | _   | 1      | _   | 1     | 0.00                       |
| Kuwait                           | Women  | _   | 3          | _  | _  | _  | _  | _   | 3   | _  | _   | 6      | _   | 6     | 0.02                       |
|                                  | Men    | _   | _          | 1  | _  | _  | _  | _   | 2   | _  | _   | 2      | 1   | 3     | 0.01                       |
|                                  | All    | _   | 3          | 1  | _  | _  | _  | _   | 5   | _  | _   | 8      | 1   | 9     | 0.03                       |
| Kyrgyzstan                       | Women  | _   | 9          | 3  | _  | _  | _  | _   | 9   | 2  | _   | 18     | 5   | 23    | 0.06                       |
|                                  | Men    | 6   | 9          | 2  | 2  | _  | _  | _   | 13  | _  | 8   | 22     | 2   | 32    | 0.09                       |
|                                  | All    | 6   | 18         | 5  | 2  | _  | _  | _   | 22  | 2  | 8   | 40     | 7   | 55    | 0.15                       |
| Lao People's Democratic Republic | Women  | _   | _          | _  | _  | _  | _  | _   | 3   | -  | -   | 3      | _   | 3     | 0.01                       |
|                                  | Men    | _   | _          | _  | _  | _  | _  | 1   | 4   | _  | 1   | 4      | _   | 5     | 0.01                       |
|                                  | All    | _   | _          | _  | _  | _  | _  | 1   | 7   | _  | 1   | 7      | _   | 8     | 0.02                       |
| Latvia                           | Women  | 3   | 2          | 3  | _  | _  | _  | 1   | 2   | 1  | 4   | 4      | 4   | 12    | 0.03                       |
|                                  | Men    | 1   | 4          | 1  | _  | 2  | _  | _   | 1   | _  | 1   | 7      | 1   | 9     | 0.03                       |
|                                  | All    | 4   | 6          | 4  | _  | 2  | _  | 1   | 3   | 1  | 5   | 11     | 5   | 21    | 0.06                       |
| Lebanon                          | Women  | 42  | 32         | 19 | 4  | 10 | _  | 54  | 240 | 15 | 100 | 282    | 34  | 416   | 1.16                       |
|                                  | Men    | 19  | 25         | 8  | 34 | 53 | 1  | 50  | 552 | 5  | 103 | 630    | 14  | 747   | 2.09                       |
|                                  | All    | 61  | 57         | 27 | 38 | 63 | 1  | 104 | 792 | 20 | 203 | 912    | 48  | 1 163 | 3.25                       |
| Lesotho                          | Women  | 2   | 2          | 2  | _  | _  | _  | _   | 2   | _  | 2   | 4      | 2   | 8     | 0.02                       |
|                                  | Men    | _   | 2          | _  | _  | _  | _  | _   | 3   | _  | _   | 5      | _   | 5     | 0.01                       |
|                                  | All    | 2   | 4          | 2  | _  | _  | _  | _   | 5   | _  | 2   | 9      | 2   | 13    | 0.04                       |
| Liberia                          | Women  | 3   | 2          | _  | 9  | 13 | _  | 1   | 4   | 1  | 13  | 19     | 1   | 33    | 0.09                       |
|                                  | Men    | 2   | 11         | 3  | 23 | 21 | 1  | 1   | 12  | _  | 26  | 44     | 4   | 74    | 0.21                       |
|                                  | All    | 5   | 13         | 3  | 32 | 34 | 1  | 2   | 16  | 1  | 39  | 63     | 5   | 107   | 0.30                       |
| Libya                            | Women  | 1   | 2          | _  | _  | _  | _  | _   | 8   | 1  | 1   | 10     | 1   | 12    | 0.03                       |
|                                  | Men    | 1   | 1          | _  | _  | _  | _  | _   | 49  | 7  | 1   | 50     | 7   | 58    | 0.16                       |
|                                  | All    | 2   | 3          | _  | _  | _  | _  | _   | 57  | 8  | 2   | 60     | 8   | 70    | 0.20                       |

|                        |        |    | P+ |    |    | FS |    |    | GS+ |    |    | Totals |    |       |                            |
|------------------------|--------|----|----|----|----|----|----|----|-----|----|----|--------|----|-------|----------------------------|
| Country of nationality | Gender | PC | FT | TA | PC | FT | TA | PC | FT  | TA | PC | FT     | TA | Total | Percentage<br>of all staff |
| Liechtenstein          | Women  | _  | 1  | _  | _  | _  | _  | _  | _   | _  | _  | 1      | _  | 1     | 0.00                       |
|                        | Men    | _  | _  | _  | _  | _  | _  | _  | _   | _  | _  | _      | _  | _     | _                          |
|                        | All    | _  | 1  | _  | _  | _  | _  | _  | _   | _  | _  | 1      | _  | 1     | 0.00                       |
| Lithuania              | Women  | 4  | 7  | 2  | _  | _  | _  | _  | 7   | _  | 4  | 14     | 2  | 20    | 0.06                       |
|                        | Men    | 3  | 3  | _  | 1  | _  | _  | _  | _   | _  | 4  | 3      | _  | 7     | 0.02                       |
|                        | All    | 7  | 10 | 2  | 1  | _  | _  | _  | 7   | _  | 8  | 17     | 2  | 27    | 0.08                       |
| Luxembourg             | Women  | 1  | 5  | 1  | _  | _  | _  | _  | _   | _  | 1  | 5      | 1  | 7     | 0.02                       |
|                        | Men    | 3  | 3  | 1  | _  | _  | _  | _  | _   | _  | 3  | 3      | 1  | 7     | 0.02                       |
|                        | All    | 4  | 8  | 2  | _  | _  | _  | _  | _   | _  | 4  | 8      | 2  | 14    | 0.04                       |
| Madagascar             | Women  | 5  | 4  | 3  | _  | 1  | _  | 3  | 6   | _  | 8  | 11     | 3  | 22    | 0.06                       |
|                        | Men    | 4  | 1  | _  | 2  | 1  | _  | _  | 8   | _  | 6  | 10     | _  | 16    | 0.04                       |
|                        | All    | 9  | 5  | 3  | 2  | 2  | _  | 3  | 14  | _  | 14 | 21     | 3  | 38    | 0.11                       |
| Malawi                 | Women  | 3  | 6  | 2  | _  | _  | _  | 3  | 2   | _  | 6  | 8      | 2  | 16    | 0.04                       |
|                        | Men    | 17 | 7  | 2  | _  | _  | _  | _  | 5   | _  | 17 | 12     | 2  | 31    | 0.09                       |
|                        | All    | 20 | 13 | 4  | _  | _  | _  | 3  | 7   | _  | 23 | 20     | 4  | 47    | 0.13                       |
| Malaysia               | Women  | 11 | 10 | 2  | 2  | _  | _  | 2  | 2   | _  | 15 | 12     | 2  | 29    | 0.08                       |
|                        | Men    | 4  | 5  | 1  | 2  | 2  | _  | 2  | 7   | _  | 8  | 14     | 1  | 23    | 0.06                       |
|                        | All    | 15 | 15 | 3  | 4  | 2  | _  | 4  | 9   | _  | 23 | 26     | 3  | 52    | 0.15                       |
| Maldives               | Women  | 2  | 1  | _  | _  | _  | _  | _  | 4   | _  | 2  | 5      | _  | 7     | 0.02                       |
|                        | Men    | 2  | _  | _  | _  | _  | _  | _  | 1   | _  | 2  | 1      | _  | 3     | 0.01                       |
|                        | All    | 4  | 1  | _  | _  | _  | _  | _  | 5   | _  | 4  | 6      | _  | 10    | 0.03                       |
| Mali                   | Women  | 4  | 6  | 1  | 2  | 3  | _  | 1  | 168 | 4  | 7  | 177    | 5  | 189   | 0.53                       |
|                        | Men    | 4  | 9  | 3  | 1  | 3  | _  | _  | 707 | 15 | 5  | 719    | 18 | 742   | 2.07                       |
|                        | All    | 8  | 15 | 4  | 3  | 6  | _  | 1  | 875 | 19 | 12 | 896    | 23 | 931   | 2.60                       |
| Malta                  | Women  | 2  | _  | _  | _  | _  | _  | _  | 2   | _  | 2  | 2      | _  | 4     | 0.01                       |
|                        | Men    | 4  | _  | _  | _  | _  | _  | _  | _   | _  | 4  | _      | _  | 4     | 0.01                       |
|                        | All    | 6  | _  | _  | _  | _  | _  | _  | 2   | _  | 6  | 2      | _  | 8     | 0.02                       |
| Marshall Islands       | Women  | _  | _  | _  | _  | _  | _  | _  | _   | _  | _  | _      | _  | _     | _                          |
|                        | Men    | _  | _  | _  | _  | _  | _  | _  | _   | _  | _  | _      | _  | _     | _                          |
|                        | A11    | _  | _  | _  | _  | _  | _  | _  | _   | _  | _  | _      | _  | _     | _                          |

|                                  |        |    | $P^+$ |    |    | FS |    |    | GS+ |    |    | Totals |    |       |                            |
|----------------------------------|--------|----|-------|----|----|----|----|----|-----|----|----|--------|----|-------|----------------------------|
| Country of nationality           | Gender | PC | FT    | TA | PC | FT | TA | PC | FT  | TA | PC | FT     | TA | Total | Percentage<br>of all staff |
| Mauritania                       | Women  | -  | 2     | _  | _  | -  | 1  | 1  | 5   | _  | 1  | 7      | 1  | 9     | 0.03                       |
|                                  | Men    | 8  | 9     | 2  | _  | _  | _  | _  | 11  | _  | 8  | 20     | 2  | 30    | 0.08                       |
|                                  | All    | 8  | 11    | 2  | _  | _  | 1  | 1  | 16  | _  | 9  | 27     | 3  | 39    | 0.11                       |
| Mauritius                        | Women  | 5  | 7     | 1  | _  | 1  | _  | 1  | 6   | _  | 6  | 14     | 1  | 21    | 0.06                       |
|                                  | Men    | 6  | 3     | _  | 1  | _  | _  | _  | 2   | _  | 7  | 5      | _  | 12    | 0.03                       |
|                                  | All    | 11 | 10    | 1  | 1  | 1  | _  | 1  | 8   | _  | 13 | 19     | 1  | 33    | 0.09                       |
| Mexico                           | Women  | 26 | 23    | 10 | 1  | _  | _  | 13 | 43  | 8  | 40 | 66     | 18 | 124   | 0.35                       |
|                                  | Men    | 30 | 24    | 6  | _  | _  | _  | 8  | 30  | 2  | 38 | 54     | 8  | 100   | 0.28                       |
|                                  | All    | 56 | 47    | 16 | 1  | _  | _  | 21 | 73  | 10 | 78 | 120    | 26 | 224   | 0.63                       |
| Micronesia (Federated States of) | Women  | _  | _     | _  | _  | _  | _  | _  | _   | _  | _  | _      | _  | _     | _                          |
|                                  | Men    | 1  | _     | _  | _  | _  | _  | _  | _   | _  | 1  | _      | _  | 1     | 0.00                       |
|                                  | All    | 1  | _     | _  | _  | _  | _  | _  | _   | _  | 1  | _      | _  | 1     | 0.00                       |
| Monaco                           | Women  | _  | _     | _  | _  | _  | _  | _  | _   | _  | _  | _      | _  | _     | _                          |
|                                  | Men    | 1  | _     | _  | _  | _  | _  | _  | _   | _  | 1  | _      | _  | 1     | 0.00                       |
|                                  | All    | 1  | _     | _  | _  | _  | _  | _  | _   | _  | 1  | _      | _  | 1     | 0.00                       |
| Mongolia                         | Women  | 3  | 6     | 1  | 1  | 2  | _  | 2  | 6   | _  | 6  | 14     | 1  | 21    | 0.06                       |
|                                  | Men    | 4  | 3     | _  | _  | _  | _  | _  | 2   | _  | 4  | 5      | _  | 9     | 0.03                       |
|                                  | All    | 7  | 9     | 1  | 1  | 2  | _  | 2  | 8   | _  | 10 | 19     | 1  | 30    | 0.08                       |
| Montenegro                       | Women  | 3  | 2     | _  | _  | _  | _  | _  | 2   | _  | 3  | 4      | _  | 7     | 0.02                       |
|                                  | Men    | 3  | 1     | 1  | _  | _  | _  | _  | 4   | _  | 3  | 5      | 1  | 9     | 0.03                       |
|                                  | All    | 6  | 3     | 1  | _  | _  | _  | _  | 6   | _  | 6  | 9      | 1  | 16    | 0.04                       |
| Morocco                          | Women  | 19 | 11    | 8  | 5  | 8  | _  | 8  | 40  | 3  | 32 | 59     | 11 | 102   | 0.29                       |
|                                  | Men    | 33 | 12    | 6  | 21 | 24 | 1  | 3  | 112 | 1  | 57 | 148    | 8  | 213   | 0.60                       |
|                                  | All    | 52 | 23    | 14 | 26 | 32 | 1  | 11 | 152 | 4  | 89 | 207    | 19 | 315   | 0.88                       |
| Mozambique                       | Women  | _  | 1     | 1  | 4  | _  | _  | _  | 4   | _  | 4  | 5      | 1  | 10    | 0.03                       |
|                                  | Men    | 3  | 3     | 4  | _  | 1  | _  | _  | 5   | _  | 3  | 9      | 4  | 16    | 0.04                       |
|                                  | All    | 3  | 4     | 5  | 4  | 1  | _  | _  | 9   | _  | 7  | 14     | 5  | 26    | 0.07                       |
| Myanmar                          | Women  | 5  | 3     | 1  | _  | 1  | _  | 14 | 43  | _  | 19 | 47     | 1  | 67    | 0.19                       |
|                                  | Men    | 6  | 2     | 2  | 4  | _  | _  | 10 | 34  | _  | 20 | 36     | 2  | 58    | 0.16                       |
|                                  | All    | 11 | 5     | 3  | 4  | 1  | _  | 24 | 77  | _  | 39 | 83     | 3  | 125   | 0.35                       |

|                        |        |    | P+ |    |    | FS |    |    | GS+ |    |     | Totals |    |       |                            |
|------------------------|--------|----|----|----|----|----|----|----|-----|----|-----|--------|----|-------|----------------------------|
| Country of nationality | Gender | PC | FT | TA | PC | FT | TA | PC | FT  | TA | PC  | FT     | TA | Total | Percentage<br>of all staff |
| Namibia                | Women  | 2  | 2  | 1  | 1  | _  | _  | 2  | 4   | _  | 5   | 6      | 1  | 12    | 0.03                       |
|                        | Men    | 1  | 3  | _  | _  | 1  | _  | _  | 1   | _  | 1   | 5      | _  | 6     | 0.02                       |
|                        | All    | 3  | 5  | 1  | 1  | 1  | _  | 2  | 5   | _  | 6   | 11     | 1  | 18    | 0.05                       |
| Nauru                  | Women  | _  | _  | _  | _  | _  | _  | _  | _   | _  | _   | _      | _  | _     | _                          |
|                        | Men    | _  | _  | _  | _  | _  | _  | _  | _   | _  | _   | _      | _  | _     | _                          |
|                        | All    | _  | _  | _  | _  | _  | _  | _  | _   | _  | _   | _      | _  | _     | _                          |
| Nepal                  | Women  | 2  | 11 | 4  | 2  | 2  | _  | _  | 11  | _  | 4   | 24     | 4  | 32    | 0.09                       |
|                        | Men    | 29 | 51 | 7  | 14 | 25 | 1  | 4  | 15  | _  | 47  | 91     | 8  | 146   | 0.41                       |
|                        | All    | 31 | 62 | 11 | 16 | 27 | 1  | 4  | 26  | _  | 51  | 115    | 12 | 178   | 0.50                       |
| Netherlands            | Women  | 17 | 47 | 9  | _  | _  | 1  | 5  | 22  | 3  | 22  | 69     | 13 | 104   | 0.29                       |
|                        | Men    | 42 | 47 | 7  | 2  | 10 | _  | 1  | 32  | 2  | 45  | 89     | 9  | 143   | 0.40                       |
|                        | All    | 59 | 94 | 16 | 2  | 10 | 1  | 6  | 54  | 5  | 67  | 158    | 22 | 247   | 0.69                       |
| New Zealand            | Women  | 9  | 17 | 2  | 3  | 1  | _  | _  | 1   | 1  | 12  | 19     | 3  | 34    | 0.10                       |
| New Zealand            | Men    | 15 | 13 | 1  | 11 | 1  | _  | 1  | _   | _  | 27  | 14     | 1  | 42    | 0.12                       |
|                        | All    | 24 | 30 | 3  | 14 | 2  | _  | 1  | 1   | 1  | 39  | 33     | 4  | 76    | 0.21                       |
| Nicaragua              | Women  | 2  | 2  | _  | 1  | _  | _  | 2  | _   | _  | 5   | 2      | _  | 7     | 0.02                       |
|                        | Men    | 1  | 1  | _  | _  | _  | _  | _  | 3   | _  | 1   | 4      | _  | 5     | 0.01                       |
|                        | All    | 3  | 3  | _  | 1  | _  | _  | 2  | 3   | _  | 6   | 6      | _  | 12    | 0.03                       |
| Niger                  | Women  | 3  | 7  | 1  | _  | 2  | 1  | 3  | 11  | 4  | 6   | 20     | 6  | 32    | 0.09                       |
|                        | Men    | 8  | 29 | 2  | 10 | 6  | 1  | 3  | 29  | 2  | 21  | 64     | 5  | 90    | 0.25                       |
|                        | All    | 11 | 36 | 3  | 10 | 8  | 2  | 6  | 40  | 6  | 27  | 84     | 11 | 122   | 0.34                       |
| Nigeria                | Women  | 13 | 28 | 8  | 9  | 2  | 1  | 7  | 26  | _  | 29  | 56     | 9  | 94    | 0.26                       |
|                        | Men    | 43 | 54 | 5  | 23 | 17 | _  | 5  | 51  | 1  | 71  | 122    | 6  | 199   | 0.56                       |
|                        | All    | 56 | 82 | 13 | 32 | 19 | 1  | 12 | 77  | 1  | 100 | 178    | 15 | 293   | 0.82                       |
| North Macedonia        | Women  | 2  | 6  | _  | 2  | -  | _  | 1  | 10  | -  | 5   | 16     | -  | 21    | 0.06                       |
|                        | Men    | 4  | 8  | _  | 2  | 3  | _  | 2  | 3   | _  | 8   | 14     | _  | 22    | 0.06                       |
|                        | All    | 6  | 14 | _  | 4  | 3  | _  | 3  | 13  | _  | 13  | 30     | _  | 43    | 0.12                       |
| Norway                 | Women  | 13 | 19 | _  | -  | _  | _  | 1  | 1   | _  | 14  | 20     | _  | 34    | 0.10                       |
|                        | Men    | 7  | 20 | 1  | 6  | 3  | _  | 2  | 1   | _  | 15  | 24     | 1  | 40    | 0.11                       |
|                        | All    | 20 | 39 | 1  | 6  | 3  | _  | 3  | 2   | _  | 29  | 44     | 1  | 74    | 0.21                       |

|                        |        |    | $P^+$ |    |    | FS |    |     | GS+ |    |     | Totals |    |       |                            |
|------------------------|--------|----|-------|----|----|----|----|-----|-----|----|-----|--------|----|-------|----------------------------|
| Country of nationality | Gender | PC | FT    | TA | PC | FT | TA | PC  | FT  | TA | PC  | FT     | TA | Total | Percentage<br>of all staff |
| Oman                   | Women  | _  | _     | _  | _  | _  | _  | _   | _   | _  | _   | _      | _  | _     | _                          |
|                        | Men    | 1  | _     | _  | _  | _  | _  | _   | _   | _  | 1   | _      | _  | 1     | 0.00                       |
|                        | All    | 1  | _     | _  | _  | _  | _  | _   | _   | _  | 1   | _      | _  | 1     | 0.00                       |
| Pakistan               | Women  | 2  | 11    | 3  | 3  | 1  | _  | 3   | 18  | _  | 8   | 30     | 3  | 41    | 0.11                       |
|                        | Men    | 32 | 58    | 6  | 21 | 22 | 1  | 13  | 74  | 1  | 66  | 154    | 8  | 228   | 0.64                       |
|                        | All    | 34 | 69    | 9  | 24 | 23 | 1  | 16  | 92  | 1  | 74  | 184    | 11 | 269   | 0.75                       |
| Palau                  | Women  | _  | _     | _  | _  | _  | _  | _   | 1   | _  | _   | 1      | _  | 1     | 0.00                       |
|                        | Men    | _  | _     | _  | _  | _  | _  | _   | _   | _  | _   | _      | _  | _     | _                          |
|                        | All    | _  | _     | _  | _  | _  | _  | _   | 1   | _  | _   | 1      | _  | 1     | 0.00                       |
| Panama                 | Women  | 3  | 4     | 1  | _  | _  | _  | 9   | 20  | 1  | 12  | 24     | 2  | 38    | 0.11                       |
|                        | Men    | 2  | _     | _  | _  | _  | _  | _   | 15  | _  | 2   | 15     | _  | 17    | 0.05                       |
|                        | All    | 5  | 4     | 1  | _  | _  | _  | 9   | 35  | 1  | 14  | 39     | 2  | 55    | 0.15                       |
| Papua New Guinea       | Women  | _  | _     | _  | _  | _  | _  | _   | 6   | _  | _   | 6      | _  | 6     | 0.02                       |
| apua New Guinea        | Men    | 1  | _     | _  | 1  | _  | _  | _   | 3   | _  | 2   | 3      | _  | 5     | 0.01                       |
|                        | All    | 1  | _     | _  | 1  | _  | _  | _   | 9   | _  | 2   | 9      | _  | 11    | 0.03                       |
| Paraguay               | Women  | 3  | 2     | 1  | _  | _  | _  | 1   | 5   | _  | 4   | 7      | 1  | 12    | 0.03                       |
|                        | Men    | 4  | 2     | _  | _  | 2  | _  | _   | 4   | _  | 4   | 8      | _  | 12    | 0.03                       |
|                        | All    | 7  | 4     | 1  | _  | 2  | _  | 1   | 9   | _  | 8   | 15     | 1  | 24    | 0.07                       |
| Peru                   | Women  | 6  | 16    | 6  | 1  | _  | _  | 27  | 18  | 4  | 34  | 34     | 10 | 78    | 0.22                       |
|                        | Men    | 9  | 11    | 4  | 5  | _  | _  | 16  | 12  | _  | 30  | 23     | 4  | 57    | 0.16                       |
|                        | All    | 15 | 27    | 10 | 6  | _  | _  | 43  | 30  | 4  | 64  | 57     | 14 | 135   | 0.38                       |
| Philippines            | Women  | 25 | 29    | 5  | 25 | 23 | 2  | 110 | 117 | 11 | 160 | 169    | 18 | 347   | 0.97                       |
|                        | Men    | 22 | 39    | 5  | 53 | 32 | 2  | 43  | 63  | 4  | 118 | 134    | 11 | 263   | 0.74                       |
|                        | All    | 47 | 68    | 10 | 78 | 55 | 4  | 153 | 180 | 15 | 278 | 303    | 29 | 610   | 1.71                       |
| Poland                 | Women  | 12 | 21    | 4  | _  | _  | _  | 2   | 9   | 1  | 14  | 30     | 5  | 49    | 0.14                       |
|                        | Men    | 14 | 14    | 2  | 1  | 1  | _  | 1   | 8   | _  | 16  | 23     | 2  | 41    | 0.11                       |
|                        | All    | 26 | 35    | 6  | 1  | 1  | _  | 3   | 17  | 1  | 30  | 53     | 7  | 90    | 0.25                       |
| Portugal               | Women  | 9  | 28    | 3  | 2  | 6  | _  | 2   | 5   | _  | 13  | 39     | 3  | 55    | 0.15                       |
|                        | Men    | 15 | 23    | 6  | 3  | 10 | _  | 6   | 5   | 1  | 24  | 38     | 7  | 69    | 0.19                       |
|                        | All    | 24 | 51    | 9  | 5  | 16 | _  | 8   | 10  | 1  | 37  | 77     | 10 | 124   | 0.35                       |

|                                  |        |     | $P^+$ |    |    | FS |    |    | GS+ |    |     | Totals |    |       |                            |
|----------------------------------|--------|-----|-------|----|----|----|----|----|-----|----|-----|--------|----|-------|----------------------------|
| Country of nationality           | Gender | PC  | FT    | TA | PC | FT | TA | PC | FT  | TA | PC  | FT     | TA | Total | Percentage<br>of all staff |
| Qatar                            | Women  | _   | _     | _  | _  | _  | _  | _  | _   | _  | _   | _      | _  | _     | _                          |
|                                  | Men    | _   | 3     | 1  | _  | _  | _  | _  | 1   | _  | _   | 4      | 1  | 5     | 0.01                       |
|                                  | All    | _   | 3     | 1  | _  | _  | _  | _  | 1   | _  | _   | 4      | 1  | 5     | 0.01                       |
| Republic of Korea                | Women  | 22  | 45    | 13 | _  | 1  | _  | 4  | 19  | _  | 26  | 65     | 13 | 104   | 0.29                       |
|                                  | Men    | 22  | 25    | 1  | _  | 2  | _  | 2  | 7   | _  | 24  | 34     | 1  | 59    | 0.16                       |
|                                  | All    | 44  | 70    | 14 | _  | 3  | _  | 6  | 26  | _  | 50  | 99     | 14 | 163   | 0.46                       |
| Republic of Moldova              | Women  | 4   | 6     | -  | _  | _  | _  | 1  | 9   | _  | 5   | 15     | _  | 20    | 0.06                       |
|                                  | Men    | 1   | 9     | 3  | _  | _  | _  | _  | 8   | _  | 1   | 17     | 3  | 21    | 0.06                       |
|                                  | All    | 5   | 15    | 3  | _  | _  | _  | 1  | 17  | _  | 6   | 32     | 3  | 41    | 0.11                       |
| Romania                          | Women  | 11  | 26    | 9  | _  | 6  | 1  | 5  | 43  | _  | 16  | 75     | 10 | 101   | 0.28                       |
|                                  | Men    | 14  | 25    | 3  | 5  | 74 | 3  | 10 | 36  | 1  | 29  | 135    | 7  | 171   | 0.48                       |
|                                  | All    | 25  | 51    | 12 | 5  | 80 | 4  | 15 | 79  | 1  | 45  | 210    | 17 | 272   | 0.76                       |
| Russian Federation               | Women  | 63  | 46    | 30 | 13 | 6  | _  | 55 | 62  | 5  | 131 | 114    | 35 | 280   | 0.78                       |
| ussian Federation                | Men    | 117 | 58    | 43 | 15 | 11 | _  | 6  | 13  | 2  | 138 | 82     | 45 | 265   | 0.74                       |
|                                  | All    | 180 | 104   | 73 | 28 | 17 | _  | 61 | 75  | 7  | 269 | 196    | 80 | 545   | 1.52                       |
| Rwanda                           | Women  | 4   | 13    | 6  | 7  | 9  | 2  | 7  | 12  | 2  | 18  | 34     | 10 | 62    | 0.17                       |
|                                  | Men    | 13  | 39    | 14 | 18 | 17 | _  | 2  | 13  | 6  | 33  | 69     | 20 | 122   | 0.34                       |
|                                  | All    | 17  | 52    | 20 | 25 | 26 | 2  | 9  | 25  | 8  | 51  | 103    | 30 | 184   | 0.51                       |
| Saint Kitts and Nevis            | Women  | 4   | _     | _  | _  | _  | _  | _  | _   | _  | 4   | _      | _  | 4     | 0.01                       |
|                                  | Men    | 2   | _     | _  | _  | _  | _  | _  | 1   | _  | 2   | 1      | _  | 3     | 0.01                       |
|                                  | All    | 6   | _     | _  | _  | _  | _  | _  | 1   | _  | 6   | 1      | _  | 7     | 0.02                       |
| Saint Lucia                      | Women  | 1   | 2     | _  | _  | _  | _  | 1  | 2   | 1  | 2   | 4      | 1  | 7     | 0.02                       |
|                                  | Men    | 1   | 2     | _  | _  | _  | _  | _  | _   | _  | 1   | 2      | _  | 3     | 0.01                       |
|                                  | All    | 2   | 4     | _  | _  | _  | _  | 1  | 2   | 1  | 3   | 6      | 1  | 10    | 0.03                       |
| Saint Vincent and the Grenadines | Women  | 1   | 1     | _  | -  | -  | _  | _  | 1   | -  | 1   | 2      | -  | 3     | 0.01                       |
|                                  | Men    | _   | _     | _  | _  | _  | _  | 1  | _   | _  | 1   | _      | _  | 1     | 0.00                       |
|                                  | All    | 1   | 1     | _  | _  | _  | _  | 1  | 1   | _  | 2   | 2      | _  | 4     | 0.01                       |
| Samoa                            | Women  | _   | _     | _  | 2  | _  | _  | _  | 5   | _  | 2   | 5      | _  | 7     | 0.02                       |
|                                  | Men    | 2   | 1     | _  | 1  | _  | _  | _  | 3   | 1  | 3   | 4      | 1  | 8     | 0.02                       |
|                                  | All    | 2   | 1     |    | 3  | _  |    |    | 8   | 1  | 5   | 9      | 1  | 15    | 0.04                       |

A/77/580

|                        |        |    | P+ |    |    | FS |    |    | GS+ |    |     | Totals |    |       |                            |
|------------------------|--------|----|----|----|----|----|----|----|-----|----|-----|--------|----|-------|----------------------------|
| Country of nationality | Gender | PC | FT | TA | PC | FT | TA | PC | FT  | TA | PC  | FT     | TA | Total | Percentage<br>of all staff |
| San Marino             | Women  | 3  | _  | _  | _  | _  | -  | -  | _   | -  | 3   | _      | _  | 3     | 0.01                       |
|                        | Men    | _  | _  | _  | _  | _  | _  | _  | _   | _  | _   | _      | _  | _     | _                          |
|                        | All    | 3  | _  | _  | _  | _  | _  | _  | _   | _  | 3   | _      | _  | 3     | 0.01                       |
| Sao Tome and Principe  | Women  | _  | _  | _  | 1  | -  | _  | _  | 1   | _  | 1   | 1      | _  | 2     | 0.01                       |
|                        | Men    | _  | _  | _  | _  | _  | _  | _  | 5   | _  | _   | 5      | _  | 5     | 0.01                       |
|                        | All    | _  | _  | _  | 1  | _  | _  | _  | 6   | _  | 1   | 6      | _  | 7     | 0.02                       |
| Saudi Arabia           | Women  | 3  | 9  | _  | _  | _  | _  | _  | 4   | 1  | 3   | 13     | 1  | 17    | 0.05                       |
|                        | Men    | _  | 5  | _  | _  | _  | _  | _  | 3   | _  | _   | 8      | _  | 8     | 0.02                       |
|                        | All    | 3  | 14 | _  | _  | _  | _  | _  | 7   | 1  | 3   | 21     | 1  | 25    | 0.07                       |
| Senegal                | Women  | 11 | 15 | 3  | 2  | 4  | _  | 3  | 51  | _  | 16  | 70     | 3  | 89    | 0.25                       |
|                        | Men    | 16 | 44 | 9  | 6  | 7  | 4  | 5  | 60  | _  | 27  | 111    | 13 | 151   | 0.42                       |
|                        | All    | 27 | 59 | 12 | 8  | 11 | 4  | 8  | 111 | _  | 43  | 181    | 16 | 240   | 0.67                       |
| Serbia                 | Women  | 7  | 16 | 5  | 17 | 13 | 2  | 3  | 100 | 3  | 27  | 129    | 10 | 166   | 0.46                       |
|                        | Men    | 14 | 24 | 4  | 46 | 37 | 1  | 9  | 151 | 2  | 69  | 212    | 7  | 288   | 0.81                       |
|                        | All    | 21 | 40 | 9  | 63 | 50 | 3  | 12 | 251 | 5  | 96  | 341    | 17 | 454   | 1.27                       |
| Seychelles             | Women  | 1  | 1  | _  | 1  | _  | _  | 1  | _   | _  | 3   | 1      | _  | 4     | 0.01                       |
|                        | Men    | 3  | 2  | _  | _  | _  | _  | _  | 1   | _  | 3   | 3      | _  | 6     | 0.02                       |
|                        | All    | 4  | 3  | _  | 1  | _  | _  | 1  | 1   | _  | 6   | 4      | _  | 10    | 0.03                       |
| Sierra Leone           | Women  | 2  | 13 | 1  | 32 | 5  | 1  | 1  | 1   | _  | 35  | 19     | 2  | 56    | 0.16                       |
|                        | Men    | 19 | 26 | 1  | 46 | 32 | 2  | _  | 9   | _  | 65  | 67     | 3  | 135   | 0.38                       |
|                        | All    | 21 | 39 | 2  | 78 | 37 | 3  | 1  | 10  | _  | 100 | 86     | 5  | 191   | 0.53                       |
| Singapore              | Women  | 11 | 8  | 3  | _  | _  | _  | _  | 2   | _  | 11  | 10     | 3  | 24    | 0.07                       |
|                        | Men    | 7  | 1  | _  | _  | _  | _  | _  | _   | _  | 7   | 1      | _  | 8     | 0.02                       |
|                        | All    | 18 | 9  | 3  | _  | _  | _  | _  | 2   | _  | 18  | 11     | 3  | 32    | 0.09                       |
| Slovakia               | Women  | 3  | 10 | 2  | _  | _  | _  | 2  | 7   | _  | 5   | 17     | 2  | 24    | 0.07                       |
|                        | Men    | 2  | 4  | 2  | _  | _  | _  | 4  | 1   | 1  | 6   | 5      | 3  | 14    | 0.04                       |
|                        | All    | 5  | 14 | 4  | _  | _  | _  | 6  | 8   | 1  | 11  | 22     | 5  | 38    | 0.11                       |
| Slovenia               | Women  | 6  | 3  | _  | _  | 1  | _  | 1  | 2   | _  | 7   | 6      | _  | 13    | 0.04                       |
|                        | Men    | 4  | 2  | 3  | _  | 1  | _  | 1  | 4   | _  | 5   | 7      | 3  | 15    | 0.04                       |
|                        | All    | 10 | 5  | 3  | _  | 2  | _  | 2  | 6   | _  | 12  | 13     | 3  | 28    | 0.08                       |

|                        |        |    | $P^+$ |    |    | FS |    |     | GS+ |    |     | Totals |    |       |                            |
|------------------------|--------|----|-------|----|----|----|----|-----|-----|----|-----|--------|----|-------|----------------------------|
| Country of nationality | Gender | PC | FT    | TA | PC | FT | TA | PC  | FT  | TA | PC  | FT     | TA | Total | Percentage<br>of all staff |
| Syrian Arab Republic   | Women  | 6  | 9     | 2  | 6  | 3  | _  | _   | 49  | 10 | 12  | 61     | 12 | 85    | 0.24                       |
|                        | Men    | 7  | 13    | 8  | 4  | 6  | _  | 12  | 131 | 5  | 23  | 150    | 13 | 186   | 0.52                       |
|                        | All    | 13 | 22    | 10 | 10 | 9  | _  | 12  | 180 | 15 | 35  | 211    | 25 | 271   | 0.76                       |
| Tajikistan             | Women  | 1  | 1     | _  | 5  | 1  | 1  | 2   | 2   | 1  | 8   | 4      | 2  | 14    | 0.04                       |
|                        | Men    | 10 | 6     | 1  | 11 | 3  | _  | 1   | 6   | _  | 22  | 15     | 1  | 38    | 0.11                       |
|                        | All    | 11 | 7     | 1  | 16 | 4  | 1  | 3   | 8   | 1  | 30  | 19     | 3  | 52    | 0.15                       |
| Thailand               | Women  | 8  | 8     | 2  | 1  | _  | _  | 94  | 127 | 5  | 103 | 135    | 7  | 245   | 0.69                       |
|                        | Men    | 5  | 7     | _  | 4  | 1  | _  | 52  | 99  | 1  | 61  | 107    | 1  | 169   | 0.47                       |
|                        | All    | 13 | 15    | 2  | 5  | 1  | _  | 146 | 226 | 6  | 164 | 242    | 8  | 414   | 1.16                       |
| Timor-Leste            | Women  | _  | _     | _  | _  | 1  | 1  | _   | 3   | _  | _   | 4      | 1  | 5     | 0.01                       |
|                        | Men    | _  | _     | _  | 7  | 5  | 1  | _   | 6   | _  | 7   | 11     | 1  | 19    | 0.05                       |
|                        | All    | _  | _     | _  | 7  | 6  | 2  | _   | 9   | _  | 7   | 15     | 2  | 24    | 0.07                       |
| Togo                   | Women  | 2  | 4     | 1  | 1  | _  | _  | 2   | 4   | _  | 5   | 8      | 1  | 14    | 0.04                       |
|                        | Men    | 8  | 17    | 9  | _  | 1  | _  | 1   | 5   | _  | 9   | 23     | 9  | 41    | 0.11                       |
|                        | All    | 10 | 21    | 10 | 1  | 1  | _  | 3   | 9   | _  | 14  | 31     | 10 | 55    | 0.15                       |
| Tonga                  | Women  | 2  | _     | _  | _  | _  | _  | _   | _   | _  | 2   | _      | _  | 2     | 0.01                       |
|                        | Men    | 1  | _     | _  | _  | _  | _  | _   | 1   | _  | 1   | 1      | _  | 2     | 0.01                       |
|                        | All    | 3  | _     | _  | _  | _  | _  | _   | 1   | _  | 3   | 1      | -  | 4     | 0.01                       |
| Trinidad and Tobago    | Women  | 11 | 5     | 3  | 3  | 1  | _  | 24  | 29  | 1  | 38  | 35     | 4  | 77    | 0.22                       |
|                        | Men    | 8  | 11    | 1  | 21 | 4  | _  | 15  | 16  | _  | 44  | 31     | 1  | 76    | 0.21                       |
|                        | All    | 19 | 16    | 4  | 24 | 5  | _  | 39  | 45  | 1  | 82  | 66     | 5  | 153   | 0.43                       |
| Tunisia                | Women  | 7  | 15    | 6  | 2  | _  | _  | 4   | 14  | _  | 13  | 29     | 6  | 48    | 0.13                       |
|                        | Men    | 11 | 27    | 7  | 4  | 4  | _  | 5   | 13  | _  | 20  | 44     | 7  | 71    | 0.20                       |
|                        | All    | 18 | 42    | 13 | 6  | 4  | _  | 9   | 27  | _  | 33  | 73     | 13 | 119   | 0.33                       |
| Türkiye                | Women  | 15 | 18    | 3  | _  | 1  | _  | _   | 17  | _  | 15  | 36     | 3  | 54    | 0.15                       |
|                        | Men    | 15 | 24    | 2  | _  | 2  | _  | 2   | 31  | _  | 17  | 57     | 2  | 76    | 0.21                       |
|                        | All    | 30 | 42    | 5  | _  | 3  | _  | 2   | 48  | _  | 32  | 93     | 5  | 130   | 0.36                       |
| Turkmenistan           | Women  | 2  | 3     | _  | _  | _  | _  | _   | 8   | _  | 2   | 11     | _  | 13    | 0.04                       |
|                        | Men    | 1  | 3     | _  | _  | _  | _  | _   | 20  | _  | 1   | 23     | _  | 24    | 0.07                       |
|                        | All    | 3  | 6     | _  | _  | _  | _  | _   | 28  | _  | 3   | 34     | _  | 37    | 0.10                       |

|                                    |        |       | P+    |       |       | FS    |    |       | GS+    |     |       | Totals |       |        |                            |
|------------------------------------|--------|-------|-------|-------|-------|-------|----|-------|--------|-----|-------|--------|-------|--------|----------------------------|
| Country of nationality             | Gender | PC    | FT    | TA    | PC    | FT    | TA | PC    | FT     | TA  | PC    | FT     | TA    | Total  | Percentage<br>of all staff |
| Venezuela (Bolivarian Republic of) | Women  | 5     | 6     | 4     | _     | _     | -  | 2     | 13     | 2   | 7     | 19     | 6     | 32     | 0.09                       |
|                                    | Men    | 9     | 9     | 2     | 1     | 1     | _  | 1     | 16     | 2   | 11    | 26     | 4     | 41     | 0.11                       |
|                                    | All    | 14    | 15    | 6     | 1     | 1     | _  | 3     | 29     | 4   | 18    | 45     | 10    | 73     | 0.20                       |
| Viet Nam                           | Women  | 6     | 2     | _     | _     | _     | _  | 3     | 7      | _   | 9     | 9      | _     | 18     | 0.05                       |
|                                    | Men    | 4     | 4     | 1     | _     | _     | _  | _     | 3      | _   | 4     | 7      | 1     | 12     | 0.03                       |
|                                    | All    | 10    | 6     | 1     | _     | _     | _  | 3     | 10     | _   | 13    | 16     | 1     | 30     | 0.08                       |
| Yemen                              | Women  | 2     | 2     | 2     | _     | _     | _  | 1     | 20     | 3   | 3     | 22     | 5     | 30     | 0.08                       |
|                                    | Men    | 4     | 7     | 5     | 1     | 4     | 1  | 2     | 130    | 9   | 7     | 141    | 15    | 163    | 0.46                       |
|                                    | All    | 6     | 9     | 7     | 1     | 4     | 1  | 3     | 150    | 12  | 10    | 163    | 20    | 193    | 0.54                       |
| Zambia                             | Women  | 3     | 17    | 1     | 2     | _     | _  | 4     | 8      | _   | 9     | 25     | 1     | 35     | 0.10                       |
|                                    | Men    | 6     | 13    | 1     | 4     | 2     | _  | 2     | 9      | _   | 12    | 24     | 1     | 37     | 0.10                       |
|                                    | All    | 9     | 30    | 2     | 6     | 2     | _  | 6     | 17     | _   | 21    | 49     | 2     | 72     | 0.20                       |
| Zimbabwe                           | Women  | 4     | 21    | 5     | 7     | 3     | _  | 3     | 5      | _   | 14    | 29     | 5     | 48     | 0.13                       |
|                                    | Men    | 25    | 27    | 3     | 12    | 5     | 1  | 2     | 6      | _   | 39    | 38     | 4     | 81     | 0.23                       |
|                                    | All    | 29    | 48    | 8     | 19    | 8     | 1  | 5     | 11     | _   | 53    | 67     | 9     | 129    | 0.36                       |
| Subtotal                           | Women  | 2 341 | 3 091 | 957   | 477   | 383   | 31 | 1 867 | 4 864  | 344 | 4 685 | 8 338  | 1 332 | 14 355 | 40.14                      |
|                                    | Men    | 2 734 | 3 679 | 798   | 1 120 | 1 059 | 45 | 1 404 | 10 093 | 294 | 5 258 | 14 831 | 1 137 | 21 226 | 59.35                      |
|                                    | All    | 5 075 | 6 770 | 1 755 | 1 597 | 1 442 | 76 | 3 271 | 14 957 | 638 | 9 943 | 23 169 | 2 469 | 35 581 | 99.49                      |
| State of Palestine                 | Women  | 2     | 5     | _     | 3     | 3     | _  | _     | 28     | 2   | 5     | 36     | 2     | 43     | 0.12                       |
|                                    | Men    | 8     | 20    | 4     | 9     | 9     | _  | 5     | 64     | 2   | 22    | 93     | 6     | 121    | 0.34                       |
|                                    | All    | 10    | 25    | 4     | 12    | 12    | _  | 5     | 92     | 4   | 27    | 129    | 8     | 164    | 0.46                       |
| Stateless                          | Women  | _     | 2     | _     | _     | _     | -  | -     | _      | -   | -     | 2      | -     | 2      | 0.01                       |
|                                    | Men    | _     | _     | _     | _     | _     | _  | 9     | 6      | _   | 9     | 6      | _     | 15     | 0.04                       |
|                                    | All    | _     | 2     | _     |       | _     | _  | 9     | 6      |     | 9     | 8      | _     | 17     | 0.05                       |
| Total                              | Women  | 2 343 | 3 098 | 957   | 480   | 386   | 31 | 1 867 | 4 892  | 346 | 4 690 | 8 376  | 1 334 | 14 400 | 40.27                      |
|                                    | Men    | 2 742 | 3 699 | 802   | 1 129 | 1 068 | 45 | 1 418 | 10 163 | 296 | 5 289 | 14 930 | 1 143 | 21 362 | 59.73                      |
|                                    | All    | 5 085 | 6 797 | 1 759 | 1 609 | 1 454 | 76 | 3 285 | 15 055 | 642 | 9 979 | 23 306 | 2 477 | 35 762 | 100.00                     |

Table 1.B

All staff by entity, location, gender, category and appointment type as at 31 December 2021

(Population: 35,762)

|                             |                        |          |    | $P^+$ |    |    | FS |    |    | GS+ |    |    | Totals |    |       |                            |
|-----------------------------|------------------------|----------|----|-------|----|----|----|----|----|-----|----|----|--------|----|-------|----------------------------|
| Entity                      |                        | Gender   | PC | FT    | TA | PC | FT | TA | PC | FT  | TA | PC | FT     | TA | Total | Percentage<br>of all staff |
| Departments/offices, region | onal commissions and t | ribunals |    |       |    |    |    |    |    |     |    |    |        |    |       |                            |
| Departments/offices         |                        |          |    |       |    |    |    |    |    |     |    |    |        |    |       |                            |
| ACABQ-SEC                   | Headquarters           | Women    | 5  | 1     | _  | _  | _  | _  | 1  | 2   | _  | 6  | 3      | _  | 9     | 0.03                       |
|                             |                        | Men      | 1  | 2     | _  | _  | _  | _  | _  | _   | _  | 1  | 2      | _  | 3     | 0.01                       |
|                             |                        | All      | 6  | 3     | _  | _  | _  | _  | 1  | 2   | _  | 7  | 5      | _  | 12    | 0.03                       |
|                             | Other offices          | Women    | _  | _     | _  | _  | _  | _  | _  | _   | _  | _  | _      | _  | _     | _                          |
|                             |                        | Men      | _  | _     | _  | _  | _  | _  | _  | _   | _  | _  | _      | _  | _     | _                          |
|                             |                        | All      | _  | _     | _  | _  | _  | _  | _  | _   | _  | _  | _      | _  | _     | _                          |
|                             | Subtotal               | Women    | 5  | 1     | _  | _  | _  | _  | 1  | 2   | _  | 6  | 3      | _  | 9     | 0.03                       |
|                             |                        | Men      | 1  | 2     | _  | _  | _  | _  | _  | _   | _  | 1  | 2      | _  | 3     | 0.01                       |
|                             |                        | All      | 6  | 3     | _  | _  | _  | _  | 1  | 2   | _  | 7  | 5      | _  | 12    | 0.03                       |
| BOA-SEC                     | Headquarters           | Women    | 1  | 1     | _  | _  | _  | _  | 2  | 1   | _  | 3  | 2      | _  | 5     | 0.01                       |
|                             |                        | Men      | _  | _     | _  | _  | _  | _  | 1  | 1   | _  | 1  | 1      | _  | 2     | 0.01                       |
|                             |                        | All      | 1  | 1     | _  | _  | _  | _  | 3  | 2   | _  | 4  | 3      | _  | 7     | 0.02                       |
|                             | Other offices          | Women    | _  | _     | _  | _  | _  | _  | _  | _   | _  | _  | _      | _  | _     | _                          |
|                             |                        | Men      | _  | _     | _  | _  | _  | _  | _  | _   | _  | _  | _      | _  | _     | _                          |
|                             |                        | All      | _  | _     | _  | _  | _  | _  | _  | _   | _  | _  | _      | _  | _     | _                          |
|                             | Subtotal               | Women    | 1  | 1     | _  | _  | _  | _  | 2  | 1   | _  | 3  | 2      | _  | 5     | 0.01                       |
|                             |                        | Men      | _  | _     | _  | _  | _  | _  | 1  | 1   | _  | 1  | 1      | _  | 2     | 0.01                       |
|                             |                        | All      | 1  | 1     | _  | _  | _  | _  | 3  | 2   | _  | 4  | 3      | _  | 7     | 0.02                       |
| CTED                        | Headquarters           | Women    | 7  | 12    | 5  | _  | _  | _  | 1  | 6   | _  | 8  | 18     | 5  | 31    | 0.09                       |
|                             |                        | Men      | 9  | 10    | _  | _  | _  | _  | 1  | _   | _  | 10 | 10     | _  | 20    | 0.06                       |
|                             |                        | All      | 16 | 22    | 5  | _  | _  | _  | 2  | 6   | _  | 18 | 28     | 5  | 51    | 0.14                       |
|                             | Other offices          | Women    | _  | _     | _  | _  | _  | _  | _  | _   | _  | _  | _      | _  | _     | _                          |
|                             |                        | Men      | _  | _     | _  | _  | _  | _  | _  | _   | _  | _  | _      | _  | _     | _                          |
|                             |                        | All      | _  | _     | _  | _  | _  | _  | _  | _   | _  | _  | _      | _  | _     | _                          |
|                             | Subtotal               | Women    | 7  | 12    | 5  | _  | _  | _  | 1  | 6   | _  | 8  | 18     | 5  | 31    | 0.09                       |
|                             |                        | Men      | 9  | 10    | _  | _  | _  | _  | 1  | _   | _  | 10 | 10     | _  | 20    | 0.06                       |
|                             |                        | All      | 16 | 22    | 5  | _  | _  | _  | 2  | 6   | _  | 18 | 28     | 5  | 51    | 0.14                       |

|       |               |        |     | $P^+$ |     |    | FS |    |     | GS+ |    |       | Totals |     |       |                            |
|-------|---------------|--------|-----|-------|-----|----|----|----|-----|-----|----|-------|--------|-----|-------|----------------------------|
| tity  |               | Gender | PC  | FT    | TA  | PC | FT | TA | PC  | FT  | TA | PC    | FT     | TA  | Total | Percentage<br>of all staff |
| DESA  | Headquarters  | Women  | 109 | 183   | 7   | _  | _  | _  | 72  | 46  | 1  | 181   | 229    | 8   | 418   | 1.17                       |
|       |               | Men    | 111 | 128   | 8   | _  | _  | _  | 30  | 28  | 1  | 141   | 156    | 9   | 306   | 0.86                       |
|       |               | All    | 220 | 311   | 15  | _  | _  | _  | 102 | 74  | 2  | 322   | 385    | 17  | 724   | 2.02                       |
|       | Other offices | Women  | 1   | 65    | 1   | _  | _  | _  | _   | 6   | _  | 1     | 71     | 1   | 73    | 0.20                       |
|       |               | Men    | 2   | 36    | _   | _  | _  | _  | _   | 6   | _  | 2     | 42     | _   | 44    | 0.12                       |
|       |               | All    | 3   | 101   | 1   | _  | _  | _  | _   | 12  | _  | 3     | 113    | 1   | 117   | 0.33                       |
|       | Subtotal      | Women  | 110 | 248   | 8   | -  | -  | -  | 72  | 52  | 1  | 182   | 300    | 9   | 491   | 1.37                       |
|       |               | Men    | 113 | 164   | 8   | _  | _  | _  | 30  | 34  | 1  | 143   | 198    | 9   | 350   | 0.98                       |
|       |               | All    | 223 | 412   | 16  | _  | _  | _  | 102 | 86  | 2  | 325   | 498    | 18  | 841   | 2.35                       |
| DGACM | Headquarters  | Women  | 478 | 47    | 230 | _  | _  | _  | 201 | 183 | 41 | 679   | 230    | 271 | 1 180 | 3.30                       |
|       |               | Men    | 416 | 29    | 177 | _  | _  | _  | 142 | 152 | 25 | 558   | 181    | 202 | 941   | 2.63                       |
|       |               | All    | 894 | 76    | 407 | _  | _  | _  | 343 | 335 | 66 | 1 237 | 411    | 473 | 2 121 | 5.93                       |
|       | Other offices | Women  | _   | _     | _   | _  | _  | _  | _   | _   | _  | _     | _      | _   | _     | -                          |
|       |               | Men    | 1   | _     | _   | _  | _  | _  | _   | _   | _  | 1     | _      | _   | 1     | 0.00                       |
|       |               | All    | 1   | _     | _   | _  | _  | _  | _   | _   | _  | 1     | _      | _   | 1     | 0.00                       |
|       | Subtotal      | Women  | 478 | 47    | 230 | _  | _  | _  | 201 | 183 | 41 | 679   | 230    | 271 | 1 180 | 3.30                       |
|       |               | Men    | 417 | 29    | 177 | _  | _  | _  | 142 | 152 | 25 | 559   | 181    | 202 | 942   | 2.63                       |
|       |               | All    | 895 | 76    | 407 | _  | _  | _  | 343 | 335 | 66 | 1 238 | 411    | 473 | 2 122 | 5.93                       |
| DGC   | Headquarters  | Women  | 101 | 31    | 27  | _  | _  | _  | 70  | 76  | 4  | 171   | 107    | 31  | 309   | 0.86                       |
|       |               | Men    | 63  | 43    | 14  | _  | _  | _  | 46  | 48  | 5  | 109   | 91     | 19  | 219   | 0.61                       |
|       |               | All    | 164 | 74    | 41  | _  | _  | _  | 116 | 124 | 9  | 280   | 198    | 50  | 528   | 1.48                       |
|       | Other offices | Women  | 3   | 10    | 3   | _  | _  | _  | 28  | 67  | _  | 31    | 77     | 3   | 111   | 0.31                       |
|       |               | Men    | 10  | 6     | 2   | _  | _  | _  | 32  | 37  | _  | 42    | 43     | 2   | 87    | 0.24                       |
|       |               | All    | 13  | 16    | 5   | _  | _  | _  | 60  | 104 | _  | 73    | 120    | 5   | 198   | 0.55                       |
|       | Subtotal      | Women  | 104 | 41    | 30  | _  | _  | -  | 98  | 143 | 4  | 202   | 184    | 34  | 420   | 1.17                       |
|       |               | Men    | 73  | 49    | 16  | _  | _  | _  | 78  | 85  | 5  | 151   | 134    | 21  | 306   | 0.86                       |
|       |               | All    | 177 | 90    | 46  | -  | -  | -  | 176 | 228 | 9  | 353   | 318    | 55  | 726   | 2.03                       |
| DMSPC | Headquarters  | Women  | 128 | 69    | 13  | _  | _  | _  | 66  | 94  | 2  | 194   | 163    | 15  | 372   | 1.04                       |
|       |               | Men    | 116 | 73    | 7   | _  | _  | _  | 27  | 24  | _  | 143   | 97     | 7   | 247   | 0.69                       |
|       |               | All    | 244 | 142   | 20  | _  | _  | _  | 93  | 118 | 2  | 337   | 260    | 22  | 619   | 1.73                       |

|        |               |        |     | $P^+$ |    | FS |    |    |     | GS+ |    |     | Totals |    |       | Davaantaa                 |
|--------|---------------|--------|-----|-------|----|----|----|----|-----|-----|----|-----|--------|----|-------|---------------------------|
| Entity |               | Gender | PC  | FT    | TA | PC | FT | TA | PC  | FT  | TA | PC  | FT     | TA | Total | Percentage<br>of all staf |
|        | Other offices | Women  | _   | _     | _  | _  | _  | _  | _   | 6   | _  | _   | 6      | _  | 6     | 0.02                      |
|        |               | Men    | 1   | _     | 1  | _  | _  | _  | 1   | 3   | _  | 2   | 3      | 1  | 6     | 0.02                      |
|        |               | All    | 1   |       | 1  | _  |    | _  | 1   | 9   | _  | 2   | 9      | 1  | 12    | 0.03                      |
|        | Subtotal      | Women  | 128 | 69    | 13 | -  | _  | _  | 66  | 100 | 2  | 194 | 169    | 15 | 378   | 1.06                      |
|        |               | Men    | 117 | 73    | 8  | _  | _  | _  | 28  | 27  | _  | 145 | 100    | 8  | 253   | 0.71                      |
|        |               | All    | 245 | 142   | 21 | _  | _  | _  | 94  | 127 | 2  | 339 | 269    | 23 | 631   | 1.76                      |
| DOS    | Headquarters  | Women  | 90  | 79    | 21 | _  | _  | _  | 115 | 120 | 11 | 205 | 199    | 32 | 436   | 1.22                      |
|        |               | Men    | 96  | 73    | 22 | _  | _  | _  | 99  | 123 | 7  | 195 | 196    | 29 | 420   | 1.17                      |
|        |               | All    | 186 | 152   | 43 | _  | _  | _  | 214 | 243 | 18 | 400 | 395    | 61 | 856   | 2.39                      |
|        | Other offices | Women  | _   | _     | _  | _  | _  | _  | _   | _   | _  | _   | _      | _  | _     | _                         |
|        |               | Men    | _   | _     | _  | _  | _  | _  | _   | _   | _  | _   | _      | _  | _     | -                         |
|        |               | All    | _   | _     | _  | _  | _  | _  | _   | _   | _  | _   | _      | _  | _     | _                         |
|        | Subtotal      | Women  | 90  | 79    | 21 | _  | _  | _  | 115 | 120 | 11 | 205 | 199    | 32 | 436   | 1.22                      |
|        |               | Men    | 96  | 73    | 22 | _  | _  | _  | 99  | 123 | 7  | 195 | 196    | 29 | 420   | 1.17                      |
|        |               | All    | 186 | 152   | 43 | _  | _  | _  | 214 | 243 | 18 | 400 | 395    | 61 | 856   | 2.39                      |
| DPO    | Headquarters  | Women  | 56  | 83    | 24 | _  | _  | _  | 15  | 46  | 3  | 71  | 129    | 27 | 227   | 0.63                      |
|        |               | Men    | 49  | 153   | 26 | _  | _  | _  | 7   | 20  | 3  | 56  | 173    | 29 | 258   | 0.72                      |
|        |               | All    | 105 | 236   | 50 | _  | _  | _  | 22  | 66  | 6  | 127 | 302    | 56 | 485   | 1.36                      |
|        | Other offices | Women  | 1   | 1     | _  | _  | _  | _  | _   | 3   | _  | 1   | 4      | _  | 5     | 0.01                      |
|        |               | Men    | 2   | 6     | 1  | _  | _  | _  | _   | 1   | _  | 2   | 7      | 1  | 10    | 0.03                      |
|        |               | All    | 3   | 7     | 1  | _  | _  | _  | _   | 4   | _  | 3   | 11     | 1  | 15    | 0.04                      |
|        | Subtotal      | Women  | 57  | 84    | 24 | -  | _  | _  | 15  | 49  | 3  | 72  | 133    | 27 | 232   | 0.65                      |
|        |               | Men    | 51  | 159   | 27 | _  | _  | _  | 7   | 21  | 3  | 58  | 180    | 30 | 268   | 0.75                      |
|        |               | All    | 108 | 243   | 51 | _  | _  | _  | 22  | 70  | 6  | 130 | 313    | 57 | 500   | 1.40                      |
| DPPA   | Headquarters  | Women  | 50  | 52    | 25 | _  | _  | _  | 29  | 61  | 7  | 79  | 113    | 32 | 224   | 0.63                      |
|        | •             | Men    | 52  | 55    | 20 | _  | _  | _  | 6   | 14  | 2  | 58  | 69     | 22 | 149   | 0.42                      |
|        |               | All    | 102 | 107   | 45 | _  | _  | _  | 35  | 75  | 9  | 137 | 182    | 54 | 373   | 1.04                      |

|        |               |        |     | P+  |    |    | FS |    |     | GS+   | Totals |     |       |    |       | D                        |
|--------|---------------|--------|-----|-----|----|----|----|----|-----|-------|--------|-----|-------|----|-------|--------------------------|
| ntity  |               | Gender | PC  | FT  | TA | PC | FT | TA | PC  | FT    | TA     | PC  | FT    | TA | Total | Percentag<br>of all staj |
|        | Other offices | Women  | 1   | 2   | 3  | _  | _  | _  | _   | 1     | _      | 1   | 3     | 3  | 7     | 0.02                     |
|        |               | Men    | 2   | 3   | 1  | _  | _  | _  | _   | _     | _      | 2   | 3     | 1  | 6     | 0.02                     |
|        |               | All    | 3   | 5   | 4  | _  | _  | _  | _   | 1     | _      | 3   | 6     | 4  | 13    | 0.04                     |
|        | Subtotal      | Women  | 51  | 54  | 28 | _  | _  | _  | 29  | 62    | 7      | 80  | 116   | 35 | 231   | 0.65                     |
|        |               | Men    | 54  | 58  | 21 | _  | _  | _  | 6   | 14    | 2      | 60  | 72    | 23 | 155   | 0.43                     |
|        |               | All    | 105 | 112 | 49 | _  | _  | _  | 35  | 76    | 9      | 140 | 188   | 58 | 386   | 1.08                     |
| DSS    | Headquarters  | Women  | 25  | 32  | 6  | _  | _  | _  | 52  | 142   | 2      | 77  | 174   | 8  | 259   | 0.72                     |
|        |               | Men    | 37  | 27  | 1  | _  | _  | _  | 171 | 313   | 3      | 208 | 340   | 4  | 552   | 1.54                     |
|        |               | All    | 62  | 59  | 7  | _  | _  | _  | 223 | 455   | 5      | 285 | 514   | 12 | 811   | 2.27                     |
|        | Other offices | Women  | 4   | 22  | 3  | _  | _  | _  | 19  | 94    | 7      | 23  | 116   | 10 | 149   | 0.42                     |
|        |               | Men    | 36  | 198 | 3  | _  | _  | _  | 92  | 486   | 1      | 128 | 684   | 4  | 816   | 2.23                     |
|        |               | All    | 40  | 220 | 6  | _  | _  | _  | 111 | 580   | 8      | 151 | 800   | 14 | 965   | 2.70                     |
|        | Subtotal      | Women  | 29  | 54  | 9  | _  | _  | -  | 71  | 236   | 9      | 100 | 290   | 18 | 408   | 1.14                     |
|        |               | Men    | 73  | 225 | 4  | _  | _  | _  | 263 | 799   | 4      | 336 | 1 024 | 8  | 1 368 | 3.83                     |
|        |               | All    | 102 | 279 | 13 | _  | _  | _  | 334 | 1 035 | 13     | 436 | 1 314 | 26 | 1 776 | 4.9                      |
| EOSG   | Headquarters  | Women  | 14  | 31  | 2  | _  | _  | _  | 17  | 20    | 4      | 31  | 51    | 6  | 88    | 0.2                      |
|        |               | Men    | 9   | 24  | 4  | _  | _  | _  | 1   | 11    | _      | 10  | 35    | 4  | 49    | 0.14                     |
|        |               | All    | 23  | 55  | 6  | _  | _  | _  | 18  | 31    | 4      | 41  | 86    | 10 | 137   | 0.38                     |
|        | Other offices | Women  | -   | _   | 1  | _  | _  | _  | _   | _     | _      | _   | _     | 1  | 1     | 0.00                     |
|        |               | Men    | _   | _   | 3  | _  | _  | _  | _   | _     | _      | _   | _     | 3  | 3     | 0.0                      |
|        |               | All    | _   | _   | 4  | _  | _  | _  | _   | _     | _      | _   | _     | 4  | 4     | 0.0                      |
|        | Subtotal      | Women  | 14  | 31  | 3  | _  | _  | _  | 17  | 20    | 4      | 31  | 51    | 7  | 89    | 0.25                     |
|        |               | Men    | 9   | 24  | 7  | _  | _  | _  | 1   | 11    | _      | 10  | 35    | 7  | 52    | 0.15                     |
|        |               | All    | 23  | 55  | 10 | _  | _  | _  | 18  | 31    | 4      | 41  | 86    | 14 | 141   | 0.39                     |
| ETHICS | Headquarters  | Women  | 3   | 3   | _  | _  | _  | _  | 2   | _     | _      | 5   | 3     | _  | 8     | 0.02                     |
|        |               | Men    | 1   | 2   | _  | _  | _  | _  | 1   | 1     | _      | 2   | 3     | _  | 5     | 0.0                      |
|        |               | All    | 4   | 5   | _  |    |    |    | 3   | 1     | _      | 7   | 6     | _  | 13    | 0.04                     |

|          |               |        |    | $P^+$ |    |    | FS |    |    | GS+ |    | Totals |    |    |       | Damana                  |
|----------|---------------|--------|----|-------|----|----|----|----|----|-----|----|--------|----|----|-------|-------------------------|
| Entity   |               | Gender | PC | FT    | TA | PC | FT | TA | PC | FT  | TA | PC     | FT | TA | Total | Percentag<br>of all sta |
|          | Other offices | Women  | _  | _     | _  | _  | _  | _  | _  | _   | _  | _      | _  | _  | _     | -                       |
|          |               | Men    | _  | _     | _  | _  | _  | _  | _  | _   | _  | _      | _  | _  | _     | -                       |
|          |               | All    | _  | _     | _  | _  | _  | _  | _  | _   | _  | _      | _  | _  | _     | -                       |
|          | Subtotal      | Women  | 3  | 3     | -  | -  | -  | -  | 2  | -   | -  | 5      | 3  | -  | 8     | 0.02                    |
|          |               | Men    | 1  | 2     | _  | _  | _  | _  | 1  | 1   | _  | 2      | 3  | _  | 5     | 0.0                     |
|          |               | All    | 4  | 5     | _  | _  | _  | _  | 3  | 1   | _  | 7      | 6  | _  | 13    | 0.0                     |
| GCO      | Headquarters  | Women  | 2  | 12    | 1  | _  | _  | _  | _  | 2   | _  | 2      | 14 | 1  | 17    | 0.0                     |
|          |               | Men    | _  | 2     | _  | _  | _  | _  | _  | 2   | _  | _      | 4  | _  | 4     | 0.0                     |
|          |               | All    | 2  | 14    | 1  | _  | _  | _  | _  | 4   | _  | 2      | 18 | 1  | 21    | 0.0                     |
|          | Other offices | Women  | _  | 3     | -  | _  | _  | _  | _  | _   | _  | _      | 3  | _  | 3     | 0.0                     |
|          |               | Men    | _  | 1     | _  | _  | _  | _  | _  | _   | _  | _      | 1  | _  | 1     | 0.0                     |
|          |               | All    | _  | 4     | _  | _  | _  | _  | _  | _   | _  | _      | 4  | _  | 4     | 0.0                     |
|          | Subtotal      | Women  | 2  | 15    | 1  | -  | _  | _  | _  | 2   | _  | 2      | 17 | 1  | 20    | 0.0                     |
|          |               | Men    | _  | 3     | _  | _  | _  | _  | _  | 2   | _  | _      | 5  | _  | 5     | 0.0                     |
|          |               | All    | 2  | 18    | 1  | _  | _  | _  | _  | 4   | _  | 2      | 22 | 1  | 25    | 0.0                     |
| HSU      | Headquarters  | Women  | 3  | 1     | 1  | _  | _  | _  | _  | 1   | _  | 3      | 2  | 1  | 6     | 0.0                     |
|          |               | Men    | _  | _     | 1  | _  | _  | _  | _  | _   | _  | _      | _  | 1  | 1     | 0.0                     |
|          |               | All    | 3  | 1     | 2  | _  | _  | _  | _  | 1   | _  | 3      | 2  | 2  | 7     | 0.02                    |
|          | Other offices | Women  | _  | _     | _  | _  | _  | _  | _  | _   | _  | _      | _  | _  | _     |                         |
|          |               | Men    | _  | _     | _  | _  | _  | _  | _  | _   | _  | _      | _  | _  | _     | -                       |
|          |               | All    | _  | _     | _  | _  | _  | _  | _  | _   | _  | _      | _  | _  | _     |                         |
|          | Subtotal      | Women  | 3  | 1     | 1  | _  | _  | _  | _  | 1   | _  | 3      | 2  | 1  | 6     | 0.02                    |
|          |               | Men    | _  | _     | 1  | _  | _  | _  | _  | _   | _  | _      | _  | 1  | 1     | 0.0                     |
|          |               | All    | 3  | 1     | 2  | _  | _  | _  | _  | 1   | _  | 3      | 2  | 2  | 7     | 0.02                    |
| IAAC-SEC | Headquarters  | Women  | _  | _     | _  | _  | _  | _  | _  | _   | _  | _      | _  | _  | _     | -                       |
|          | -             | Men    | 1  | _     | _  | _  | _  | _  | _  | _   | _  | 1      | _  | _  | 1     | 0.0                     |
|          |               | All    | 1  | _     | _  | _  | _  | _  | _  | _   | _  | 1      | _  | _  | 1     | 0.0                     |

|            |               |        |    | P+ |    |    | FS |    |    | GS+ |    |    | Totals |    |       | D                        |
|------------|---------------|--------|----|----|----|----|----|----|----|-----|----|----|--------|----|-------|--------------------------|
| ntity      |               | Gender | PC | FT | TA | PC | FT | TA | PC | FT  | TA | PC | FT     | TA | Total | Percentag<br>of all stag |
|            | Other offices | Women  | -  | _  | _  | _  | _  | _  | _  | _   | _  | _  | -      | _  | _     | -                        |
|            |               | Men    | _  | _  | _  | _  | _  | _  | _  | _   | _  | _  | _      | _  | _     | -                        |
|            |               | All    | _  | _  | _  | _  | _  | _  | _  | _   | _  | _  | _      | _  | _     | -                        |
|            | Subtotal      | Women  | -  | _  | -  | _  | _  | _  | _  | _   | _  | -  | _      | _  | _     | -                        |
|            |               | Men    | 1  | _  | _  | _  | _  | _  | _  | _   | _  | 1  | _      | _  | 1     | 0.00                     |
|            |               | All    | 1  | _  | _  | _  | _  | _  | _  | _   | _  | 1  | _      | _  | 1     | 0.00                     |
| IIIM-Syria | Headquarters  | Women  | 2  | 29 | 2  | _  | _  | _  | 2  | 5   | _  | 4  | 34     | 2  | 40    | 0.1                      |
|            |               | Men    | 4  | 18 | 4  | _  | _  | _  | _  | 1   | _  | 4  | 19     | 4  | 27    | 0.0                      |
|            |               | All    | 6  | 47 | 6  | _  | _  | _  | 2  | 6   | _  | 8  | 53     | 6  | 67    | 0.19                     |
|            | Other offices | Women  | _  | _  | _  | _  | _  | _  | _  | _   | _  | _  | _      | _  | _     | -                        |
|            |               | Men    | _  | _  | _  | _  | _  | _  | _  | _   | _  | _  | _      | _  | _     | -                        |
|            |               | All    | _  | _  | _  | _  | _  | _  | _  | _   | _  | _  | _      | _  | _     | -                        |
|            | Subtotal      | Women  | 2  | 29 | 2  | _  | _  | _  | 2  | 5   | _  | 4  | 34     | 2  | 40    | 0.1                      |
|            |               | Men    | 4  | 18 | 4  | _  | _  | _  | _  | 1   | _  | 4  | 19     | 4  | 27    | 0.08                     |
|            |               | All    | 6  | 47 | 6  | _  | _  | _  | 2  | 6   | _  | 8  | 53     | 6  | 67    | 0.19                     |
| IM-Myanmar | Headquarters  | Women  | 2  | 13 | 9  | _  | _  | _  | 2  | 4   | _  | 4  | 17     | 9  | 30    | 0.0                      |
|            |               | Men    | 4  | 13 | 4  | _  | _  | _  | _  | _   | _  | 4  | 13     | 4  | 21    | 0.0                      |
|            |               | All    | 6  | 26 | 13 | _  | _  | _  | 2  | 4   | _  | 8  | 30     | 13 | 51    | 0.14                     |
|            | Other offices | Women  | _  | _  | _  | _  | _  | _  | _  | _   | _  | _  | _      | _  | _     | -                        |
|            |               | Men    | _  | _  | _  | _  | _  | _  | _  | _   | _  | _  | _      | _  | _     | -                        |
|            |               | All    | _  | _  | _  | _  | _  | _  | _  | _   | _  | _  | _      | _  | _     | -                        |
|            | Subtotal      | Women  | 2  | 13 | 9  | _  | _  | _  | 2  | 4   | _  | 4  | 17     | 9  | 30    | 0.08                     |
|            |               | Men    | 4  | 13 | 4  | _  | _  | _  | _  | _   | _  | 4  | 13     | 4  | 21    | 0.00                     |
|            |               | All    | 6  | 26 | 13 | _  | _  | _  | 2  | 4   | _  | 8  | 30     | 13 | 51    | 0.1                      |
| OAJ        | Headquarters  | Women  | 5  | 11 | 2  | _  | _  | _  | 4  | 9   | 1  | 9  | 20     | 3  | 32    | 0.0                      |
|            | -             | Men    | 3  | 7  | 3  | _  | _  | _  | 1  | 1   | 1  | 4  | 8      | 4  | 16    | 0.0                      |
|            |               | All    | 8  | 18 | 5  | _  | _  | _  | 5  | 10  | 2  | 13 | 28     | 7  | 48    | 0.13                     |

|        |               |        |     | $P^+$ |     |    | FS |    |    | GS+   |    |     | Totals |     |       | ъ.                         |
|--------|---------------|--------|-----|-------|-----|----|----|----|----|-------|----|-----|--------|-----|-------|----------------------------|
| Entity |               | Gender | PC  | FT    | TA  | PC | FT | TA | PC | FT    | TA | PC  | FT     | TA  | Total | Percentage<br>of all staff |
|        | Other offices | Women  | _   | 2     | 1   | _  | _  | _  | _  | _     | _  | _   | 2      | 1   | 3     | 0.01                       |
|        |               | Men    | _   | _     | _   | _  | _  | _  | _  | _     | _  | _   | _      | _   | _     | _                          |
|        |               | All    | _   | 2     | 1   | _  | _  | _  | _  | _     | _  | _   | 2      | 1   | 3     | 0.01                       |
|        | Subtotal      | Women  | 5   | 13    | 3   | -  | -  | -  | 4  | 9     | 1  | 9   | 22     | 4   | 35    | 0.10                       |
|        |               | Men    | 3   | 7     | 3   | -  | -  | _  | 1  | 1     | 1  | 4   | 8      | 4   | 16    | 0.04                       |
|        |               | All    | 8   | 20    | 6   | _  | _  | _  | 5  | 10    | 2  | 13  | 30     | 8   | 51    | 0.14                       |
| ОСНА   | Headquarters  | Women  | 63  | 82    | 18  | _  | _  | _  | 39 | 44    | 13 | 102 | 126    | 31  | 259   | 0.72                       |
|        |               | Men    | 54  | 66    | 17  | _  | _  | _  | 19 | 28    | 3  | 73  | 94     | 20  | 187   | 0.52                       |
|        |               | All    | 117 | 148   | 35  | _  | _  | _  | 58 | 72    | 16 | 175 | 220    | 51  | 446   | 1.25                       |
|        | Other offices | Women  | 48  | 124   | 47  | _  | _  | -  | 13 | 286   | 13 | 61  | 410    | 60  | 531   | 1.48                       |
|        |               | Men    | 71  | 154   | 45  | _  | _  | _  | 21 | 766   | 12 | 92  | 920    | 57  | 1 069 | 2.99                       |
|        |               | All    | 119 | 278   | 92  | _  | _  | _  | 34 | 1 052 | 25 | 153 | 1 330  | 117 | 1 600 | 4.47                       |
|        | Subtotal      | Women  | 111 | 206   | 65  | -  | _  | -  | 52 | 330   | 26 | 163 | 536    | 91  | 790   | 2.21                       |
|        |               | Men    | 125 | 220   | 62  | _  | _  | _  | 40 | 794   | 15 | 165 | 1 014  | 77  | 1 256 | 3.51                       |
|        |               | All    | 236 | 426   | 127 | -  | _  | -  | 92 | 1 124 | 41 | 328 | 1 550  | 168 | 2 046 | 5.72                       |
| OCT    | Headquarters  | Women  | 7   | 32    | 10  | _  | _  | _  | 2  | 20    | _  | 9   | 52     | 10  | 71    | 0.20                       |
|        |               | Men    | 8   | 17    | 10  | _  | _  | _  | 1  | 11    | _  | 9   | 28     | 10  | 47    | 0.13                       |
|        |               | All    | 15  | 49    | 20  | _  | _  | _  | 3  | 31    | _  | 18  | 80     | 20  | 118   | 0.33                       |
|        | Other offices | Women  | _   | 7     | 3   | -  | -  | -  | _  | 5     | _  | -   | 12     | 3   | 15    | 0.04                       |
|        |               | Men    | 4   | 8     | 8   | _  | _  | _  | _  | 1     | 1  | 4   | 9      | 9   | 22    | 0.06                       |
|        |               | All    | 4   | 15    | 11  | _  | _  | _  | _  | 6     | 1  | 4   | 21     | 12  | 37    | 0.10                       |
|        | Subtotal      | Women  | 7   | 39    | 13  | -  | -  | -  | 2  | 25    | -  | 9   | 64     | 13  | 86    | 0.24                       |
|        |               | Men    | 12  | 25    | 18  | -  | _  | -  | 1  | 12    | 1  | 13  | 37     | 19  | 69    | 0.19                       |
|        |               | All    | 19  | 64    | 31  | _  | _  | _  | 3  | 37    | 1  | 22  | 101    | 32  | 155   | 0.43                       |
| ODA    | Headquarters  | Women  | 7   | 11    | 3   | _  | _  | _  | 12 | 4     | _  | 19  | 15     | 3   | 37    | 0.10                       |
|        |               | Men    | 16  | 8     | 1   | _  | _  | _  | 4  | 5     | 1  | 20  | 13     | 2   | 35    | 0.10                       |
|        |               | All    | 23  | 19    | 4   | _  | _  | _  | 16 | 9     | 1  | 39  | 28     | 5   | 72    | 0.20                       |

|        |               |        |     | $P^+$ |     |    | FS |    |     | GS+ |    |     | Totals |     |       | Danaant :                 |
|--------|---------------|--------|-----|-------|-----|----|----|----|-----|-----|----|-----|--------|-----|-------|---------------------------|
| ntity  |               | Gender | PC  | FT    | TA  | PC | FT | TA | PC  | FT  | TA | PC  | FT     | TA  | Total | Percentage<br>of all stag |
|        | Other offices | Women  | 1   | 2     | _   | _  | _  | _  | _   | 1   | _  | 1   | 3      | _   | 4     | 0.01                      |
|        |               | Men    | 2   | 1     | _   | _  | _  | _  | _   | 1   | _  | 2   | 2      | _   | 4     | 0.01                      |
|        |               | All    | 3   | 3     | _   | _  | _  | _  | _   | 2   | _  | 3   | 5      | _   | 8     | 0.02                      |
|        | Subtotal      | Women  | 8   | 13    | 3   | _  | _  | _  | 12  | 5   | _  | 20  | 18     | 3   | 41    | 0.11                      |
|        |               | Men    | 18  | 9     | 1   | _  | _  | -  | 4   | 6   | 1  | 22  | 15     | 2   | 39    | 0.11                      |
|        |               | All    | 26  | 22    | 4   | _  | _  | _  | 16  | 11  | 1  | 42  | 33     | 5   | 80    | 0.22                      |
| OHCHR  | Headquarters  | Women  | 166 | 174   | 60  | _  | _  | _  | 57  | 81  | 10 | 223 | 255    | 70  | 548   | 1.53                      |
|        |               | Men    | 119 | 88    | 36  | _  | _  | _  | 27  | 37  | 5  | 146 | 125    | 41  | 312   | 0.87                      |
|        |               | All    | 285 | 262   | 96  | _  | _  | _  | 84  | 118 | 15 | 369 | 380    | 111 | 860   | 2.40                      |
|        | Other offices | Women  | 40  | 84    | 22  | _  | _  | _  | 13  | 211 | 15 | 53  | 295    | 37  | 385   | 1.08                      |
|        |               | Men    | 39  | 94    | 27  | _  | _  | _  | 11  | 214 | 22 | 50  | 308    | 49  | 407   | 1.14                      |
|        |               | All    | 79  | 178   | 49  | _  | _  | _  | 24  | 425 | 37 | 103 | 603    | 86  | 792   | 2.21                      |
|        | Subtotal      | Women  | 206 | 258   | 82  | _  | _  | _  | 70  | 292 | 25 | 276 | 550    | 107 | 933   | 2.61                      |
|        |               | Men    | 158 | 182   | 63  | _  | _  | _  | 38  | 251 | 27 | 196 | 433    | 90  | 719   | 2.01                      |
|        |               | All    | 364 | 440   | 145 | _  | _  | _  | 108 | 543 | 52 | 472 | 983    | 197 | 1 652 | 4.62                      |
| OHRLLS | Headquarters  | Women  | 5   | 6     | _   | _  | _  | _  | 2   | 1   | 1  | 7   | 7      | 1   | 15    | 0.04                      |
|        |               | Men    | 7   | 5     | _   | _  | _  | _  | 1   | 2   | _  | 8   | 7      | _   | 15    | 0.04                      |
|        |               | All    | 12  | 11    | _   | _  | _  | _  | 3   | 3   | 1  | 15  | 14     | 1   | 30    | 0.08                      |
|        | Other offices | Women  | _   | _     | _   | _  | _  | _  | _   | _   | _  | _   | _      | _   | _     | _                         |
|        |               | Men    | _   | _     | _   | _  | _  | _  | _   | _   | _  | _   | _      | _   | _     | -                         |
|        |               | All    | _   | _     | _   | _  | _  | _  | _   | _   | _  | _   | _      | _   | _     | -                         |
|        | Subtotal      | Women  | 5   | 6     | _   | _  | _  | _  | 2   | 1   | 1  | 7   | 7      | 1   | 15    | 0.04                      |
|        |               | Men    | 7   | 5     | _   | _  | _  | _  | 1   | 2   | _  | 8   | 7      | _   | 15    | 0.04                      |
|        |               | All    | 12  | 11    | _   | _  | _  | _  | 3   | 3   | 1  | 15  | 14     | 1   | 30    | 0.08                      |
| OICT   | Headquarters  | Women  | 16  | 3     | 1   | _  | _  | _  | 25  | 14  | _  | 41  | 17     | 1   | 59    | 0.16                      |
|        |               | Men    | 47  | 25    | 3   | _  | _  | _  | 33  | 23  | _  | 80  | 48     | 3   | 131   | 0.3                       |
|        |               | All    | 63  | 28    | 4   | _  | _  | _  | 58  | 37  | _  | 121 | 65     | 4   | 190   | 0.53                      |

|        |               |        |    | $P^+$ |    |    | FS |    |    | GS+ |    |     | Totals |    |       |                            |
|--------|---------------|--------|----|-------|----|----|----|----|----|-----|----|-----|--------|----|-------|----------------------------|
| Entity |               | Gender | PC | FT    | TA | PC | FT | TA | PC | FT  | TA | PC  | FT     | TA | Total | Percentage<br>of all staff |
|        | Other offices | Women  | 1  | 1     | _  | _  | _  | _  | _  | 7   | _  | 1   | 8      | _  | 9     | 0.03                       |
|        |               | Men    | 9  | 13    | 1  | _  | _  | _  | _  | 5   | _  | 9   | 18     | 1  | 28    | 0.08                       |
|        |               | All    | 10 | 14    | 1  | _  | _  | _  | _  | 12  | _  | 10  | 26     | 1  | 37    | 0.10                       |
|        | Subtotal      | Women  | 17 | 4     | 1  | _  | _  | _  | 25 | 21  | _  | 42  | 25     | 1  | 68    | 0.19                       |
|        |               | Men    | 56 | 38    | 4  | _  | _  | _  | 33 | 28  | _  | 89  | 66     | 4  | 159   | 0.44                       |
|        |               | All    | 73 | 42    | 5  | _  | _  | _  | 58 | 49  | _  | 131 | 91     | 5  | 227   | 0.63                       |
| OIOS   | Headquarters  | Women  | 36 | 30    | 5  | _  | _  | _  | 19 | 11  | _  | 55  | 41     | 5  | 101   | 0.28                       |
|        |               | Men    | 44 | 31    | 4  | _  | _  | _  | 6  | 10  | _  | 50  | 41     | 4  | 95    | 0.27                       |
|        |               | All    | 80 | 61    | 9  | _  | _  | _  | 25 | 21  | _  | 105 | 82     | 9  | 196   | 0.55                       |
|        | Other offices | Women  | 5  | 10    | 1  | _  | 4  | _  | _  | 6   | _  | 5   | 20     | 1  | 26    | 0.07                       |
|        |               | Men    | 13 | 36    | _  | 3  | 3  | _  | _  | 2   | _  | 16  | 41     | _  | 57    | 0.16                       |
|        |               | All    | 18 | 46    | 1  | 3  | 7  | _  | _  | 8   | _  | 21  | 61     | 1  | 83    | 0.23                       |
|        | Subtotal      | Women  | 41 | 40    | 6  | -  | 4  | _  | 19 | 17  | _  | 60  | 61     | 6  | 127   | 0.36                       |
|        |               | Men    | 57 | 67    | 4  | 3  | 3  | _  | 6  | 12  | _  | 66  | 82     | 4  | 152   | 0.43                       |
|        |               | All    | 98 | 107   | 10 | 3  | 7  | _  | 25 | 29  | _  | 126 | 143    | 10 | 279   | 0.78                       |
| OLA    | Headquarters  | Women  | 33 | 30    | 6  | _  | _  | _  | 22 | 23  | _  | 55  | 53     | 6  | 114   | 0.32                       |
|        |               | Men    | 33 | 20    | 2  | _  | _  | _  | 6  | 7   | _  | 39  | 27     | 2  | 68    | 0.19                       |
|        |               | All    | 66 | 50    | 8  | _  | _  | _  | 28 | 30  | _  | 94  | 80     | 8  | 182   | 0.51                       |
|        | Other offices | Women  | _  | 1     | _  | _  | _  | _  | _  | _   | _  | _   | 1      | _  | 1     | 0.00                       |
|        |               | Men    | _  | 1     | _  | _  | _  | _  | _  | _   | _  | _   | 1      | _  | 1     | 0.00                       |
|        |               | All    | _  | 2     | _  | _  | _  | _  | _  | _   | _  | _   | 2      | _  | 2     | 0.01                       |
|        | Subtotal      | Women  | 33 | 31    | 6  | _  | _  | _  | 22 | 23  | _  | 55  | 54     | 6  | 115   | 0.32                       |
|        |               | Men    | 33 | 21    | 2  | _  | _  | _  | 6  | 7   | _  | 39  | 28     | 2  | 69    | 0.19                       |
|        |               | All    | 66 | 52    | 8  | _  | _  | _  | 28 | 30  | _  | 94  | 82     | 8  | 184   | 0.51                       |
| OOSA   | Headquarters  | Women  | 6  | 3     | 1  | _  | _  | _  | 1  | _   | _  | 7   | 3      | 1  | 11    | 0.03                       |
|        |               | Men    | 3  | 3     | 1  | _  | _  | _  | 2  | 3   | _  | 5   | 6      | 1  | 12    | 0.03                       |
|        |               | All    | 9  | 6     | 2  | _  | _  | _  | 3  | 3   | _  | 12  | 9      | 2  | 23    | 0.06                       |

|         |               |        |    | $P^+$ |    |    | FS |    |    | GS+ |    |    | Totals |    |       | D.                       |
|---------|---------------|--------|----|-------|----|----|----|----|----|-----|----|----|--------|----|-------|--------------------------|
| ntity   |               | Gender | PC | FT    | TA | PC | FT | TA | PC | FT  | TA | PC | FT     | TA | Total | Percentag<br>of all staj |
|         | Other offices | Women  | _  | _     | -  | _  | -  | _  | -  | 1   | _  | _  | 1      | _  | 1     | 0.00                     |
|         |               | Men    | 2  | _     | _  | _  | _  | _  | _  | _   | _  | 2  | _      | _  | 2     | 0.0                      |
|         |               | All    | 2  | _     | _  | _  | _  | _  | _  | 1   | _  | 2  | 1      | _  | 3     | 0.0                      |
|         | Subtotal      | Women  | 6  | 3     | 1  | _  | _  | -  | 1  | 1   | _  | 7  | 4      | 1  | 12    | 0.03                     |
|         |               | Men    | 5  | 3     | 1  | _  | _  | _  | 2  | 3   | _  | 7  | 6      | 1  | 14    | 0.04                     |
|         |               | All    | 11 | 6     | 2  | _  | _  | _  | 3  | 4   | _  | 14 | 10     | 2  | 26    | 0.0                      |
| OSAA    | Headquarters  | Women  | 1  | 8     | 1  | _  | _  | _  | 3  | 1   | _  | 4  | 9      | 1  | 14    | 0.0                      |
|         |               | Men    | 7  | 6     | 1  | _  | _  | _  | _  | _   | _  | 7  | 6      | 1  | 14    | 0.04                     |
|         |               | All    | 8  | 14    | 2  | _  | _  | _  | 3  | 1   | _  | 11 | 15     | 2  | 28    | 0.08                     |
|         | Other offices | Women  | _  | _     | _  | _  | _  | _  | _  | _   | _  | _  | _      | _  | _     | -                        |
|         |               | Men    | _  | _     | _  | _  | _  | _  | _  | _   | _  | _  | _      | _  | _     | -                        |
|         |               | All    | _  | _     | _  | _  | _  | _  | _  | _   | _  | _  | _      | _  | _     | -                        |
|         | Subtotal      | Women  | 1  | 8     | 1  | _  | _  | _  | 3  | 1   | _  | 4  | 9      | 1  | 14    | 0.04                     |
|         |               | Men    | 7  | 6     | 1  | _  | _  | _  | _  | _   | _  | 7  | 6      | 1  | 14    | 0.04                     |
|         |               | All    | 8  | 14    | 2  | _  | _  | _  | 3  | 1   | _  | 11 | 15     | 2  | 28    | 0.08                     |
| OSC SEA | Headquarters  | Women  | 1  | _     | 1  | _  | _  | _  | _  | 1   | _  | 1  | 1      | 1  | 3     | 0.0                      |
|         | -             | Men    | 1  | _     | _  | _  | _  | _  | _  | _   | _  | 1  | _      | _  | 1     | 0.0                      |
|         |               | All    | 2  | _     | 1  | _  | _  | _  | _  | 1   | _  | 2  | 1      | 1  | 4     | 0.0                      |
|         | Other offices | Women  | _  | _     | _  | _  | _  | _  | _  | _   | _  | _  | _      | _  | _     |                          |
|         |               | Men    | _  | _     | _  | _  | _  | _  | _  | _   | _  | _  | _      | _  | _     |                          |
|         |               | All    | _  | _     | _  | _  | _  | _  | _  | _   | _  | _  | _      | _  | _     | -                        |
|         | Subtotal      | Women  | 1  | _     | 1  | _  | _  | _  | _  | 1   | _  | 1  | 1      | 1  | 3     | 0.0                      |
|         |               | Men    | 1  | _     | _  | _  | _  | _  | _  | _   | _  | 1  | _      | _  | 1     | 0.00                     |
|         |               | All    | 2  | _     | 1  | _  | _  | _  | _  | 1   | _  | 2  | 1      | 1  | 4     | 0.0                      |
| OSCS    | Headquarters  | Women  |    | _     |    | _  | _  | _  | _  |     | _  |    |        |    |       | -                        |
|         | 110auqualtelb | Men    | _  | 1     | _  | _  | _  | _  | _  | _   | _  | _  | 1      | _  | 1     | 0.00                     |
|         |               | All    | _  | 1     | _  | _  | _  | _  | _  | _   | _  | _  | 1      | _  | 1     | 0.00                     |

|         |               |        |    | $P^+$ |    |    | FS |    |    | GS+ |    |    | Totals |    |       | ъ .                       |
|---------|---------------|--------|----|-------|----|----|----|----|----|-----|----|----|--------|----|-------|---------------------------|
| Entity  |               | Gender | PC | FT    | TA | PC | FT | TA | PC | FT  | TA | PC | FT     | TA | Total | Percentage<br>of all stag |
|         | Other offices | Women  | _  | 1     | _  | _  | _  | _  | _  | 1   | -  | _  | 2      | _  | 2     | 0.01                      |
|         |               | Men    | _  | _     | 1  | _  | _  | _  | _  | _   | _  | _  | _      | 1  | 1     | 0.00                      |
|         |               | All    | _  | 1     | 1  | _  | _  | _  | _  | 1   | _  | _  | 2      | 1  | 3     | 0.01                      |
|         | Subtotal      | Women  | _  | 1     | _  | _  | _  | _  | _  | 1   | _  | _  | 2      | _  | 2     | 0.0                       |
|         |               | Men    | _  | 1     | 1  | _  | _  | _  | _  | _   | _  | _  | 1      | 1  | 2     | 0.0                       |
|         |               | All    | _  | 2     | 1  | _  | _  | _  | _  | 1   | _  | _  | 3      | 1  | 4     | 0.01                      |
| OSE HoA | Headquarters  | Women  | _  | _     | _  | _  | _  | _  | _  | _   | _  | _  | _      | _  | _     | -                         |
|         |               | Men    | _  | _     | _  | _  | _  | _  | _  | _   | _  | _  | _      | _  | _     | -                         |
|         |               | All    | _  | _     | _  | _  | _  | _  | _  | _   | _  | _  | _      | _  | _     | -                         |
|         | Other offices | Women  | 1  | 1     | 1  | _  | _  | _  | _  | 3   | _  | 1  | 4      | 1  | 6     | 0.02                      |
|         |               | Men    | 2  | 2     | _  | _  | _  | _  | _  | 2   | _  | 2  | 4      | _  | 6     | 0.02                      |
|         |               | All    | 3  | 3     | 1  | _  | _  | _  | _  | 5   | _  | 3  | 8      | 1  | 12    | 0.03                      |
|         | Subtotal      | Women  | 1  | 1     | 1  | _  | _  | _  | _  | 3   | _  | 1  | 4      | 1  | 6     | 0.02                      |
|         |               | Men    | 2  | 2     | _  | _  | _  | _  | _  | 2   | _  | 2  | 4      | _  | 6     | 0.02                      |
|         |               | All    | 3  | 3     | 1  | _  | _  | _  | _  | 5   | _  | 3  | 8      | 1  | 12    | 0.03                      |
| OSEH    | Headquarters  | Women  | _  | _     | _  | _  | _  | _  | _  | _   | _  | _  | _      | _  | _     | -                         |
|         |               | Men    | _  | _     | 1  | _  | _  | _  | _  | _   | _  | _  | _      | 1  | 1     | 0.0                       |
|         |               | All    | _  | _     | 1  | _  | _  | _  | _  | _   | _  | _  | _      | 1  | 1     | 0.00                      |
|         | Other offices | Women  | _  | _     | _  | _  | _  | _  | _  | _   | _  | _  | _      | _  | _     | -                         |
|         |               | Men    | _  | _     | _  | _  | _  | _  | _  | _   | _  | _  | _      | _  | _     | -                         |
|         |               | All    | _  | _     | _  | _  | _  | _  | _  | _   | _  | _  | _      | _  | _     | -                         |
|         | Subtotal      | Women  | _  | _     | _  | _  | _  | _  | _  | _   | _  | -  | _      | _  | _     | _                         |
|         |               | Men    | _  | _     | 1  | _  | _  | _  | _  | _   | _  | _  | _      | 1  | 1     | 0.00                      |
|         |               | All    | _  | _     | 1  | _  | _  | _  | _  | _   | _  | _  | _      | 1  | 1     | 0.00                      |
| OSET    | Headquarters  | Women  | _  | 1     | 1  | _  | _  | _  | _  | _   | _  | _  | 1      | 1  | 2     | 0.01                      |
|         | •             | Men    | 1  | 1     | _  | _  | _  | _  | _  | _   | _  | 1  | 1      | _  | 2     | 0.0                       |
|         |               | All    | 1  | 2     | 1  | _  | _  | _  | _  | _   | _  | 1  | 2      | 1  | 4     | 0.01                      |

|            |               |        |    | $P^+$ |    |    | FS |    |    | GS+ |    |    | Totals |    |       | D                       |
|------------|---------------|--------|----|-------|----|----|----|----|----|-----|----|----|--------|----|-------|-------------------------|
| ntity      |               | Gender | PC | FT    | TA | PC | FT | TA | PC | FT  | TA | PC | FT     | TA | Total | Percentag<br>of all sta |
|            | Other offices | Women  | _  | _     | _  | _  | _  | _  | _  | _   | _  | _  | _      | _  | _     | -                       |
|            |               | Men    | _  | _     | _  | _  | _  | _  | _  | _   | _  | _  | _      | _  | _     |                         |
|            |               | All    | _  | _     | _  | _  | _  | _  | _  | _   | _  | _  | _      | _  | _     |                         |
|            | Subtotal      | Women  | _  | 1     | 1  | _  | _  | _  | _  | -   | _  | _  | 1      | 1  | 2     | 0.0                     |
|            |               | Men    | 1  | 1     | _  | _  | _  | _  | _  | _   | _  | 1  | 1      | _  | 2     | 0.0                     |
|            |               | All    | 1  | 2     | 1  | _  | _  | _  | _  | _   | _  | 1  | 2      | 1  | 4     | 0.0                     |
| OSRSG-CAAC | Headquarters  | Women  | 2  | 5     | 1  | _  | _  | _  | 1  | _   | 1  | 3  | 5      | 2  | 10    | 0.0                     |
|            |               | Men    | _  | 1     | _  | _  | _  | _  | _  | 1   | _  | _  | 2      | _  | 2     | 0.0                     |
|            |               | All    | 2  | 6     | 1  | _  | _  | _  | 1  | 1   | 1  | 3  | 7      | 2  | 12    | 0.0                     |
|            | Other offices | Women  | _  | _     | 1  | _  | _  | _  | _  | _   | 1  | _  | _      | 2  | 2     | 0.0                     |
|            |               | Men    | 1  | _     | _  | _  | _  | _  | _  | _   | _  | 1  | _      | _  | 1     | 0.0                     |
|            |               | All    | 1  | _     | 1  | _  | _  | _  | _  | _   | 1  | 1  | _      | 2  | 3     | 0.0                     |
|            | Subtotal      | Women  | 2  | 5     | 2  | _  | _  | -  | 1  | _   | 2  | 3  | 5      | 4  | 12    | 0.0                     |
|            |               | Men    | 1  | 1     | _  | _  | _  | _  | _  | 1   | _  | 1  | 2      | _  | 3     | 0.0                     |
|            |               | All    | 3  | 6     | 2  | _  | _  | _  | 1  | 1   | 2  | 4  | 7      | 4  | 15    | 0.0                     |
| OSRSG-SVC  | Headquarters  | Women  | 2  | 7     | _  | _  | _  | _  | 2  | 1   | 1  | 4  | 8      | 1  | 13    | 0.0                     |
|            |               | Men    | 1  | 1     | 2  | _  | _  | _  | _  | _   | _  | 1  | 1      | 2  | 4     | 0.0                     |
|            |               | All    | 3  | 8     | 2  | _  | _  | _  | 2  | 1   | 1  | 5  | 9      | 3  | 17    | 0.0                     |
|            | Other offices | Women  | _  | _     | _  | _  | _  | _  | _  | _   | _  | _  | _      | _  | _     |                         |
|            |               | Men    | _  | _     | 1  | _  | _  | _  | _  | _   | _  | _  | _      | 1  | 1     | 0.0                     |
|            |               | All    | _  | _     | 1  | _  | _  | _  | _  | _   | _  | _  | _      | 1  | 1     | 0.0                     |
|            | Subtotal      | Women  | 2  | 7     | _  | _  | _  | _  | 2  | 1   | 1  | 4  | 8      | 1  | 13    | 0.0                     |
|            |               | Men    | 1  | 1     | 3  | _  | _  | _  | _  | _   | _  | 1  | 1      | 3  | 5     | 0.0                     |
|            |               | All    | 3  | 8     | 3  | _  | _  | _  | 2  | 1   | 1  | 5  | 9      | 4  | 18    | 0.0                     |
| OSRSG-VAC  | Headquarters  | Women  | _  | 5     | _  | _  | _  | _  | 2  | _   | _  | 2  | 5      | _  | 7     | 0.0                     |
|            | -             | Men    | _  | 3     | _  | _  | _  | _  | _  | _   | _  | _  | 3      | _  | 3     | 0.0                     |
|            |               | All    | _  | 8     | _  | _  | _  | _  | 2  | _   | _  | 2  | 8      | _  | 10    | 0.0                     |

|        |               |        |    | $P^+$ |    |    | FS |    |    | GS+ |    |    | Totals |    |       | D                        |
|--------|---------------|--------|----|-------|----|----|----|----|----|-----|----|----|--------|----|-------|--------------------------|
| Entity |               | Gender | PC | FT    | TA | PC | FT | TA | PC | FT  | TA | PC | FT     | TA | Total | Percentag<br>of all stag |
|        | Other offices | Women  | _  | _     | _  | _  | _  | _  | _  | _   | _  | _  | _      | _  | _     | -                        |
|        |               | Men    | _  | _     | _  | _  | _  | _  | _  | _   | _  | _  | _      | _  | _     | -                        |
|        |               | All    | _  | _     | _  | _  | _  | _  | _  | _   | _  | _  | _      | _  | _     | -                        |
|        | Subtotal      | Women  | _  | 5     | _  | _  | _  | _  | 2  | _   | _  | 2  | 5      | _  | 7     | 0.02                     |
|        |               | Men    | _  | 3     | _  | _  | _  | _  | _  | _   | _  | _  | 3      | _  | 3     | 0.01                     |
|        |               | All    | _  | 8     | _  | _  | _  | _  | 2  | _   | _  | 2  | 8      | _  | 10    | 0.03                     |
| OVRA   | Headquarters  | Women  | _  | 2     | _  | _  | _  | _  | _  | 1   | _  | _  | 3      | _  | 3     | 0.0                      |
|        |               | Men    | 1  | _     | _  | _  | _  | _  | _  | _   | _  | 1  | _      | _  | 1     | 0.00                     |
|        |               | All    | 1  | 2     | _  | _  | _  | _  | _  | 1   | _  | 1  | 3      | _  | 4     | 0.0                      |
|        | Other offices | Women  | _  | _     | _  | _  | _  | _  | _  | _   | _  | _  | _      | _  | _     | -                        |
|        |               | Men    | _  | _     | _  | _  | _  | _  | _  | _   | _  | _  | _      | _  | _     | -                        |
|        |               | All    | _  | _     | _  | _  | _  | _  | _  | _   | _  | _  | _      | _  | _     | -                        |
|        | Subtotal      | Women  | _  | 2     | _  | _  | _  | _  | _  | 1   | _  | -  | 3      | _  | 3     | 0.0                      |
|        |               | Men    | 1  | _     | _  | _  | _  | _  | _  | _   | _  | 1  | _      | _  | 1     | 0.0                      |
|        |               | All    | 1  | 2     | _  | _  | _  | _  | _  | 1   | _  | 1  | 3      | _  | 4     | 0.0                      |
| RCNYO  | Headquarters  | Women  | 1  | 1     | _  | _  | _  | _  | _  | 1   | _  | 1  | 2      | _  | 3     | 0.0                      |
|        | •             | Men    | _  | 1     | _  | _  | _  | _  | 1  | _   | _  | 1  | 1      | _  | 2     | 0.0                      |
|        |               | All    | 1  | 2     | _  | _  | _  | _  | 1  | 1   | _  | 2  | 3      | _  | 5     | 0.0                      |
|        | Other offices | Women  | _  | _     | _  | _  | _  | _  | _  | _   | _  | _  | _      | _  | _     | -                        |
|        |               | Men    | _  | _     | _  | _  | _  | _  | _  | _   | _  | _  | _      | _  | _     | -                        |
|        |               | All    | _  | _     | _  | _  | _  | _  | _  | _   | _  | _  | _      | _  | _     | -                        |
|        | Subtotal      | Women  | 1  | 1     | _  | _  | _  | _  | _  | 1   | _  | 1  | 2      | _  | 3     | 0.01                     |
|        |               | Men    | _  | 1     | _  | _  | _  | _  | 1  | _   | _  | 1  | 1      | _  | 2     | 0.0                      |
|        |               | All    | 1  | 2     | _  | _  | _  | _  | 1  | 1   | _  | 2  | 3      | _  | 5     | 0.0                      |
| RCS    | Headquarters  | Women  | 9  | 25    | 11 | _  | _  | _  | 4  | 11  | 1  | 13 | 36     | 12 | 61    | 0.1                      |
|        |               | Men    | 6  | 22    | 5  | _  | _  | _  | 3  | 4   | _  | 9  | 26     | 5  | 40    | 0.1                      |
|        |               | All    | 15 | 47    | 16 | _  | _  | _  | 7  | 15  | 1  | 22 | 62     | 17 | 101   | 0.2                      |

|            |               |        |    | $P^+$ |    |    | FS |    |    | GS+ |    |     | Totals |    |       | D                       |
|------------|---------------|--------|----|-------|----|----|----|----|----|-----|----|-----|--------|----|-------|-------------------------|
| Intity     |               | Gender | PC | FT    | TA | PC | FT | TA | PC | FT  | TA | PC  | FT     | TA | Total | Percentag<br>of all sta |
|            | Other offices | Women  | 11 | 144   | 7  | _  | _  | _  | 24 | 285 | 5  | 35  | 429    | 12 | 476   | 1.3                     |
|            |               | Men    | 18 | 148   | 4  | _  | _  | _  | 2  | 229 | 2  | 20  | 377    | 6  | 403   | 1.1                     |
|            |               | All    | 29 | 292   | 11 | _  | _  | _  | 26 | 514 | 7  | 55  | 806    | 18 | 879   | 2.4                     |
|            | Subtotal      | Women  | 20 | 169   | 18 | _  | _  | _  | 28 | 296 | 6  | 48  | 465    | 24 | 537   | 1.5                     |
|            |               | Men    | 24 | 170   | 9  | _  | _  | _  | 5  | 233 | 2  | 29  | 403    | 11 | 443   | 1.2                     |
|            |               | All    | 44 | 339   | 27 | _  | _  | _  | 33 | 529 | 8  | 77  | 868    | 35 | 980   | 2.7                     |
| UN-Habitat | Headquarters  | Women  | 23 | 27    | 12 | _  | _  | _  | 38 | 25  | 5  | 61  | 52     | 17 | 130   | 0.3                     |
|            |               | Men    | 27 | 27    | 10 | _  | _  | _  | 9  | 21  | 9  | 36  | 48     | 19 | 103   | 0.2                     |
|            |               | All    | 50 | 54    | 22 | _  | _  | _  | 47 | 46  | 14 | 97  | 100    | 36 | 233   | 0.6                     |
|            | Other offices | Women  | 4  | 13    | 3  | _  | _  | _  | 3  | 30  | _  | 7   | 43     | 3  | 53    | 0.1                     |
|            |               | Men    | 6  | 23    | 3  | _  | _  | _  | _  | 51  | 1  | 6   | 74     | 4  | 84    | 0.2                     |
|            |               | All    | 10 | 36    | 6  | _  | _  | _  | 3  | 81  | 1  | 13  | 117    | 7  | 137   | 0.3                     |
|            | Subtotal      | Women  | 27 | 40    | 15 | _  | -  | _  | 41 | 55  | 5  | 68  | 95     | 20 | 183   | 0.5                     |
|            |               | Men    | 33 | 50    | 13 | _  | -  | _  | 9  | 72  | 10 | 42  | 122    | 23 | 187   | 0.5                     |
|            |               | All    | 60 | 90    | 28 | _  | -  | _  | 50 | 127 | 15 | 110 | 217    | 43 | 370   | 1.0                     |
| UN-TBLDC   | Headquarters  | Women  | _  | _     | _  | _  | _  | _  | _  | _   | _  | _   | _      | _  | _     |                         |
|            |               | Men    | _  | _     | _  | _  | _  | _  | _  | _   | _  | _   | _      | _  | _     |                         |
|            |               | All    | _  | _     | _  | _  | _  | _  | _  | _   | _  | _   | _      | _  | _     |                         |
|            | Other offices | Women  | _  | 4     | 1  | _  | _  | _  | _  | 4   | _  | _   | 8      | 1  | 9     | 0.0                     |
|            |               | Men    | _  | 4     | _  | _  | _  | _  | _  | 2   | _  | _   | 6      | _  | 6     | 0.0                     |
|            |               | All    | _  | 8     | 1  | _  | _  | _  | _  | 6   | _  | _   | 14     | 1  | 15    | 0.0                     |
|            | Subtotal      | Women  | _  | 4     | 1  | _  | _  | _  | _  | 4   | _  | _   | 8      | 1  | 9     | 0.0                     |
|            |               | Men    | _  | 4     | _  | _  | _  | _  | _  | 2   | _  | _   | 6      | _  | 6     | 0.0                     |
|            |               | All    | _  | 8     | 1  | _  | _  | _  | _  | 6   | _  | _   | 14     | 1  | 15    | 0.0                     |
| UNAKRT     | Headquarters  | Women  | _  | _     | _  | _  | _  | _  | _  | _   | _  | _   | _      | _  | _     |                         |
|            |               | Men    | _  | _     | _  | _  | _  | _  | _  | _   | _  | _   | _      | _  | _     |                         |
|            |               | All    | _  | _     | _  | _  | _  | _  | _  | _   | _  | _   | _      | _  | _     |                         |

|        |               |        |     | P+  |    |    | FS |    |    | GS+ |    |     | Totals |    |       | D .                       |
|--------|---------------|--------|-----|-----|----|----|----|----|----|-----|----|-----|--------|----|-------|---------------------------|
| Entity |               | Gender | PC  | FT  | TA | PC | FT | TA | PC | FT  | TA | PC  | FT     | TA | Total | Percentage<br>of all staf |
|        | Other offices | Women  | _   | 6   | _  | _  | _  | _  | _  | 9   | _  | _   | 15     | _  | 15    | 0.04                      |
|        |               | Men    | _   | 5   | _  | _  | 3  | _  | _  | 27  | 1  | _   | 35     | 1  | 36    | 0.10                      |
|        |               | All    | _   | 11  | _  | _  | 3  | _  | _  | 36  | 1  | _   | 50     | 1  | 51    | 0.14                      |
|        | Subtotal      | Women  | _   | 6   | -  | _  | _  | _  | _  | 9   | -  | -   | 15     | _  | 15    | 0.04                      |
|        |               | Men    | _   | 5   | _  | _  | 3  | _  | _  | 27  | 1  | _   | 35     | 1  | 36    | 0.10                      |
|        |               | All    | _   | 11  | _  | _  | 3  | _  | _  | 36  | 1  | _   | 50     | 1  | 51    | 0.14                      |
| UNCC   | Headquarters  | Women  | 1   | _   | _  | _  | _  | _  | 1  | _   | _  | 2   | _      | _  | 2     | 0.01                      |
|        |               | Men    | _   | 1   | _  | _  | _  | _  | _  | _   | _  | _   | 1      | _  | 1     | 0.00                      |
|        |               | All    | 1   | 1   | _  | _  | _  | _  | 1  | _   | _  | 2   | 1      | _  | 3     | 0.01                      |
|        | Other offices | Women  | _   | _   | _  | _  | _  | _  | _  | _   | _  | _   | _      | _  | _     | _                         |
|        |               | Men    | _   | _   | _  | _  | _  | _  | _  | _   | _  | _   | _      | _  | _     | _                         |
|        |               | All    | _   | _   | _  | _  | _  | _  | _  | _   | _  | _   | _      | _  | _     | _                         |
|        | Subtotal      | Women  | 1   | _   | _  | _  | _  | _  | 1  | _   | -  | 2   | _      | _  | 2     | 0.01                      |
|        |               | Men    | _   | 1   | _  | _  | _  | _  | _  | _   | _  | _   | 1      | _  | 1     | 0.00                      |
|        |               | All    | 1   | 1   | _  | _  | _  | _  | 1  | _   | _  | 2   | 1      | _  | 3     | 0.01                      |
| UNCTAD | Headquarters  | Women  | 67  | 37  | 26 | _  | _  | _  | 67 | 33  | 5  | 134 | 70     | 31 | 235   | 0.66                      |
|        |               | Men    | 100 | 45  | 18 | _  | _  | _  | 18 | 18  | 5  | 118 | 63     | 23 | 204   | 0.57                      |
|        |               | All    | 167 | 82  | 44 | _  | _  | _  | 85 | 51  | 10 | 252 | 133    | 54 | 439   | 1.23                      |
|        | Other offices | Women  | _   | 5   | 6  | _  | _  | _  | _  | 1   | _  | _   | 6      | 6  | 12    | 0.03                      |
|        |               | Men    | 1   | 23  | 30 | _  | _  | _  | _  | 1   | _  | 1   | 24     | 30 | 55    | 0.15                      |
|        |               | All    | 1   | 28  | 36 | _  | _  | _  | _  | 2   | _  | 1   | 30     | 36 | 67    | 0.19                      |
|        | Subtotal      | Women  | 67  | 42  | 32 | _  | _  | _  | 67 | 34  | 5  | 134 | 76     | 37 | 247   | 0.69                      |
|        |               | Men    | 101 | 68  | 48 | _  | _  | _  | 18 | 19  | 5  | 119 | 87     | 53 | 259   | 0.72                      |
|        |               | All    | 168 | 110 | 80 | _  | _  | _  | 85 | 53  | 10 | 253 | 163    | 90 | 506   | 1.41                      |
| UNDRR  | Headquarters  | Women  | 7   | 20  | 2  | _  | _  | _  | 1  | 12  | 2  | 8   | 32     | 4  | 44    | 0.12                      |
|        |               | Men    | 1   | 14  | 2  | _  | _  | _  | 3  | 6   | _  | 4   | 20     | 2  | 26    | 0.07                      |
|        |               | All    | 8   | 34  | 4  | _  | _  | _  | 4  | 18  | 2  | 12  | 52     | 6  | 70    | 0.20                      |

|        |               |        |     | P+  |    |    | FS |    |     | GS+ |    |     | Totals |    |       | ъ .                      |
|--------|---------------|--------|-----|-----|----|----|----|----|-----|-----|----|-----|--------|----|-------|--------------------------|
| intity |               | Gender | PC  | FT  | TA | PC | FT | TA | PC  | FT  | TA | PC  | FT     | TA | Total | Percentag<br>of all stag |
|        | Other offices | Women  | _   | 18  | 1  | -  | _  | _  | _   | 12  | 2  | _   | 30     | 3  | 33    | 0.09                     |
|        |               | Men    | 3   | 18  | 2  | _  | _  | _  | 1   | 4   | 1  | 4   | 22     | 3  | 29    | 0.08                     |
|        |               | All    | 3   | 36  | 3  | _  | _  | _  | 1   | 16  | 3  | 4   | 52     | 6  | 62    | 0.1                      |
|        | Subtotal      | Women  | 7   | 38  | 3  | _  | _  | _  | 1   | 24  | 4  | 8   | 62     | 7  | 77    | 0.2                      |
|        |               | Men    | 4   | 32  | 4  | _  | _  | _  | 4   | 10  | 1  | 8   | 42     | 5  | 55    | 0.15                     |
|        |               | All    | 11  | 70  | 7  | _  | _  | _  | 5   | 34  | 5  | 16  | 104    | 12 | 132   | 0.3                      |
| UNEP   | Headquarters  | Women  | 81  | 160 | 23 | _  | _  | _  | 97  | 103 | 7  | 178 | 263    | 30 | 471   | 1.32                     |
|        |               | Men    | 83  | 119 | 9  | _  | _  | _  | 26  | 68  | 4  | 109 | 187    | 13 | 309   | 0.8                      |
|        |               | All    | 164 | 279 | 32 | _  | _  | _  | 123 | 171 | 11 | 287 | 450    | 43 | 780   | 2.18                     |
|        | Other offices | Women  | 45  | 111 | 22 | _  | _  | _  | 67  | 97  | 3  | 112 | 208    | 25 | 345   | 0.90                     |
|        |               | Men    | 53  | 94  | 13 | _  | _  | _  | 11  | 32  | _  | 64  | 126    | 13 | 203   | 0.5                      |
|        |               | All    | 98  | 205 | 35 | _  | _  | _  | 78  | 129 | 3  | 176 | 334    | 38 | 548   | 1.5                      |
|        | Subtotal      | Women  | 126 | 271 | 45 | _  | _  | -  | 164 | 200 | 10 | 290 | 471    | 55 | 816   | 2.28                     |
|        |               | Men    | 136 | 213 | 22 | _  | _  | _  | 37  | 100 | 4  | 173 | 313    | 26 | 512   | 1.43                     |
|        |               | All    | 262 | 484 | 67 | _  | _  | _  | 201 | 300 | 14 | 463 | 784    | 81 | 1 328 | <b>3.7</b> 1             |
| UNOAU  | Headquarters  | Women  | _   | _   | _  | _  | _  | _  | _   | _   | _  | _   | _      | _  | _     | -                        |
|        |               | Men    | _   | _   | _  | _  | _  | _  | _   | _   | _  | _   | _      | _  | _     | -                        |
|        |               | All    | _   | _   | _  | _  | _  | _  | _   | _   | _  | _   | _      | _  | _     | -                        |
|        | Other offices | Women  | 1   | 5   | 2  | 1  | 2  | _  | _   | 8   | 2  | 2   | 15     | 4  | 21    | 0.0                      |
|        |               | Men    | 5   | 11  | _  | 4  | 1  | _  | 1   | 8   | _  | 10  | 20     | _  | 30    | 0.08                     |
|        |               | All    | 6   | 16  | 2  | 5  | 3  | _  | 1   | 16  | 2  | 12  | 35     | 4  | 51    | 0.14                     |
|        | Subtotal      | Women  | 1   | 5   | 2  | 1  | 2  | _  | _   | 8   | 2  | 2   | 15     | 4  | 21    | 0.0                      |
|        |               | Men    | 5   | 11  | _  | 4  | 1  | _  | 1   | 8   | _  | 10  | 20     | _  | 30    | 0.08                     |
|        |               | All    | 6   | 16  | 2  | 5  | 3  | _  | 1   | 16  | 2  | 12  | 35     | 4  | 51    | 0.14                     |
| UNODC  | Headquarters  | Women  | 57  | 101 | 18 | _  | _  | _  | 38  | 84  | 7  | 95  | 185    | 25 | 305   | 0.83                     |
|        |               | Men    | 53  | 71  | 10 | _  | _  | _  | 11  | 44  | 2  | 64  | 115    | 12 | 191   | 0.53                     |
|        |               | All    | 110 | 172 | 28 | _  | _  | _  | 49  | 128 | 9  | 159 | 300    | 37 | 496   | 1.39                     |

|       |               |        |     | $P^+$ |    |    | FS |    |     | GS+ |    |     | Totals |    |       |                         |
|-------|---------------|--------|-----|-------|----|----|----|----|-----|-----|----|-----|--------|----|-------|-------------------------|
| ntity |               | Gender | PC  | FT    | TA | PC | FT | TA | PC  | FT  | TA | PC  | FT     | TA | Total | Percentag<br>of all sta |
|       | Other offices | Women  | 9   | 63    | 13 | _  | _  | _  | 11  | 73  | 1  | 20  | 136    | 14 | 170   | 0.4                     |
|       |               | Men    | 19  | 92    | 14 | _  | _  | _  | 9   | 66  | 2  | 28  | 158    | 16 | 202   | 0.5                     |
|       |               | All    | 28  | 155   | 27 | _  | _  | _  | 20  | 139 | 3  | 48  | 294    | 30 | 372   | 1.0                     |
|       | Subtotal      | Women  | 66  | 164   | 31 | _  | _  | -  | 49  | 157 | 8  | 115 | 321    | 39 | 475   | 1.3                     |
|       |               | Men    | 72  | 163   | 24 | _  | _  | _  | 20  | 110 | 4  | 92  | 273    | 28 | 393   | 1.1                     |
|       |               | All    | 138 | 327   | 55 | _  | _  | _  | 69  | 267 | 12 | 207 | 594    | 67 | 868   | 2.4                     |
| UNOG  | Headquarters  | Women  | 37  | 31    | 14 | _  | _  | _  | 83  | 79  | 9  | 120 | 110    | 23 | 253   | 0.7                     |
|       |               | Men    | 48  | 34    | 10 | _  | _  | _  | 99  | 81  | 4  | 147 | 115    | 14 | 276   | 0.7                     |
|       |               | All    | 85  | 65    | 24 | _  | _  | _  | 182 | 160 | 13 | 267 | 225    | 37 | 529   | 1.4                     |
|       | Other offices | Women  | -   | _     | _  | _  | _  | _  | _   | 9   | _  | _   | 9      | _  | 9     | 0.0                     |
|       |               | Men    | _   | _     | _  | _  | _  | _  | 1   | 1   | _  | 1   | 1      | _  | 2     | 0.0                     |
|       |               | All    | _   | _     | _  | _  | _  | _  | 1   | 10  | _  | 1   | 10     | _  | 11    | 0.0                     |
|       | Subtotal      | Women  | 37  | 31    | 14 | _  | _  | _  | 83  | 88  | 9  | 120 | 119    | 23 | 262   | 0.7                     |
|       |               | Men    | 48  | 34    | 10 | _  | _  | _  | 100 | 82  | 4  | 148 | 116    | 14 | 278   | 0.7                     |
|       |               | All    | 85  | 65    | 24 | _  | _  | _  | 183 | 170 | 13 | 268 | 235    | 37 | 540   | 1.5                     |
| UNOMS | Headquarters  | Women  | 4   | 2     | _  | _  | _  | _  | 3   | 4   | _  | 7   | 6      | _  | 13    | 0.0                     |
|       |               | Men    | 2   | 2     | 1  | _  | _  | _  | _   | _   | _  | 2   | 2      | 1  | 5     | 0.0                     |
|       |               | All    | 6   | 4     | 1  | _  | _  | _  | 3   | 4   | _  | 9   | 8      | 1  | 18    | 0.0                     |
|       | Other offices | Women  | _   | 3     | _  | 1  | _  | _  | _   | 1   | _  | 1   | 4      | _  | 5     | 0.0                     |
|       |               | Men    | _   | 2     | _  | _  | 1  | _  | _   | _   | _  | _   | 3      | _  | 3     | 0.0                     |
|       |               | All    | _   | 5     | _  | 1  | 1  | _  | _   | 1   | _  | 1   | 7      | _  | 8     | 0.0                     |
|       | Subtotal      | Women  | 4   | 5     | _  | 1  | _  | _  | 3   | 5   | _  | 8   | 10     | _  | 18    | 0.0                     |
|       |               | Men    | 2   | 4     | 1  | _  | 1  | _  | _   | _   | _  | 2   | 5      | 1  | 8     | 0.0                     |
|       |               | All    | 6   | 9     | 1  | 1  | 1  | _  | 3   | 5   | _  | 10  | 15     | 1  | 26    | 0.0                     |
| UNON  | Headquarters  | Women  | 16  | 12    | 1  | _  | _  | _  | 50  | 98  | 16 | 66  | 110    | 17 | 193   | 0.5                     |
|       | ī             | Men    | 12  | 13    | _  | _  | _  | _  | 45  | 82  | 8  | 57  | 95     | 8  | 160   | 0.4                     |
|       |               | All    | 28  | 25    | 1  | _  |    | _  | 95  | 180 | 24 | 123 | 205    | 25 | 353   | 0.9                     |

|        |               |        |    | $P^+$ |    |    | FS |    |     | GS+ |    |     | Totals |    |       | D .                               |
|--------|---------------|--------|----|-------|----|----|----|----|-----|-----|----|-----|--------|----|-------|-----------------------------------|
| Entity |               | Gender | PC | FT    | TA | PC | FT | TA | PC  | FT  | TA | PC  | FT     | TA | Total | Percentage<br>of all sta <u>f</u> |
|        | Other offices | Women  | _  | _     | _  | _  | _  | _  | _   | _   | 1  | _   | _      | 1  | 1     | 0.00                              |
|        |               | Men    | _  | _     | _  | _  | _  | _  | _   | _   | 2  | _   | _      | 2  | 2     | 0.01                              |
|        |               | All    | _  | _     | _  | _  | _  | _  | _   | _   | 3  | _   | _      | 3  | 3     | 0.01                              |
|        | Subtotal      | Women  | 16 | 12    | 1  | _  | _  | _  | 50  | 98  | 17 | 66  | 110    | 18 | 194   | 0.54                              |
|        |               | Men    | 12 | 13    | _  | _  | _  | _  | 45  | 82  | 10 | 57  | 95     | 10 | 162   | 0.45                              |
|        |               | All    | 28 | 25    | 1  | _  | _  | _  | 95  | 180 | 27 | 123 | 205    | 28 | 356   | 1.00                              |
| UNOP   | Headquarters  | Women  | 3  | 2     | 1  | _  | _  | _  | 3   | 1   | _  | 6   | 3      | 1  | 10    | 0.03                              |
|        |               | Men    | 1  | 2     | 2  | _  | _  | _  | _   | 1   | 1  | 1   | 3      | 3  | 7     | 0.02                              |
|        |               | All    | 4  | 4     | 3  | _  | _  | _  | 3   | 2   | 1  | 7   | 6      | 4  | 17    | 0.05                              |
|        | Other offices | Women  | _  | _     | _  | _  | _  | _  | _   | _   | _  | _   | _      | _  | _     | _                                 |
|        |               | Men    | _  | _     | _  | _  | _  | _  | _   | _   | _  | _   | _      | _  | _     | -                                 |
|        |               | All    | _  | _     | _  | _  | _  | _  | _   | _   | _  | _   | _      | _  | _     | -                                 |
|        | Subtotal      | Women  | 3  | 2     | 1  | _  | _  | -  | 3   | 1   | _  | 6   | 3      | 1  | 10    | 0.03                              |
|        |               | Men    | 1  | 2     | 2  | _  | _  | _  | _   | 1   | 1  | 1   | 3      | 3  | 7     | 0.02                              |
|        |               | All    | 4  | 4     | 3  | _  | _  | _  | 3   | 2   | 1  | 7   | 6      | 4  | 17    | 0.05                              |
| UNOV   | Headquarters  | Women  | 11 | 13    | 1  | _  | _  | _  | 45  | 71  | 4  | 56  | 84     | 5  | 145   | 0.41                              |
|        |               | Men    | 19 | 3     | _  | _  | _  | _  | 86  | 129 | 4  | 105 | 132    | 4  | 241   | 0.67                              |
|        |               | All    | 30 | 16    | 1  | _  | _  | _  | 131 | 200 | 8  | 161 | 216    | 9  | 386   | 1.08                              |
|        | Other offices | Women  | _  | _     | _  | _  | _  | _  | _   | _   | _  | _   | _      | _  | _     | -                                 |
|        |               | Men    | _  | _     | _  | _  | _  | _  | _   | _   | _  | _   | _      | _  | _     | -                                 |
|        |               | All    | _  | _     | _  | _  | _  | _  | _   | _   | _  | _   | _      | _  | _     | -                                 |
|        | Subtotal      | Women  | 11 | 13    | 1  | -  | -  | -  | 45  | 71  | 4  | 56  | 84     | 5  | 145   | 0.41                              |
|        |               | Men    | 19 | 3     | -  | _  | _  | -  | 86  | 129 | 4  | 105 | 132    | 4  | 241   | 0.67                              |
|        |               | All    | 30 | 16    | 1  | -  | _  | -  | 131 | 200 | 8  | 161 | 216    | 9  | 386   | 1.08                              |
| UNROD  | Headquarters  | Women  | 2  | 2     | _  | _  | _  | _  | 4   | 3   | _  | 6   | 5      | _  | 11    | 0.03                              |
|        |               | Men    | 3  | 2     | 1  | _  | _  | _  | 2   | _   | _  | 5   | 2      | 1  | 8     | 0.02                              |
|        |               | All    | 5  | 4     | 1  | _  | _  | _  | 6   | 3   | _  | 11  | 7      | 1  | 19    | 0.05                              |

| Subtotal, department/offices Heade | ndquarters           | Women Men All Women Men All Women Men All | PC 2 3 5 1 7 4 5 | FT 2 2 2 | TA    | PC | <i>FT</i> | <i>TA</i> | PC -  | <i>FT</i> | <i>TA</i> | PC –  | FT _   | TA _  | Total  | Percentage<br>of all staf |
|------------------------------------|----------------------|---|------------------|----------|-------|----|-----------|-----------|-------|-----------|-----------|-------|--------|-------|--------|---------------------------|
| Subtotal, department/offices Heade | ototal<br>adquarters | Men All Women Men All Women               | 2<br>3<br>5      | 2        | _     |    | -<br>-    | -<br>-    | -     | -<br>-    | -         | -     | _      | -     | -      | -                         |
| Subtotal, department/offices Heade | ndquarters           | All Women Men All Women                   | 2<br>3<br>5      | 2        | _     |    | _         | _         | _     | _         | _         |       |        |       |        |                           |
| Subtotal, department/offices Heade | ndquarters           | Women<br>Men<br>All<br>Women              | 2<br>3<br>5      | 2        | _     |    |           |           |       |           |           | _     | _      | _     | _      | -                         |
| Subtotal, department/offices Heade | ndquarters           | Men<br>All<br>Women                       | 3<br>5           | 2        |       |    | _         | _         | _     | _         | _         | _     | _      | _     | _      | -                         |
| Other                              |                      | All                                       | 5                |          | -     | _  | _         | -         | 4     | 3         | -         | 6     | 5      | -     | 11     | 0.03                      |
| Other                              |                      | Women                                     |                  |          | 1     | _  | _         | _         | 2     | _         | _         | 5     | 2      | 1     | 8      | 0.02                      |
| Other                              |                      |   | 1 745            | 4        | 1     | _  | _         | _         | 6     | 3         | _         | 11    | 7      | 1     | 19     | 0.05                      |
|                                    |                      | Men                                       | 1 745            | 1 522    | 592   | _  | _         | _         | 1 272 | 1 545     | 158       | 3 017 | 3 067  | 750   | 6 834  | 19.11                     |
|                                    | CC                   |   | 1 669            | 1 291    | 437   | _  | _         | _         | 935   | 1 320     | 93        | 2 604 | 2 611  | 530   | 5 745  | 16.00                     |
|                                    | CC*                  | All                                       | 3 414            | 2 813    | 1 029 | _  | _         | _         | 2 207 | 2 865     | 251       | 5 621 | 5 678  | 1 280 | 12 579 | 35.17                     |
| Subto                              | ier offices          | Women                                     | 176              | 708      | 142   | 2  | 6         | _         | 178   | 1 227     | 50        | 356   | 1 941  | 192   | 2 489  | 6.96                      |
| Subto                              |                      | Men                                       | 302              | 979      | 160   | 7  | 8         | _         | 182   | 1 945     | 45        | 491   | 2 932  | 205   | 3 628  | 10.14                     |
| Subto                              |                      | All                                       | 478              | 1 687    | 302   | 9  | 14        | _         | 360   | 3 172     | 95        | 847   | 4 873  | 397   | 6 117  | 17.10                     |
| Subto                              | ototal               | Women                                     | 1 971            | 2 270    | 597   | 7  | 8         | _         | 1 117 | 3 265     | 138       | 3 095 | 5 543  | 735   | 9 373  | 26.21                     |
|                                    |                      | Men                                       | 1 971            | 2 270    | 597   | 7  | 8         | _         | 1 117 | 3 265     | 138       | 3 095 | 5 543  | 735   | 9 373  | 26.21                     |
|                                    |                      | All                                       | 3 892            | 4 500    | 1 331 | 9  | 14        | _         | 2 567 | 6 037     | 346       | 6 468 | 10 551 | 1 677 | 18 696 | 52.28                     |
| Regional commissions               |                      |   |                  |          |       |    |           |           |       |           |           |       |        |       |        |                           |
| ECA Headq                          | dquarters            | Women                                     | _                | _        | _     | _  | _         | _         | _     | _         | _         | _     | _      | _     | _      | -                         |
|                                    |                      | Men                                       | _                | _        | _     | _  | _         | _         | _     | _         | _         | _     | _      | _     | _      | -                         |
|                                    |                      | All                                       | _                | _        | _     | _  | _         | _         | _     | _         | _         | _     | _      | _     | _      | -                         |
| Other                              | er offices           | Women                                     | 31               | 42       | 24    | _  | _         | _         | 112   | 72        | 2         | 143   | 114    | 26    | 283    | 0.79                      |
|                                    |                      | Men                                       | 63               | 64       | 34    | _  | _         | _         | 103   | 81        | 1         | 166   | 145    | 35    | 346    | 0.97                      |
|                                    |                      | All                                       | 94               | 106      | 58    | _  | _         | _         | 215   | 153       | 3         | 309   | 259    | 61    | 629    | 1.76                      |
| Subto                              | ototal               | Women                                     | 31               | 42       | 24    | _  | _         | _         | 112   | 72        | 2         | 143   | 114    | 26    | 283    | 0.79                      |
|                                    |                      | Men                                       | 63               | 64       | 34    | _  | _         | _         | 103   | 81        | 1         | 166   | 145    | 35    | 346    | 0.97                      |
|                                    |                      | All                                       | 94               | 106      | 58    | _  | _         | _         | 215   | 153       | 3         | 309   | 259    | 61    | 629    | 1.76                      |
| ECE Headq                          | dquarters            | Women                                     | 40               | 27       | 16    | _  | _         | _         | 29    | 26        | 5         | 69    | 53     | 21    | 143    | 0.40                      |
|                                    |                      | Men                                       | 51               | 31       | 8     | _  | _         | _         | 6     | 6         | 1         | 57    | 37     | 9     | 103    | 0.29                      |
|                                    |                      | All                                       |                  |          |       |    |           |           |       |           |           |       |        |       |        |                           |

|        |               |        |     | P+ |    |    | FS |    |     | GS+ |    |     | Totals |     |       | D                         |
|--------|---------------|--------|-----|----|----|----|----|----|-----|-----|----|-----|--------|-----|-------|---------------------------|
| Entity |               | Gender | PC  | FT | TA | PC | FT | TA | PC  | FT  | TA | PC  | FT     | TA  | Total | Percentage<br>of all staf |
|        | Other offices | Women  | _   | _  | _  | _  | _  | _  | _   | _   | _  | _   | _      | _   | _     | -                         |
|        |               | Men    | _   | _  | _  | _  | _  | _  | _   | _   | _  | _   | _      | _   | _     | -                         |
|        |               | All    | _   | _  | _  | _  | _  | _  | _   | _   | _  | _   | _      | _   | _     | -                         |
|        | Subtotal      | Women  | 40  | 27 | 16 | -  | -  | -  | 29  | 26  | 5  | 69  | 53     | 21  | 143   | 0.40                      |
|        |               | Men    | 51  | 31 | 8  | _  | _  | _  | 6   | 6   | 1  | 57  | 37     | 9   | 103   | 0.29                      |
|        |               | All    | 91  | 58 | 24 | _  | _  | _  | 35  | 32  | 6  | 126 | 90     | 30  | 246   | 0.69                      |
| ECLAC  | Headquarters  | Women  | _   | _  | _  | _  | _  | _  | _   | _   | _  | _   | _      | _   | _     | _                         |
|        |               | Men    | _   | _  | _  | _  | _  | _  | _   | _   | _  | _   | _      | _   | _     | -                         |
|        |               | All    | _   | _  | _  | _  | _  | _  | _   | _   | _  | _   | _      | _   | _     | -                         |
|        | Other offices | Women  | 36  | 35 | 32 | _  | _  | _  | 83  | 86  | 44 | 119 | 121    | 76  | 316   | 0.88                      |
|        |               | Men    | 57  | 43 | 18 | _  | _  | _  | 40  | 61  | 22 | 97  | 104    | 40  | 241   | 0.67                      |
|        |               | All    | 93  | 78 | 50 | _  | _  | _  | 123 | 147 | 66 | 216 | 225    | 116 | 557   | 1.56                      |
|        | Subtotal      | Women  | 36  | 35 | 32 | _  | -  | _  | 83  | 86  | 44 | 119 | 121    | 76  | 316   | 0.88                      |
|        |               | Men    | 57  | 43 | 18 | _  | _  | _  | 40  | 61  | 22 | 97  | 104    | 40  | 241   | 0.67                      |
|        |               | All    | 93  | 78 | 50 | _  | _  | _  | 123 | 147 | 66 | 216 | 225    | 116 | 557   | 1.56                      |
| ESCAP  | Headquarters  | Women  | 1   | _  | _  | _  | _  | _  | _   | _   | _  | 1   | _      | _   | 1     | 0.00                      |
|        |               | Men    | 1   | _  | _  | _  | _  | _  | _   | _   | _  | 1   | _      | _   | 1     | 0.00                      |
|        |               | All    | 2   | _  | _  | _  | _  | _  | _   | _   | _  | 2   | _      | _   | 2     | 0.01                      |
|        | Other offices | Women  | 50  | 41 | 5  | _  | _  | _  | 84  | 105 | 5  | 134 | 146    | 10  | 290   | 0.81                      |
|        |               | Men    | 67  | 43 | 9  | _  | _  | _  | 32  | 59  | 5  | 99  | 102    | 14  | 215   | 0.60                      |
|        |               | All    | 117 | 84 | 14 | _  | _  | _  | 116 | 164 | 10 | 233 | 248    | 24  | 505   | 1.41                      |
|        | Subtotal      | Women  | 51  | 41 | 5  | -  | _  | _  | 84  | 105 | 5  | 135 | 146    | 10  | 291   | 0.81                      |
|        |               | Men    | 68  | 43 | 9  | _  | _  | _  | 32  | 59  | 5  | 100 | 102    | 14  | 216   | 0.60                      |
|        |               | All    | 119 | 84 | 14 | _  | _  | _  | 116 | 164 | 10 | 235 | 248    | 24  | 507   | 1.42                      |
| ESCWA  | Headquarters  | Women  | _   | _  | _  | _  | _  | _  | _   | _   | _  | _   | _      | _   | _     | _                         |
|        |               | Men    | _   | _  | _  | _  | _  | _  | _   | _   | _  | _   | _      | _   | _     | -                         |
|        |               | All    | _   | _  | _  | _  | _  | _  | _   | _   | _  | _   | _      | _   | _     | -                         |

|                     |               |        |     | P+  |     |    | FS |    |     | GS+ |    |       | Totals |     |       |                            |
|---------------------|---------------|--------|-----|-----|-----|----|----|----|-----|-----|----|-------|--------|-----|-------|----------------------------|
| Entity              |               | Gender | PC  | FT  | TA  | PC | FT | TA | PC  | FT  | TA | PC    | FT     | TA  | Total | Percentage<br>of all staff |
|                     | Other offices | Women  | 26  | 15  | 5   | _  | _  | _  | 50  | 47  | 4  | 76    | 62     | 9   | 147   | 0.41                       |
|                     |               | Men    | 18  | 42  | 9   | 1  | _  | _  | 25  | 33  | 2  | 44    | 75     | 11  | 130   | 0.36                       |
|                     |               | All    | 44  | 57  | 14  | 1  | _  | _  | 75  | 80  | 6  | 120   | 137    | 20  | 277   | 0.77                       |
|                     | Subtotal      | Women  | 26  | 15  | 5   | -  | _  | -  | 50  | 47  | 4  | 76    | 62     | 9   | 147   | 0.41                       |
|                     |               | Men    | 18  | 42  | 9   | 1  | _  | _  | 25  | 33  | 2  | 44    | 75     | 11  | 130   | 0.36                       |
|                     |               | All    | 44  | 57  | 14  | 1  | _  | _  | 75  | 80  | 6  | 120   | 137    | 20  | 277   | 0.77                       |
| Subtotal, regional  | Headquarters  | Women  | 41  | 27  | 16  | _  | _  | _  | 29  | 26  | 5  | 70    | 53     | 21  | 144   | 0.40                       |
| commissions         |               | Men    | 52  | 31  | 8   | _  | _  | _  | 6   | 6   | 1  | 58    | 37     | 9   | 104   | 0.29                       |
|                     |               | All    | 93  | 58  | 24  | _  | _  | _  | 35  | 32  | 6  | 128   | 90     | 30  | 248   | 0.69                       |
|                     | Other offices | Women  | 143 | 133 | 66  | _  | _  | _  | 329 | 310 | 55 | 472   | 443    | 121 | 1 036 | 2.90                       |
|                     |               | Men    | 205 | 192 | 70  | 1  | _  | _  | 200 | 234 | 30 | 406   | 426    | 100 | 932   | 2.61                       |
|                     |               | All    | 348 | 325 | 136 | 1  | _  | _  | 529 | 544 | 85 | 878   | 869    | 221 | 1 968 | 5.50                       |
|                     | Subtotal      | Women  | 184 | 160 | 82  | _  | _  | -  | 358 | 336 | 60 | 542   | 496    | 142 | 1 180 | 3.30                       |
|                     |               | Men    | 257 | 223 | 78  | 1  | _  | _  | 206 | 240 | 31 | 464   | 463    | 109 | 1 036 | 2.90                       |
|                     |               | All    | 441 | 383 | 160 | 1  | _  | _  | 564 | 576 | 91 | 1 006 | 959    | 251 | 2 216 | 6.20                       |
| Tribunals           |               |        |     |     |     |    |    |    |     |     |    |       |        |     |       |                            |
| IRMCT               | Headquarters  | Women  | _   | _   | _   | _  | _  | _  | _   | _   | _  | _     | _      | _   | _     | _                          |
|                     |               | Men    | 1   | _   | _   | _  | _  | _  | _   | _   | _  | 1     | _      | _   | 1     | 0.00                       |
|                     |               | All    | 1   | _   | _   | _  | _  | _  | _   | _   | _  | 1     | _      | _   | 1     | 0.00                       |
|                     | Other offices | Women  | 2   | 83  | 17  | _  | 18 | 3  | _   | 80  | 10 | 2     | 181    | 30  | 213   | 0.60                       |
|                     |               | Men    | 8   | 67  | 24  | _  | 28 | 4  | _   | 139 | 16 | 8     | 234    | 44  | 286   | 0.80                       |
|                     |               | All    | 10  | 150 | 41  | _  | 46 | 7  | _   | 219 | 26 | 10    | 415    | 74  | 499   | 1.40                       |
|                     | Subtotal      | Women  | 2   | 83  | 17  | _  | 18 | 3  | _   | 80  | 10 | 2     | 181    | 30  | 213   | 0.60                       |
|                     |               | Men    | 9   | 67  | 24  | _  | 28 | 4  | _   | 139 | 16 | 9     | 234    | 44  | 287   | 0.80                       |
|                     |               | All    | 11  | 150 | 41  | _  | 46 | 7  | -   | 219 | 26 | 11    | 415    | 74  | 500   | 1.40                       |
| Subtotal, tribunals | Headquarters  | Women  | _   | _   | _   | _  | _  | _  | _   | _   | _  | _     | _      | _   | _     | _                          |
|                     |               | Men    | 1   | _   | _   | _  | _  | _  | _   | _   | _  | 1     | _      | _   | 1     | 0.00                       |
|                     |               | All    | 1   | _   | _   | _  | _  | _  | _   | _   | _  | 1     | _      | _   | 1     | 0.00                       |

|   |               |        |       | P+    |       |    | FS |    |       | GS+   |     |       | Totals |       |        | ъ.                         |
|---|---------------|--------|-------|-------|-------|----|----|----|-------|-------|-----|-------|--------|-------|--------|----------------------------|
| Entity  |               | Gender | PC    | FT    | TA    | PC | FT | TA | PC    | FT    | TA  | PC    | FT     | TA    | Total  | Percentage<br>of all staff |
|   | Other offices | Women  | 2     | 83    | 17    | _  | 18 | 3  | _     | 80    | 10  | 2     | 181    | 30    | 213    | 0.60                       |
|   |               | Men    | 8     | 67    | 24    | _  | 28 | 4  | _     | 139   | 16  | 8     | 234    | 44    | 286    | 0.80                       |
|   |               | All    | 10    | 150   | 41    | _  | 46 | 7  | _     | 219   | 26  | 10    | 415    | 74    | 499    | 1.40                       |
|   | Subtotal      | Women  | 2     | 83    | 17    | _  | 18 | 3  | _     | 80    | 10  | 2     | 181    | 30    | 213    | 0.60                       |
|   |               | Men    | 9     | 67    | 24    | -  | 28 | 4  | _     | 139   | 16  | 9     | 234    | 44    | 287    | 0.80                       |
|   |               | All    | 11    | 150   | 41    | -  | 46 | 7  | -     | 219   | 26  | 11    | 415    | 74    | 500    | 1.40                       |
| Subtotal, departments/  | Headquarters  | Women  | 1 786 | 1 549 | 608   | -  | -  | -  | 1 301 | 1 571 | 163 | 3 087 | 3 120  | 771   | 6 978  | 19.51                      |
| offices, regional commissions and tribunals                         |               | Men    | 1 722 | 1 322 | 445   | _  | _  | _  | 941   | 1 326 | 94  | 2 663 | 2 648  | 539   | 5 850  | 16.36                      |
| commissions and tribunars   |               | All    | 3 508 | 2 871 | 1 053 | -  | _  | _  | 2 242 | 2 897 | 257 | 5 750 | 5 768  | 1 310 | 12 828 | 35.87                      |
|   | Other offices | Women  | 321   | 924   | 225   | 2  | 24 | 3  | 507   | 1 617 | 115 | 830   | 2 565  | 343   | 3 738  | 10.45                      |
|   |               | Men    | 515   | 1 238 | 254   | 8  | 36 | 4  | 382   | 2 318 | 91  | 905   | 3 592  | 349   | 4 846  | 13.55                      |
|   |               | All    | 836   | 2 162 | 479   | 10 | 60 | 7  | 889   | 3 935 | 206 | 1 735 | 6 157  | 692   | 8 584  | 24.00                      |
|   | Subtotal      | Women  | 2 107 | 2 473 | 833   | 2  | 24 | 3  | 1 808 | 3 188 | 278 | 3 917 | 5 685  | 1 114 | 10 716 | 29.96                      |
|   |               | Men    | 2 237 | 2 560 | 699   | 8  | 36 | 4  | 1 323 | 3 644 | 185 | 3 568 | 6 240  | 888   | 10 696 | 29.91                      |
|   |               | All    | 4 344 | 5 033 | 1 532 | 10 | 60 | 7  | 3 131 | 6 832 | 463 | 7 485 | 11 925 | 2 002 | 21 412 | 59.87                      |
| Peacekeeping operations and sp<br>missions and other political pres |               |        |       |       |       |    |    |    |       |       |     |       |        |       |        |                            |
| ATSMT   |               | Women  | _     | _     | 1     | _  | _  | _  | _     | 1     | 1   | _     | 1      | 2     | 3      | 0.01                       |
|   |               | Men    | 4     | 6     | _     | _  | _  | _  | _     | 4     | _   | 4     | 10     | _     | 14     | 0.04                       |
|   |               | All    | 4     | 6     | 1     | _  | _  | _  | _     | 5     | 1   | 4     | 11     | 2     | 17     | 0.05                       |
| BINUH   |               | Women  | 2     | 10    | 1     | 5  | _  | _  | _     | 20    | _   | 7     | 30     | 1     | 38     | 0.11                       |
|   |               | Men    | 5     | 15    | 1     | 10 | 1  | _  | _     | 19    | _   | 15    | 35     | 1     | 51     | 0.14                       |
|   |               | All    | 7     | 25    | 2     | 15 | 1  | _  | _     | 39    | _   | 22    | 65     | 2     | 89     | 0.25                       |
| CNMC  |               | Women  | _     | 1     | _     | _  | 1  | _  | _     | 2     | _   | _     | 4      | _     | 4      | 0.01                       |
|   |               | Men    | 1     | 4     | _     | _  | _  | _  | _     | _     | _   | 1     | 4      | _     | 5      | 0.01                       |
|   |               | All    | 1     | 5     | _     | _  | 1  | _  | _     | 2     | _   | 1     | 8      | _     | 9      | 0.03                       |
| GOE-DRC   |               | Women  | _     | 1     | _     | _  | _  | _  | _     | _     | _   | _     | 1      | _     | 1      | 0.00                       |
|   |               | Men    | _     | _     | _     | _  | _  | _  | _     | _     | _   | _     | _      | _     | _      | -                          |
|   |               | All    | _     | 1     | _     | _  | _  | _  | _     | _     | _   | _     | 1      | _     | 1      | 0.00                       |
| MINURSO   |               | Women  | 4     | 7     | _     | 4  | 4  | _  | _     | 29    | 2   | 8     | 40     | 2     | 50     | 0.14                       |
|   |               | Men    | 8     | 11    | 2     | 22 | 14 | 1  | _     | 106   | _   | 30    | 131    | 3     | 164    | 0.46                       |
|   |               | All    | 12    | 18    | 2     | 26 | 18 | 1  | _     | 135   | 2   | 38    | 171    | 5     | 214    | 0.60                       |

A/77/580

|              |        |    | $P^+$ |    |     | FS  |    |    | GS+   |    |     | Totals |    |       | D .                        |
|--------------|--------|----|-------|----|-----|-----|----|----|-------|----|-----|--------|----|-------|----------------------------|
| Entity       | Gender | PC | FT    | TA | PC  | FT  | TA | PC | FT    | TA | PC  | FT     | TA | Total | Percentage<br>of all staff |
| MINUSCA      | Women  | 21 | 51    | 14 | 48  | 48  | 3  | _  | 111   | _  | 69  | 210    | 17 | 296   | 0.83                       |
|              | Men    | 47 | 135   | 20 | 116 | 128 | 2  | _  | 464   | 1  | 163 | 727    | 23 | 913   | 2.55                       |
|              | All    | 68 | 186   | 34 | 164 | 176 | 5  | _  | 575   | 1  | 232 | 937    | 40 | 1 209 | 3.38                       |
| MINUSMA      | Women  | 20 | 85    | 14 | 43  | 68  | 5  | _  | 158   | 3  | 63  | 311    | 22 | 396   | 1.11                       |
|              | Men    | 58 | 154   | 7  | 119 | 201 | 6  | _  | 676   | 13 | 177 | 1 031  | 26 | 1 234 | 3.45                       |
|              | All    | 78 | 239   | 21 | 162 | 269 | 11 | _  | 834   | 16 | 240 | 1 342  | 48 | 1 630 | 4.56                       |
| MONUSCO      | Women  | 20 | 69    | 12 | 62  | 36  | 1  | _  | 255   | 3  | 82  | 360    | 16 | 458   | 1.28                       |
|              | Men    | 49 | 133   | 6  | 127 | 98  | 2  | _  | 1 335 | 7  | 176 | 1 566  | 15 | 1 757 | 4.91                       |
|              | All    | 69 | 202   | 18 | 189 | 134 | 3  | _  | 1 590 | 10 | 258 | 1 926  | 31 | 2 215 | 6.19                       |
| OMBUD        | Women  | 1  | _     | _  | _   | _   | _  | _  | 1     | _  | 1   | 1      | _  | 2     | 0.01                       |
|              | Men    | _  | _     | _  | _   | _   | _  | _  | _     | _  | _   | _      | _  | _     | _                          |
|              | All    | 1  | _     | _  | _   | _   | _  | _  | 1     | _  | 1   | 1      | _  | 2     | 0.01                       |
| OPESG-WS     | Women  | -  | _     | -  | -   | -   | -  | _  | _     | -  | -   | _      | -  | -     | _                          |
|              | Men    | _  | _     | 1  | _   | _   | _  | _  | _     | _  | _   | _      | 1  | 1     | 0.00                       |
|              | All    | _  | _     | 1  | _   | _   | _  | _  | _     | -  | _   | _      | 1  | 1     | 0.00                       |
| OSASG-Cyprus | Women  | 1  | 5     | _  | 2   | 1   | _  | _  | 1     | _  | 3   | 7      | _  | 10    | 0.03                       |
|              | Men    | 2  | 1     | _  | 1   | _   | _  | _  | 3     | _  | 3   | 4      | _  | 7     | 0.02                       |
|              | All    | 3  | 6     | _  | 3   | 1   | _  | _  | 4     | -  | 6   | 11     | _  | 17    | 0.05                       |
| OSASG-POG    | Women  | 3  | 2     | 3  | _   | _   | _  | 1  | 1     | 1  | 4   | 3      | 4  | 11    | 0.03                       |
|              | Men    | 3  | _     | _  | _   | _   | _  | _  | _     | -  | 3   | _      | _  | 3     | 0.01                       |
|              | All    | 6  | 2     | 3  | _   | _   | _  | 1  | 1     | 1  | 7   | 3      | 4  | 14    | 0.04                       |
| OSESG-GL     | Women  | 2  | 3     | _  | _   | 1   | _  | 1  | 3     | _  | 3   | 7      | _  | 10    | 0.03                       |
|              | Men    | 2  | 5     | _  | _   | _   | _  | _  | 2     | 1  | 2   | 7      | 1  | 10    | 0.03                       |
|              | All    | 4  | 8     | _  | _   | 1   | _  | 1  | 5     | 1  | 5   | 14     | 1  | 20    | 0.06                       |
| OSESG-MYR    | Women  | _  | 3     | 1  | _   | _   | _  | _  | 2     | _  | _   | 5      | 1  | 6     | 0.02                       |
|              | Men    | 1  | _     | 1  | _   | _   | _  | _  | _     | _  | 1   | _      | 1  | 2     | 0.01                       |
|              | All    | 1  | 3     | 2  | _   | _   | _  | _  | 2     | _  | 1   | 5      | 2  | 8     | 0.02                       |
| OSESG-SC1559 | Women  | _  | 1     | _  | _   | _   | _  | 1  | _     | _  | 1   | 1      | _  | 2     | 0.01                       |
|              | Men    | _  | _     | _  | _   | _   | _  | _  | _     | _  | _   | _      | _  | _     | _                          |
|              | All    | _  | 1     | _  | _   | _   | _  | 1  | _     | _  | 1   | 1      | _  | 2     | 0.01                       |

|              |        |    | $P^+$ |    |    | FS |    |    | GS+ |    |    | Totals |    |       |                            |
|--------------|--------|----|-------|----|----|----|----|----|-----|----|----|--------|----|-------|----------------------------|
| Entity       | Gender | PC | FT    | TA | PC | FT | TA | PC | FT  | TA | PC | FT     | TA | Total | Percentage<br>of all staff |
| OSESG-Syria  | Women  | 3  | 5     | 2  | _  | 1  | _  | _  | 10  | 1  | 3  | 16     | 3  | 22    | 0.06                       |
|              | Men    | 4  | 9     | 2  | 3  | 2  | _  | _  | 22  | 3  | 7  | 33     | 5  | 45    | 0.13                       |
|              | All    | 7  | 14    | 4  | 3  | 3  | _  | _  | 32  | 4  | 10 | 49     | 8  | 67    | 0.19                       |
| OSESG-Yemen  | Women  | 1  | 7     | 1  | 2  | 1  | _  | _  | 6   | _  | 3  | 14     | 1  | 18    | 0.05                       |
|              | Men    | 4  | 11    | _  | 6  | 14 | _  | _  | 23  | 2  | 10 | 48     | 2  | 60    | 0.17                       |
|              | All    | 5  | 18    | 1  | 8  | 15 | _  | _  | 29  | 2  | 13 | 62     | 3  | 78    | 0.22                       |
| POE-CAR      | Women  | _  | _     | _  | _  | _  | _  | _  | _   | _  | _  | _      | _  | _     | _                          |
|              | Men    | _  | 1     | _  | _  | _  | _  | _  | _   | _  | _  | 1      | _  | 1     | 0.00                       |
|              | All    | _  | 1     | _  | _  | _  | _  | _  | _   | _  | _  | 1      | _  | 1     | 0.00                       |
| POE-DPRK     | Women  | 1  | 1     | 1  | _  | _  | _  | _  | 2   | _  | 1  | 3      | 1  | 5     | 0.01                       |
|              | Men    | _  | _     | _  | _  | _  | _  | _  | _   | _  | _  | _      | _  | _     | _                          |
|              | All    | 1  | 1     | 1  | _  | _  | _  | _  | 2   | _  | 1  | 3      | 1  | 5     | 0.01                       |
| POE-Libya    | Women  | -  | _     | 1  | _  | _  | _  | _  | _   | _  | -  | _      | 1  | 1     | 0.00                       |
|              | Men    | _  | _     | _  | _  | _  | _  | _  | _   | _  | _  | _      | _  | _     | _                          |
|              | All    | _  | _     | 1  | _  | _  | _  | _  | _   | _  | _  | _      | 1  | 1     | 0.00                       |
| POE-Mali     | Women  | _  | 1     | _  | _  | _  | _  | _  | _   | _  | _  | 1      | _  | 1     | 0.00                       |
|              | Men    | _  | _     | _  | _  | _  | _  | _  | _   | _  | _  | _      | _  | _     | _                          |
|              | All    | _  | 1     | _  | _  | _  | _  | _  | _   | _  | _  | 1      | _  | 1     | 0.00                       |
| POE-S. Sudan | Women  | _  | _     | _  | _  | _  | _  | _  | _   | 1  | _  | _      | 1  | 1     | 0.00                       |
|              | Men    | _  | _     | 1  | _  | _  | _  | _  | _   | _  | _  | _      | 1  | 1     | 0.00                       |
|              | All    | _  | _     | 1  | _  | _  | _  | _  | _   | 1  | _  | _      | 2  | 2     | 0.01                       |
| POE-Sudan    | Women  | _  | _     | _  | _  | _  | _  | _  | _   | _  | _  | _      | _  | _     | _                          |
|              | Men    | 1  | _     | _  | _  | _  | _  | _  | _   | _  | 1  | _      | _  | 1     | 0.00                       |
|              | All    | 1  | _     | _  | _  | _  | _  | _  | _   | _  | 1  | _      | _  | 1     | 0.00                       |
| POE-Yemen    | Women  | 1  | _     | _  | _  | 1  | _  | _  | _   | _  | 1  | 1      | _  | 2     | 0.01                       |
|              | Men    | _  | _     | _  | _  | 3  | _  | _  | 2   | _  | _  | 5      | _  | 5     | 0.01                       |
|              | All    | 1  | _     | _  | _  | 4  | _  | _  | 2   | _  | 1  | 6      | _  | 7     | 0.02                       |
| POE-SOM      | Women  | _  | _     | _  | _  | _  | _  | _  | 3   | _  | _  | 3      | _  | 3     | 0.01                       |
|              | Men    | 1  | _     | _  | _  | _  | _  | _  | 2   | _  | 1  | 2      | _  | 3     | 0.01                       |
|              | All    | 1  | _     | _  | _  | _  | _  | _  | 5   | _  | 1  | 5      | _  | 6     | 0.02                       |

|          |        |    | P+ |    |     | FS |    |    | GS+ |    |     | Totals |    |       | _                          |
|----------|--------|----|----|----|-----|----|----|----|-----|----|-----|--------|----|-------|----------------------------|
| Entity   | Gender | PC | FT | TA | PC  | FT | TA | PC | FT  | TA | PC  | FT     | TA | Total | Percentage<br>of all staff |
| RSCE     | Women  | 4  | 6  | 4  | 20  | 9  | 2  | _  | 133 | 12 | 24  | 148    | 18 | 190   | 0.53                       |
|          | Men    | 9  | 19 | 1  | 24  | 12 | 1  | _  | 90  | 5  | 33  | 121    | 7  | 161   | 0.45                       |
|          | All    | 13 | 25 | 5  | 44  | 21 | 3  | _  | 223 | 17 | 57  | 269    | 25 | 351   | 0.98                       |
| SCR 2231 | Women  | 1  | 1  | _  | _   | _  | _  | _  | _   | 1  | 1   | 1      | 1  | 3     | 0.01                       |
|          | Men    | _  | 2  | _  | _   | _  | _  | _  | 1   | _  | _   | 3      | _  | 3     | 0.01                       |
|          | All    | 1  | 3  | _  | _   | _  | _  | _  | 1   | 1  | 1   | 4      | 1  | 6     | 0.02                       |
| UNAMA    | Women  | 17 | 29 | 3  | 21  | 6  | 1  | _  | 73  | 1  | 38  | 108    | 5  | 151   | 0.42                       |
|          | Men    | 24 | 44 | 5  | 48  | 48 | 2  | _  | 681 | 4  | 72  | 773    | 11 | 856   | 2.39                       |
|          | All    | 41 | 73 | 8  | 69  | 54 | 3  | _  | 754 | 5  | 110 | 881    | 16 | 1 007 | 2.82                       |
| UNAMI    | Women  | 9  | 23 | 3  | 14  | 15 | 2  | _  | 81  | _  | 23  | 119    | 5  | 147   | 0.41                       |
|          | Men    | 28 | 40 | 3  | 63  | 56 | 2  | _  | 366 | 4  | 91  | 462    | 9  | 562   | 1.57                       |
|          | All    | 37 | 63 | 6  | 77  | 71 | 4  | _  | 447 | 4  | 114 | 581    | 14 | 709   | 1.98                       |
| UNAMID   | Women  | 2  | _  | 5  | 7   | 3  | 4  | _  | 16  | _  | 9   | 19     | 9  | 37    | 0.10                       |
|          | Men    | 8  | 7  | 8  | 27  | 17 | 6  | _  | 77  | 5  | 35  | 101    | 19 | 155   | 0.43                       |
|          | All    | 10 | 7  | 13 | 34  | 20 | 10 | _  | 93  | 5  | 44  | 120    | 28 | 192   | 0.54                       |
| UNDOF    | Women  | 2  | 1  | _  | 6   | 4  | 1  | _  | 12  | 7  | 8   | 17     | 8  | 33    | 0.09                       |
|          | Men    | 8  | 9  | 2  | 13  | 5  | 1  | 7  | 58  | _  | 28  | 72     | 3  | 103   | 0.29                       |
|          | All    | 10 | 10 | 2  | 19  | 9  | 2  | 7  | 70  | 7  | 36  | 89     | 11 | 136   | 0.38                       |
| UNFICYP  | Women  | 1  | 7  | 1  | 5   | 2  | 1  | _  | 51  | 1  | 6   | 60     | 3  | 69    | 0.19                       |
|          | Men    | 6  | 10 | _  | 7   | 2  | _  | _  | 70  | _  | 13  | 82     | _  | 95    | 0.27                       |
|          | All    | 7  | 17 | 1  | 12  | 4  | 1  | _  | 121 | 1  | 19  | 142    | 3  | 164   | 0.46                       |
| UNIFIL   | Women  | 17 | 25 | _  | 37  | 15 | _  | _  | 149 | 1  | 54  | 189    | 1  | 244   | 0.68                       |
|          | Men    | 23 | 30 | _  | 67  | 28 | _  | 9  | 393 | _  | 99  | 451    | _  | 550   | 1.54                       |
|          | All    | 40 | 55 | _  | 104 | 43 | _  | 9  | 542 | 1  | 153 | 640    | 1  | 794   | 2.22                       |
| UNISFA   | Women  | 4  | 8  | _  | 16  | 9  | 1  | _  | 7   | 6  | 20  | 24     | 7  | 51    | 0.14                       |
|          | Men    | 11 | 34 | 2  | 26  | 39 | 4  | _  | 75  | 20 | 37  | 148    | 26 | 211   | 0.59                       |
|          | All    | 15 | 42 | 2  | 42  | 48 | 5  | _  | 82  | 26 | 57  | 172    | 33 | 262   | 0.73                       |
| UNITAD   | Women  | _  | 5  | 24 | 6   | 9  | 1  | 1  | 13  | 9  | 7   | 27     | 34 | 68    | 0.19                       |
|          | Men    | 1  | 17 | 6  | 8   | 18 | 1  | _  | 28  | 12 | 9   | 63     | 19 | 91    | 0.25                       |
|          | All    | 1  | 22 | 30 | 14  | 27 | 2  | 1  | 41  | 21 | 16  | 90     | 53 | 159   | 0.44                       |

|         |        |    | $P^+$ |    |     | FS  |    |     | GS+   |    |     | Totals |    |       |                            |
|---------|--------|----|-------|----|-----|-----|----|-----|-------|----|-----|--------|----|-------|----------------------------|
| ntity   | Gender | PC | FT    | TA | PC  | FT  | TA | PC  | FT    | TA | PC  | FT     | TA | Total | Percentage<br>of all staff |
| UNITAMS | Women  | 8  | 17    | 2  | 8   | 6   | 2  | _   | 16    | 1  | 16  | 39     | 5  | 60    | 0.17                       |
|         | Men    | 6  | 18    | 5  | 12  | 12  | 3  | _   | 24    | 6  | 18  | 54     | 14 | 86    | 0.24                       |
|         | All    | 14 | 35    | 7  | 20  | 18  | 5  | _   | 40    | 7  | 34  | 93     | 19 | 146   | 0.41                       |
| UNLB    | Women  | 10 | 19    | 2  | 5   | 1   | _  | 54  | 54    | 3  | 69  | 74     | 5  | 148   | 0.41                       |
|         | Men    | 21 | 31    | 2  | 17  | 8   | 3  | 71  | 100   | 3  | 109 | 139    | 8  | 256   | 0.72                       |
|         | All    | 31 | 50    | 4  | 22  | 9   | 3  | 125 | 154   | 6  | 178 | 213    | 13 | 404   | 1.13                       |
| UNMHA   | Women  | 1  | 4     | 1  | 1   | 8   | 1  | _   | 1     | 3  | 2   | 13     | 5  | 20    | 0.06                       |
|         | Men    | 1  | 7     | 1  | 4   | 6   | 2  | _   | 42    | 7  | 5   | 55     | 10 | 70    | 0.20                       |
|         | All    | 2  | 11    | 2  | 5   | 14  | 3  | _   | 43    | 10 | 7   | 68     | 15 | 90    | 0.25                       |
| UNMIK   | Women  | 13 | 18    | 6  | 3   | 3   | _  | _   | 83    | 3  | 16  | 104    | 9  | 129   | 0.36                       |
|         | Men    | 13 | 25    | 3  | 14  | 3   | _  | _   | 127   | 1  | 27  | 155    | 4  | 186   | 0.52                       |
|         | All    | 26 | 43    | 9  | 17  | 6   | _  | _   | 210   | 4  | 43  | 259    | 13 | 315   | 0.88                       |
| UNMISS  | Women  | 24 | 83    | 6  | 71  | 53  | _  | _   | 208   | 3  | 95  | 344    | 9  | 448   | 1.25                       |
|         | Men    | 67 | 178   | 9  | 196 | 159 | 1  | _   | 1 180 | 4  | 263 | 1 517  | 14 | 1 794 | 5.02                       |
|         | All    | 91 | 261   | 15 | 267 | 212 | 1  | _   | 1 388 | 7  | 358 | 1 861  | 23 | 2 242 | 6.27                       |
| UNMOGIP | Women  | _  | _     | _  | 4   | 2   | _  | _   | 8     | _  | 4   | 10     | _  | 14    | 0.04                       |
|         | Men    | _  | 2     | _  | 7   | 5   | _  | 6   | 34    | _  | 13  | 41     | _  | 54    | 0.15                       |
|         | All    | _  | 2     | _  | 11  | 7   | _  | 6   | 42    | _  | 17  | 51     | _  | 68    | 0.19                       |
| UNOCA   | Women  | 2  | 4     | 1  | 1   | 2   | 1  | _   | 6     | _  | 3   | 12     | 2  | 17    | 0.05                       |
|         | Men    | 2  | 7     | _  | 2   | 1   | _  | _   | 9     | _  | 4   | 17     | _  | 21    | 0.06                       |
|         | All    | 4  | 11    | 1  | 3   | 3   | 1  | _   | 15    | _  | 7   | 29     | 2  | 38    | 0.11                       |
| UNOWAS  | Women  | 4  | 9     | _  | 1   | 3   | _  | _   | 10    | _  | 5   | 22     | _  | 27    | 0.08                       |
|         | Men    | 5  | 7     | 2  | 1   | _   | _  | _   | 15    | _  | 6   | 22     | 2  | 30    | 0.08                       |
|         | All    | 9  | 16    | 2  | 2   | 3   | _  | _   | 25    | _  | 11  | 44     | 2  | 57    | 0.16                       |
| UNRCCA  | Women  | _  | 1     | _  | _   | 1   | _  | _   | 6     | _  | _   | 8      | _  | 8     | 0.02                       |
|         | Men    | 2  | 3     | _  | 1   | _   | _  | _   | 16    | _  | 3   | 19     | _  | 22    | 0.06                       |
|         | All    | 2  | 4     | _  | 1   | 1   | _  | _   | 22    | _  | 3   | 27     | _  | 30    | 0.08                       |
| UNRGID  | Women  | _  | 2     | _  | _   | _   | _  | _   | _     | _  | _   | 2      | _  | 2     | 0.01                       |
|         | Men    | 1  | 3     | _  | _   | _   | _  | _   | 1     | _  | 1   | 4      | _  | 5     | 0.01                       |
|         | All    | 1  | 5     | _  | _   | _   | _  | _   | 1     | _  | 1   | 6      | _  | 7     | 0.02                       |

|  |        |       | P+    |       |       | FS    |    |       | GS+    |     |       | Totals |       |        |                            |
|--|--------|-------|-------|-------|-------|-------|----|-------|--------|-----|-------|--------|-------|--------|----------------------------|
| Entity   | Gender | PC    | FT    | TA    | PC    | FT    | TA | PC    | FT     | TA  | PC    | FT     | TA    | Total  | Percentage<br>of all staff |
| UNSCO  | Women  | 4     | 2     | 1     | 1     | 2     | _  | _     | 9      | _   | 5     | 13     | 1     | 19     | 0.05                       |
|  | Men    | 2     | 7     | _     | 7     | 3     | _  | _     | 26     | _   | 9     | 36     | _     | 45     | 0.13                       |
|  | All    | 6     | 9     | 1     | 8     | 5     | _  | _     | 35     | _   | 14    | 49     | 1     | 64     | 0.18                       |
| UNSCOL   | Women  | 1     | 3     | 1     | 3     | _     | _  | _     | 10     | _   | 4     | 13     | 1     | 18     | 0.05                       |
|  | Men    | 1     | 2     | 2     | 1     | 2     | _  | _     | 48     | _   | 2     | 52     | 2     | 56     | 0.16                       |
|  | All    | 2     | 5     | 3     | 4     | 2     | _  | _     | 58     | _   | 6     | 65     | 3     | 74     | 0.21                       |
| UNSMIL   | Women  | 3     | 17    | 3     | 10    | 4     | _  | _     | 10     | 1   | 13    | 31     | 4     | 48     | 0.13                       |
|  | Men    | 9     | 24    | 2     | 29    | 55    | 1  | _     | 49     | 6   | 38    | 128    | 9     | 175    | 0.49                       |
|  | All    | 12    | 41    | 5     | 39    | 59    | 1  | _     | 59     | 7   | 51    | 159    | 13    | 223    | 0.62                       |
| UNSOM  | Women  | 5     | 31    | 3     | 15    | 8     | _  | -     | 11     | 1   | 20    | 50     | 4     | 74     | 0.21                       |
|  | Men    | 18    | 44    | 1     | 8     | 19    | _  | _     | 93     | _   | 26    | 156    | 1     | 183    | 0.51                       |
|  | All    | 23    | 75    | 4     | 23    | 27    | _  | _     | 104    | 1   | 46    | 206    | 5     | 257    | 0.72                       |
| UNSOS  | Women  | 11    | 27    | 2     | 39    | 22    | 1  | -     | 49     | _   | 50    | 98     | 3     | 151    | 0.42                       |
|  | Men    | 38    | 47    | 1     | 92    | 58    | _  | _     | 84     | 1   | 130   | 189    | 2     | 321    | 0.90                       |
|  | All    | 49    | 74    | 3     | 131   | 80    | 1  | _     | 133    | 1   | 180   | 287    | 5     | 472    | 1.32                       |
| UNTSO  | Women  | 3     | 1     | 1     | 14    | 7     | _  | 1     | 24     | 2   | 18    | 32     | 3     | 53     | 0.15                       |
|  | Men    | 5     | 5     | _     | 28    | 6     | 1  | 2     | 107    | 4   | 35    | 118    | 5     | 158    | 0.44                       |
|  | All    | 8     | 6     | 1     | 42    | 13    | 1  | 3     | 131    | 6   | 53    | 150    | 8     | 211    | 0.59                       |
| UNVMC  | Women  | 10    | 30    | 4     | 4     | 6     | 1  | _     | 59     | 1   | 14    | 95     | 6     | 115    | 0.32                       |
|  | Men    | 6     | 32    | 7     | 15    | 9     | 2  | _     | 67     | 2   | 21    | 108    | 11    | 140    | 0.39                       |
|  | All    | 16    | 62    | 11    | 19    | 15    | 3  | _     | 126    | 3   | 35    | 203    | 17    | 255    | 0.71                       |
| Subtotal, peacekeeping                           | Women  | 236   | 625   | 124   | 478   | 362   | 28 | 59    | 1 704  | 68  | 773   | 2 691  | 220   | 3 684  | 10.30                      |
| operations and special                           | Men    | 505   | 1 139 | 103   | 1 121 | 1 032 | 41 | 95    | 6 519  | 111 | 1 721 | 8 690  | 255   | 10 666 | 29.82                      |
| political missions and other political presences | All    | 741   | 1 764 | 227   | 1 599 | 1 394 | 69 | 154   | 8 223  | 179 | 2 494 | 11 381 | 475   | 14 350 | 40.13                      |
| Total  | Women  | 2 343 | 3 098 | 957   | 480   | 386   | 31 | 1 867 | 4 892  | 346 | 4 690 | 8 376  | 1 334 | 14 400 | 40.27                      |
|  | Men    | 2 742 | 3 699 | 802   | 1 129 | 1 068 | 45 | 1 418 |        | 296 | 5 289 | 14 930 |       | 21 362 | 59.73                      |
|  | All    | 5 085 | 6 797 | 1 759 | 1 609 | 1 454 | 76 | 3 285 | 15 055 | 642 | 9 979 | 23 306 | 2 477 | 35 762 | 100.00                     |

 $\begin{tabular}{ll} Table 1.C \\ \textbf{National Professional Officers by entity as at 31 December for 2017 to 2021} \end{tabular}$ 

(Population: 2,663 as at 31 December 2021)

|  |      |      |      |       |       | Change<br>2017- |
|--|------|------|------|-------|-------|-----------------|
| Entity   | 2017 | 2018 | 2019 | 2020  | 2021  | 2021            |
| Departments/offices, regional commissions and tribunals                              |      |      |      |       |       |                 |
| Departments/offices  |      |      |      |       |       |                 |
| DESA   | _    | _    | 1    | 1     | 1     | 1               |
| DGC  | _    | _    | 46   | 44    | 42    | 42              |
| DOS  | _    | _    | 3    | 2     | _     | -               |
| DSS  | 3    | 4    | 4    | 3     | 1     | (2)             |
| ОСНА   | 402  | 427  | 477  | 506   | 518   | 116             |
| OCT  | _    | _    | _    | _     | 2     | 2               |
| OHCHR  | 134  | 149  | 170  | 214   | 243   | 109             |
| OSE HoA  | _    | _    | _    | 2     | 2     | 2               |
| RCS  | _    | _    | _    | 354   | 401   | 401             |
| UN-Habitat   | 45   | 50   | 60   | 61    | 62    | 17              |
| UNAKRT   | 12   | 10   | 9    | 8     | 8     | (4)             |
| UNCTAD   | 1    | 2    | 2    | 2     | 2     | 1               |
| UNDRR  | _    | _    | 6    | 6     | 7     | 7               |
| UNEP   | 10   | 12   | 14   | 14    | 14    | 4               |
| UNOAU  | 1    | 1    | 2    | 2     | 2     | 1               |
| UNODC  | 63   | 62   | 69   | 77    | 83    | 20              |
| UNON   | 11   | 11   | 13   | 18    | 18    | 7               |
| Subtotal, departments/offices  | 682  | 728  | 876  | 1 314 | 1 406 | 724             |
| Regional commissions   |      |      |      |       |       |                 |
| ECA  | 27   | 28   | 28   | 33    | 32    | 5               |
| ECLAC  | 1    | 3    | 3    | 3     | 4     | 3               |
| ESCAP  | 6    | 7    | 10   | 11    | 14    | 8               |
| ESCWA  | 4    | 4    | 7    | 5     | 8     | 4               |
| Subtotal, regional commissions   | 38   | 42   | 48   | 52    | 58    | 20              |
| Tribunals  |      |      |      |       |       |                 |
| IRMCT  | _    | _    | _    | _     | _     | -               |
| Subtotal, tribunals  | _    | _    | _    | _     | _     | -               |
| Subtotal, departments/offices, regional commissions and tribunals                    | 720  | 770  | 924  | 1 366 | 1 464 | 744             |
| Peacekeeping operations and special political missions and other political presences |      |      |      |       |       |                 |
| BINUH  | _    | _    | 19   | 21    | 17    | 17              |
| MINURSO  | 2    | 2    | 2    | 2     | 2     | _               |
| MINUSCA  | 95   | 100  | 100  | 95    | 95    | _               |
|  |      |      |      |       |       |                 |

22-25063 131/189

| tity   | 2017  | 2018  | 2019  | 2020  | 2021  | Change<br>2017-<br>202 |
|--|-------|-------|-------|-------|-------|------------------------|
| MONUSCO  | 191   | 192   | 170   | 183   | 186   | (5)                    |
| OSESG-GL   | 1     | 1     | 1     | 1     | 1     | -                      |
| OSESG-MYR  | _     | _     | _     | _     | 1     | 1                      |
| OSESG-Syria  | _     | _     | _     | _     | 1     | 1                      |
| OSESG-Yemen  | 4     | 6     | 9     | 7     | 7     | 3                      |
| RSCE   | 24    | 24    | 25    | 26    | 29    | 4                      |
| UNAMA  | 151   | 119   | 119   | 115   | 116   | (35)                   |
| UNAMI  | 111   | 113   | 102   | 102   | 104   | (7                     |
| UNAMID   | 168   | 162   | 125   | 121   | 9     | (159)                  |
| UNDOF  | _     | _     | _     | 1     | 1     | 1                      |
| UNFICYP  | 2     | 4     | 4     | 6     | 7     | 4                      |
| UNIFIL   | 35    | 42    | 43    | 42    | 41    | (                      |
| UNISFA   | 3     | 3     | 3     | 2     | 5     | :                      |
| UNITAD   | _     | _     | 8     | 21    | 24    | 2                      |
| UNITAMS  | _     | _     | _     | 1     | 15    | 1:                     |
| UNMHA  | _     | _     | 2     | 2     | 2     | 2                      |
| UNMIK  | 32    | 32    | 33    | 32    | 33    |                        |
| UNMISS   | 151   | 155   | 158   | 157   | 161   | 10                     |
| UNOCA  | 2     | 3     | 3     | 3     | 4     | 2                      |
| UNOWAS   | 6     | 6     | 6     | 6     | 8     | 2                      |
| UNRCCA   | 4     | 4     | 4     | 4     | 4     | -                      |
| UNSCO  | 5     | 5     | 5     | 5     | 5     | -                      |
| UNSCOL   | 4     | 4     | 5     | 4     | 4     | -                      |
| UNSMIL   | 6     | 6     | 5     | 5     | 8     | 2                      |
| UNSOM  | 54    | 53    | 69    | 67    | 73    | 19                     |
| UNSOS  | 29    | 29    | 30    | 32    | 30    |                        |
| UNTSO  | 1     | 2     | 2     | 1     | 1     | -                      |
| UNVMC  | 52    | 65    | 68    | 61    | 65    | 13                     |
| Subtotal, peacekeeping operations and special political missions and other political presences | 1 254 | 1 253 | 1 250 | 1 259 | 1 199 | (55                    |
| Total  | 1 974 | 2 023 | 2 174 | 2 625 | 2 663 | 689                    |

**132/189** 22-25063

Table 1.D Change in the all-staff population of the Secretariat by entity from 31 December 2020 to 31 December 2021

(Population: 35,762; for each entity, absolute numbers are shown in first row and overall percentage of the population is shown in the second)

|   |            |            | 2020         | )     |           |           |             |            | 202          | 1     |           |           |             |              |             |
|---|------------|------------|--------------|-------|-----------|-----------|-------------|------------|--------------|-------|-----------|-----------|-------------|--------------|-------------|
|   | Λ          | lumber     |              | Po    | ercentage |           |             | Number     |              | Po    | ercentage |           |             | Change       |             |
| Entity grouping   | Women      | Men        | All staff    | Women | Men       | All staff | Women       | Men        | All staff    | Women | Men       | All staff | Women       | Men          | All staff   |
| Departments/offices, regional commissions and tribunals |            |            |              |       |           |           |             |            |              |       |           |           |             |              |             |
| Departments/offices                                     |            |            |              |       |           |           |             |            |              |       |           |           |             |              |             |
| RCS (RCS)   | 415<br>4.6 | 377<br>4.0 | 792<br>4.3   | 52.4  | 47.6      | 2.2       | 537<br>5.8  | 443<br>4.7 | 980<br>5.2   | 54.8  | 45.2      | 2.7       | 122<br>29.4 | 66<br>17.5   | 188<br>23.7 |
| OHCHR (FF)  | 846<br>9.4 | 683<br>7.3 | 1 529<br>8.3 | 55.3  | 44.7      | 4.2       | 933<br>10.0 | 719<br>7.7 | 1 652<br>8.8 | 56.5  | 43.5      | 4.6       | 87<br>10.3  | 36<br>5.3    | 123<br>8.0  |
| UNODC (FF)  | 448<br>5.0 | 372<br>4.0 | 820<br>4.5   | 54.6  | 45.4      | 2.2       | 475<br>5.1  | 393<br>4.2 | 868<br>4.6   | 54.7  | 45.3      | 2.4       | 27<br>6.0   | 21<br>5.6    | 48<br>5.9   |
| OCT (HQ)  | 67<br>0.7  | 56<br>0.6  | 123<br>0.7   | 54.5  | 45.5      | 0.3       | 86<br>0.9   | 69<br>0.7  | 155<br>0.8   | 55.5  | 44.5      | 0.4       | 19<br>28.4  | 13<br>23.2   | 32<br>26.0  |
| UNCTAD (HQ)   | 229<br>2.5 | 258<br>2.8 | 487<br>2.7   | 47.0  | 53.0      | 1.3       | 247<br>2.6  | 259<br>2.8 | 506<br>2.7   | 48.8  | 51.2      | 1.4       | 18<br>7.9   | 1<br>0.4     | 19<br>3.9   |
| UN-Habitat (FF)   | 167<br>1.9 | 186<br>2.0 | 353<br>1.9   | 47.3  | 52.7      | 1.0       | 183<br>2.0  | 187<br>2.0 | 370<br>2.0   | 49.5  | 50.5      | 1.0       | 16<br>9.6   | 1<br>0.5     | 17<br>4.8   |
| UNDRR (HQ)  | 67<br>0.7  | 49<br>0.5  | 116<br>0.6   | 57.8  | 42.2      | 0.3       | 77<br>0.8   | 55<br>0.6  | 132<br>0.7   | 58.3  | 41.7      | 0.4       | 10<br>14.9  | 6<br>12.2    | 16<br>13.8  |
| DMSPC (CS)  | 371<br>4.1 | 245<br>2.6 | 616<br>3.4   | 60.2  | 39.8      | 1.7       | 378<br>4.1  | 253<br>2.7 | 631<br>3.4   | 59.9  | 40.1      | 1.8       | 7<br>1.9    | 8<br>3.3     | 15<br>2.4   |
| IIIM-Syria (FF)   | 33<br>0.4  | 20<br>0.2  | 53<br>0.3    | 62.3  | 37.7      | 0.1       | 40<br>0.4   | 27<br>0.3  | 67<br>0.4    | 59.7  | 40.3      | 0.2       | 7<br>21.2   | 7<br>35.0    | 14<br>26.4  |
| IM-Myanmar (FF)   | 27<br>0.3  | 12<br>0.1  | 39<br>0.2    | 69.2  | 30.8      | 0.1       | 30<br>0.3   | 21<br>0.2  | 51<br>0.3    | 58.8  | 41.2      | 0.1       | 3<br>11.1   | 9<br>75.0    | 12<br>30.8  |
| DPO (FF)  | 220<br>2.4 | 269<br>2.9 | 489<br>2.7   | 45.0  | 55.0      | 1.3       | 232<br>2.5  | 268<br>2.9 | 500<br>2.7   | 46.4  | 53.6      | 1.4       | 12<br>5.5   | (1)<br>(0.4) | 11<br>2.2   |
| EOSG (HQ)   | 80<br>0.9  | 50<br>0.5  | 130<br>0.7   | 61.5  | 38.5      | 0.4       | 89<br>1.0   | 52<br>0.6  | 141<br>0.8   | 63.1  | 36.9      | 0.4       | 9<br>11.3   | 2<br>4.0     | 11<br>8.5   |
| UN-TBLDC (HQ)   | 2 –        | 2          | 4 –          | 50.0  | 50.0      | _         | 9<br>0.1    | 6<br>0.1   | 15<br>0.1    | 60.0  | 40.0      | _         | 7<br>350.0  | 4<br>200.0   | 11<br>275.0 |

|  |            |            | 2020         | )            |           |           |            |            | 202          | 1     |           |            |           |              |           |
|--|------------|------------|--------------|--------------|-----------|-----------|------------|------------|--------------|-------|-----------|------------|-----------|--------------|-----------|
|  | Ν          | Number     |              | Po           | ercentage |           | i          | Number     |              | Po    | ercentage |            |           | Change       |           |
| Entity grouping                          | Women      | Men        | All staff    | Women        | Men       | All staff | Women      | Men        | All staff    | Women | Men       | All staff  | Women     | Men          | All staff |
| OLA (CS)                                 | 101        | 73         | 174          | <b>-</b> 0.0 | 42.0      |           | 115        | 69         | 184          | -0.7  | 25.5      | o =        | 14        | (4)          | 10        |
|  | 1.1        | 0.8        | 0.9          | 58.0         | 42.0      | 0.5       | 1.2        | 0.7        | 1.0          | 62.5  | 37.5      | 0.5        | 13.9      | (5.5)        | 5.7       |
| UNOG (OAH)                               | 260<br>2.9 | 272<br>2.9 | 532<br>2.9   | 48.9         | 51.1      | 1.4       | 262<br>2.8 | 278<br>3.0 | 540<br>2.9   | 48.5  | 51.5      | 1.5        | 2<br>0.8  | 6<br>2.2     | 8<br>1.5  |
| UNOV (OAH)                               | 139        | 240        | 379          | 267          | (2.2      | 1.0       | 145        | 241        | 386          | 27.6  | 62.4      |            | 6         | 1            | 7         |
|  | 1.5        | 2.6        | 2.1          | 36.7         | 63.3      | 1.0       | 1.6        | 2.6        | 2.1          | 37.6  | 62.4      | 1.1        | 4.3       | 0.4          | 1.8       |
| UNEP (FF)                                | 802<br>8.9 | 521<br>5.6 | 1 323<br>7.2 | 60.6         | 39.4      | 3.6       | 816<br>8.8 | 512<br>5.5 | 1 328<br>7.1 | 61.4  | 38.6      | 3.7        | 14<br>1.7 | (9)<br>(1.7) | 5<br>0.4  |
| OHRLLS (HQ)                              | 14         | 12         | 26           | 00.0         | 57        | 5.0       | 15         | 15         | 30           | 0111  | 20.0      | <i>5.,</i> | 1         | 3            | 4         |
| Offices (fig)                            | 0.2        | 0.1        | 0.1          | 53.8         | 46.2      | 0.1       | 0.2        | 0.2        | 0.2          | 50.0  | 50.0      | 0.1        | 7.1       | 25.0         | 15.4      |
| OSCS (FF)                                | _          | _          | _            |              |           |           | 2          | 2          | 4            |       |           |            | 2         | 2            | 4         |
|  | _          | _          | _            | _            | _         | _         | _          | _          | _            | 50.0  | 50.0      | _          | _         | _            | _         |
| OSET (HQ)                                | _          | _          | _            |              |           |           | 2          | 2          | 4            | 50.0  | 50.0      |            | 2         | 2            | 4         |
| T. T | _          | -          | -            | _            | _         | _         | -          | -          | -            | 50.0  | 50.0      | _          | _         | -            | _         |
| UNON (OAH)                               | 184<br>2.0 | 168<br>1.8 | 352<br>1.9   | 52.3         | 47.7      | 1.0       | 194<br>2.1 | 162<br>1.7 | 356<br>1.9   | 54.5  | 45.5      | 1.0        | 10<br>5.4 | (6)<br>(3.6) | 4<br>1.1  |
| GCO (HQ)                                 | 17         | 5          | 22           |              |           |           | 20         | 5          | 25           |       |           |            | 3         | _            | 3         |
| 000 (114)                                | 0.2        | 0.1        | 0.1          | 77.3         | 22.7      | 0.1       | 0.2        | 0.1        | 0.1          | 80.0  | 20.0      | 0.1        | 17.6      | _            | 13.6      |
| ETHICS (CS)                              | 6          | 5          | 11           |              |           |           | 8          | 5          | 13           |       |           |            | 2         | _            | 2         |
|  | 0.1        | 0.1        | 0.1          | 54.5         | 45.5      | _         | 0.1        | 0.1        | 0.1          | 61.5  | 38.5      | _          | 33.3      | _            | 18.2      |
| HSU (HQ)                                 | 4          | 1          | 5            | 80.0         | 20.0      | _         | 6<br>0.1   | 1          | 7            | 85.7  | 14.3      | _          | 2<br>50.0 | _            | 2<br>40.0 |
| OAL(CC)                                  | 32         | 17         | 49           | 80.0         | 20.0      | _         | 35         |            |              | 65.7  | 14.5      | _          | 30.0      |              | 2         |
| OAJ (CS)                                 | 0.4        | 0.2        | 0.3          | 65.3         | 34.7      | 0.1       | 0.4        | 16<br>0.2  | 51<br>0.3    | 68.6  | 31.4      | 0.1        | 9.4       | (1)<br>(5.9) | 4.1       |
| OSRSG-SVC (FF)                           | 12         | 4          | 16           |              |           |           | 13         | 5          | 18           |       |           |            | 1         | 1            | 2         |
|  | 0.1        | _          | 0.1          | 75.0         | 25.0      | _         | 0.1        | 0.1        | 0.1          | 72.2  | 27.8      | 0.1        | 8.3       | 25.0         | 12.5      |
| UNOP (HQ)                                | 8          | 7          | 15           |              |           |           | 10         | 7          | 17           |       |           |            | 2         | _            | 2         |
|  | 0.1        | 0.1        | 0.1          | 53.3         | 46.7      | _         | 0.1        | 0.1        | 0.1          | 58.8  | 41.2      | _          | 25.0      | _            | 13.3      |
| ACABQ-SEC (HQ)                           | 9<br>0.1   | 2          | 11<br>0.1    | 81.8         | 18.2      | _         | 9<br>0.1   | 3          | 12<br>0.1    | 75.0  | 25.0      | _          | _<br>_    | 1<br>50.0    | 1<br>9.1  |
| DPPA (FF)                                | 235        | 150        | 385          | 01.0         | 10.2      |           | 231        | 155        | 386          | 75.0  | 20.0      |            | (4)       | 5            | 1         |
| DITA (IT)                                | 2.6        | 1.6        | 2.1          | 61.0         | 39.0      | 1.0       | 2.5        | 1.7        | 2.1          | 59.8  | 40.2      | 1.1        | (1.7)     | 3.3          | 0.3       |
| OSAA (HQ)                                | 14         | 13         | 27           |              |           |           | 14         | 14         | 28           |       |           |            | _         | 1            | 1         |
|  | 0.2        | 0.1        | 0.1          | 51.9         | 48.1      | 0.1       | 0.2        | 0.1        | 0.1          | 50.0  | 50.0      | 0.1        | _         | 7.7          | 3.7       |

|                 |            |            | 2020       | )     |           |           |            |            | 202        | 1     |           |           |               |               |               |
|-----------------|------------|------------|------------|-------|-----------|-----------|------------|------------|------------|-------|-----------|-----------|---------------|---------------|---------------|
|                 | Λ          | lumber     |            | Po    | ercentage |           | i          | Number     |            | P     | ercentage |           |               | Change        |               |
| Entity grouping | Women      | Men        | All staff  | Women | Men       | All staff | Women      | Men        | All staff  | Women | Men       | All staff | Women         | Men           | All staff     |
| OSRSG-CAAC (FF) | 12         | 2          | 14         |       |           |           | 12         | 3          | 15         |       |           |           | _             | 1             | 1             |
|                 | 0.1        | _          | 0.1        | 85.7  | 14.3      | _         | 0.1        | _          | 0.1        | 80.0  | 20.0      | _         | _             | 50.0          | 7.1           |
| OVRA (FF)       | 2          | 1          | 3          | 66.7  | 33.3      | _         | 3          | 1<br>-     | 4 –        | 75.0  | 25.0      | _         | 1<br>50.0     | _             | 1<br>33.3     |
| BOA-SEC (HQ)    | 5<br>0.1   | 2          | 7<br>-     | 71.4  | 28.6      | _         | 5<br>0.1   | 2          | 7          | 71.4  | 28.6      | _         | _<br>_        | _<br>_        | _<br>_        |
| CTED (PO)       | 33<br>0.4  | 18<br>0.2  | 51<br>0.3  | 64.7  | 35.3      | 0.1       | 31<br>0.3  | 20<br>0.2  | 51<br>0.3  | 60.8  | 39.2      | 0.1       | (2)<br>(6.1)  | 2<br>11.1     | _             |
| ODA (HQ)        | 45<br>0.5  | 35<br>0.4  | 80<br>0.4  | 56.3  | 43.8      | 0.2       | 41<br>0.4  | 39<br>0.4  | 80<br>0.4  | 51.3  | 48.8      | 0.2       | (4)<br>(8.9)  | 4<br>11.4     | -             |
| OSC SEA (FF)    | 3          | 1          | 4          | 75.0  | 25.0      | -         | 3          | 1          | 4          | 75.0  | 25.0      | 0.2       | (0.7)         | -             | _             |
| RCNYO (REC)     | 3          | 2          | 5          | 60.0  | 40.0      | _         | 3          | 2          | 5          | 60.0  | 40.0      |           | _             | _             | _             |
| UNCC (HQ)       | 2          | 1          | 3          |       |           |           | 2          | 1          | 3          |       |           | _         | _             | _             | _             |
| IAAC-SEC (HQ)   | _<br>1     | 1          | 2          | 66.7  | 33.3      | _         | _          | 1          | 1          | 66.7  | 33.3      | _         | (1)           | _             | (1)           |
| OSEH (PO)       | 2          | _          | 2          | 50.0  | 50.0      | _         | _          | 1          | 1          | _     | 100.0     | _         | (100.0)       | 1             | (50.0)        |
| OSRSG-VAC (FF)  | -<br>7     | 4          | -<br>11    | 100.0 | _         | _         | -<br>7     | 3          | -<br>10    | _     | 100.0     | _         | (100.0)       | -<br>(1)      | (50.0)<br>(1) |
|                 | 0.1        | _          | 0.1        | 63.6  | 36.4      | _         | 0.1        | _          | 0.1        | 70.0  | 30.0      | _         | _             | (25.0)        | (9.1)         |
| OIOS (CS)       | 129<br>1.4 | 152<br>1.6 | 281<br>1.5 | 45.9  | 54.1      | 0.8       | 127<br>1.4 | 152<br>1.6 | 279<br>1.5 | 45.5  | 54.5      | 0.8       | (2)<br>(1.6)  | _<br>_        | (2)<br>(0.7)  |
| OOSA (HQ)       | 13<br>0.1  | 15<br>0.2  | 28<br>0.2  | 46.4  | 53.6      | 0.1       | 12<br>0.1  | 14<br>0.1  | 26<br>0.1  | 46.2  | 53.8      | 0.1       | (1)<br>(7.7)  | (1)<br>(6.7)  | (2)<br>(7.1)  |
| OSE HoA (PO)    | 8<br>0.1   | 6<br>0.1   | 14<br>0.1  | 57.1  | 42.9      | _         | 6<br>0.1   | 6<br>0.1   | 12<br>0.1  | 50.0  | 50.0      | _         | (2)<br>(25.0) | _<br>_        | (2)<br>(14.3) |
| UNOMS (CS)      | 19<br>0.2  | 9<br>0.1   | 28<br>0.2  | 67.9  | 32.1      | 0.1       | 18<br>0.2  | 8<br>0.1   | 26<br>0.1  | 69.2  | 30.8      | 0.1       | (1)<br>(5.3)  | (1)<br>(11.1) | (2)<br>(7.1)  |
| UNROD (HQ)      | 13<br>0.1  | 8<br>0.1   | 21<br>0.1  | 61.9  | 38.1      | 0.1       | 11<br>0.1  | 8<br>0.1   | 19<br>0.1  | 57.9  | 42.1      | 0.1       | (2)<br>(15.4) | -<br>-        | (2)<br>(9.5)  |
| UNOAU (PO)      | 23<br>0.3  | 33<br>0.4  | 56<br>0.3  | 41.1  | 58.9      | 0.2       | 21<br>0.2  | 30<br>0.3  | 51<br>0.3  | 41.2  | 58.8      | 0.1       | (2) (8.7)     | (3)<br>(9.1)  | (5)<br>(8.9)  |

|                                   |               |               | 2020           | )     |           |           |               |               | 202            | 1     |           |           |                |                |                 |
|-----------------------------------|---------------|---------------|----------------|-------|-----------|-----------|---------------|---------------|----------------|-------|-----------|-----------|----------------|----------------|-----------------|
|                                   |               | Number        |                | P     | ercentage |           |               | Number        |                | P     | ercentage |           |                | Change         |                 |
| Entity grouping                   | Women         | Men           | All staff      | Women | Men       | All staff | Women         | Men           | All staff      | Women | Men       | All staff | Women          | Men            | All staff       |
| DOS (CS)                          | 443<br>4.9    | 419<br>4.5    | 862<br>4.7     | 51.4  | 48.6      | 2.3       | 436<br>4.7    | 420<br>4.5    | 856<br>4.6     | 50.9  | 49.1      | 2.4       | (7)<br>(1.6)   | 1<br>0.2       | (6)<br>(0.7)    |
| OEERC (HQ)                        | 1<br>-        | 7<br>0.1      | 8 –            | 12.5  | 87.5      | _         | _<br>_        | _             | _<br>_         | _     | _         | _         | (1)<br>(100.0) | (7)<br>(100.0) | (8)<br>(100.0)  |
| UN75 (HQ)                         | 8<br>0.1      | 3             | 11<br>0.1      | 72.7  | 27.3      | _         | _<br>_        | _<br>_        | _<br>_         | _     | _         | _         | (8)<br>(100.0) | (3)<br>(100.0) | (11)<br>(100.0) |
| UNAKRT (FF)                       | 20<br>0.2     | 43<br>0.5     | 63<br>0.3      | 31.7  | 68.3      | 0.2       | 15<br>0.2     | 36<br>0.4     | 51<br>0.3      | 29.4  | 70.6      | 0.1       | (5)<br>(25.0)  | (7)<br>(16.3)  | (12)<br>(19.0)  |
| OICT (CS)                         | 75<br>0.8     | 166<br>1.8    | 241<br>1.3     | 31.1  | 68.9      | 0.7       | 68<br>0.7     | 159<br>1.7    | 227<br>1.2     | 30.0  | 70.0      | 0.6       | (7)<br>(9.3)   | (7)<br>(4.2)   | (14)<br>(5.8)   |
| DESA (HQ)                         | 508<br>5.6    | 356<br>3.8    | 864<br>4.7     | 58.8  | 41.2      | 2.3       | 491<br>5.3    | 350<br>3.7    | 841<br>4.5     | 58.4  | 41.6      | 2.4       | (17)<br>(3.3)  | (6)<br>(1.7)   | (23)<br>(2.7)   |
| DGC (CS)                          | 433<br>4.8    | 317<br>3.4    | 750<br>4.1     | 57.7  | 42.3      | 2.0       | 420<br>4.5    | 306<br>3.3    | 726<br>3.9     | 57.9  | 42.1      | 2.0       | (13)<br>(3.0)  | (11)<br>(3.5)  | (24)<br>(3.2)   |
| OCHA (FF)                         | 787<br>8.7    | 1 286<br>13.7 | 2 073<br>11.3  | 38.0  | 62.0      | 5.6       | 790<br>8.5    | 1 256<br>13.4 | 2 046<br>10.9  | 38.6  | 61.4      | 5.7       | 3<br>0.4       | (30)<br>(2.3)  | (27)<br>(1.3)   |
| DSS (FF)                          | 407<br>4.5    | 1 413<br>15.1 | 1 820<br>9.9   | 22.4  | 77.6      | 4.9       | 408<br>4.4    | 1 368<br>14.6 | 1 776<br>9.5   | 23.0  | 77.0      | 5.0       | 1<br>0.2       | (45)<br>(3.2)  | (44)<br>(2.4)   |
| DGACM (CS)                        | 1 194<br>13.3 | 984<br>10.5   | 2 178<br>11.9  | 54.8  | 45.2      | 5.9       | 1 180<br>12.7 | 942<br>10.1   | 2 122<br>11.4  | 55.6  | 44.4      | 5.9       | (14)<br>(1.2)  | (42)<br>(4.3)  | (56)<br>(2.6)   |
| Subtotal, departments/<br>offices | 9 005<br>63.3 | 9 353<br>41.4 | 18 358<br>49.8 | 49.1  | 50.9      | 49.8      | 9 323<br>64.7 | 9 373<br>43.9 | 18 696<br>52.3 | 49.9  | 50.1      | 52.3      | 318<br>3.5     | 20<br>0.2      | 338<br>1.8      |
| Regional commissions              |               |               |                |       |           |           |               |               |                |       |           |           |                |                |                 |
| ESCWA (REC)                       | 148<br>12.6   | 114<br>10.8   | 262<br>11.7    | 56.5  | 43.5      | 0.7       | 147<br>12.5   | 130<br>12.5   | 277<br>12.5    | 53.1  | 46.9      | 0.8       | (1)<br>(0.7)   | 16<br>14.0     | 15<br>5.7       |
| ECLAC (REC)                       | 309<br>26.3   | 237<br>22.4   | 546<br>24.4    | 56.6  | 43.4      | 1.5       | 316<br>26.8   | 241<br>23.3   | 557<br>25.1    | 56.7  | 43.3      | 1.6       | 7<br>2.3       | 4<br>1.7       | 11<br>2.0       |
| ECE (REC)                         | 134<br>11.4   | 102<br>9.6    | 236<br>10.6    | 56.8  | 43.2      | 0.6       | 143<br>12.1   | 103<br>9.9    | 246<br>11.1    | 58.1  | 41.9      | 0.7       | 9<br>6.7       | 1<br>1.0       | 10<br>4.2       |
| ESCAP (REC)                       | 294<br>25.0   | 221<br>20.9   | 515<br>23.1    | 57.1  | 42.9      | 1.4       | 291<br>24.7   | 216<br>20.8   | 507<br>22.9    | 57.4  | 42.6      | 1.4       | (3)<br>(1.0)   | (5)<br>(2.3)   | (8)<br>(1.6)    |

|  |                |                | 2020           | )     |           |           |                |                | 202            | 11    |           |           |                |                |                |
|--|----------------|----------------|----------------|-------|-----------|-----------|----------------|----------------|----------------|-------|-----------|-----------|----------------|----------------|----------------|
| -  |                | Number         |                | P     | ercentage |           |                | Number         |                | P     | ercentage |           |                | Change         |                |
| Entity grouping  | Women          | Men            | All staff      | Women | Men       | All staff | Women          | Men            | All staff      | Women | Men       | All staff | Women          | Men            | All staff      |
| ECA (REC)  | 291<br>24.7    | 384<br>36.3    | 675<br>30.2    | 43.1  | 56.9      | 1.8       | 283<br>24.0    | 346<br>33.4    | 629<br>28.4    | 45.0  | 55.0      | 1.8       | (8)<br>(2.7)   | (38)<br>(9.9)  | (46)<br>(6.8)  |
| Subtotal, regional<br>Commissions  | 1 176<br>8.3   | 1 058<br>4.7   | 2 234<br>6.1   | 52.6  | 47.4      | 6.1       | 1 180<br>8.2   | 1 036<br>4.8   | 2 216<br>6.2   | 53.2  | 46.8      | 6.2       | 4<br>0.3       | (22)<br>(2.1)  | (18)<br>(0.8)  |
| Tribunals  |                |                |                |       |           |           |                |                |                |       |           |           |                |                |                |
| IRMCT (HQ)   | 247<br>100.0   | 324<br>100.0   | 571<br>100.0   | 43.3  | 56.7      | 1.6       | 213<br>100.0   | 287<br>100.0   | 500<br>100.0   | 42.6  | 57.4      | 1.4       | (34)<br>(13.8) | (37)<br>(11.4) | (71)<br>(12.4) |
| Subtotal, tribunals  | 247<br>1.7     | 324<br>1.4     | 571<br>1.6     | 43.3  | 56.7      | 1.6       | 213<br>1.5     | 287<br>1.3     | 500<br>1.4     | 42.6  | 57.4      | 1.4       | (34)<br>(13.8) | (37)<br>(11.4) | (71)<br>(12.4) |
| Subtotal, departments/<br>offices, regional<br>commissions and tribunals             | 10 428<br>73.3 | 10 735<br>47.5 | 21 163<br>57.5 | 49.3  | 50.7      | 57.5      | 10 716<br>74.4 | 10 696<br>50.1 | 21 412<br>59.9 | 50.0  | 50.0      | 59.9      | 288<br>2.8     | (39)<br>(0.4)  | 249<br>1.2     |
| Peacekeeping operations and special political missions and other political presences |                |                |                |       |           |           |                |                |                |       |           |           |                |                |                |
| UNITAMS (PO)   | 8<br>0.2       | 10<br>0.1      | 18<br>0.1      | 44.4  | 55.6      | _         | 60<br>1.6      | 86<br>0.8      | 146<br>1.0     | 41.1  | 58.9      | 0.4       | 52<br>650.0    | 76<br>760.0    | 128<br>711.1   |
| MINUSMA (PO)   | 374<br>9.8     | 1 210<br>10.2  | 1 584<br>10.1  | 23.6  | 76.4      | 4.3       | 396<br>10.7    | 1 234<br>11.6  | 1 630<br>11.4  | 24.3  | 75.7      | 4.6       | 22<br>5.9      | 24<br>2.0      | 46<br>2.9      |
| UNITAD (PO)  | 47<br>1.2      | 92<br>0.8      | 139<br>0.9     | 33.8  | 66.2      | 0.4       | 68<br>1.8      | 91<br>0.9      | 159<br>1.1     | 42.8  | 57.2      | 0.4       | 21<br>44.7     | (1)<br>(1.1)   | 20<br>14.4     |
| UNMHA (PO)   | 18<br>0.5      | 57<br>0.5      | 75<br>0.5      | 24.0  | 76.0      | 0.2       | 20<br>0.5      | 70<br>0.7      | 90<br>0.6      | 22.2  | 77.8      | 0.3       | 2<br>11.1      | 13<br>22.8     | 15<br>20.0     |
| UNDOF (PO)   | 22<br>0.6      | 101<br>0.9     | 123<br>0.8     | 17.9  | 82.1      | 0.3       | 33<br>0.9      | 103<br>1.0     | 136<br>0.9     | 24.3  | 75.7      | 0.4       | 11<br>50.0     | 2<br>2.0       | 13<br>10.6     |
| UNSMIL (PO)  | 42<br>1.1      | 170<br>1.4     | 212<br>1.4     | 19.8  | 80.2      | 0.6       | 48<br>1.3      | 175<br>1.6     | 223<br>1.6     | 21.5  | 78.5      | 0.6       | 6<br>14.3      | 5<br>2.9       | 11<br>5.2      |
| UNSOM (PO)   | 69<br>1.8      | 180<br>1.5     | 249<br>1.6     | 27.7  | 72.3      | 0.7       | 74<br>2.0      | 183<br>1.7     | 257<br>1.8     | 28.8  | 71.2      | 0.7       | 5<br>7.2       | 3<br>1.7       | 8<br>3.2       |
| RSCE (CS)  | 185<br>4.9     | 160<br>1.3     | 345<br>2.2     | 53.6  | 46.4      | 0.9       | 190<br>5.2     | 161<br>1.5     | 351<br>2.4     | 54.1  | 45.9      | 1.0       | 5<br>2.7       | 1<br>0.6       | 6<br>1.7       |
| UNMIK (PO)   | 125<br>3.3     | 184<br>1.6     | 309<br>2.0     | 40.5  | 59.5      | 0.8       | 129<br>3.5     | 186<br>1.7     | 315<br>2.2     | 41.0  | 59.0      | 0.9       | 4<br>3.2       | 2<br>1.1       | 6<br>1.9       |

|                   |       |        | 2020      | )     |            |            |       |        | 202       | 1     |           |           |        |        |           |
|-------------------|-------|--------|-----------|-------|------------|------------|-------|--------|-----------|-------|-----------|-----------|--------|--------|-----------|
|                   | Ν     | lumber |           | P     | Percentage |            | i     | Number |           | P     | ercentage |           |        | Change |           |
| Entity grouping   | Women | Men    | All staff | Women | Men        | All staff  | Women | Men    | All staff | Women | Men       | All staff | Women  | Men    | All staff |
| UNFICYP (PO)      | 66    | 94     | 160       |       |            |            | 69    | 95     | 164       |       |           |           | 3      | 1      | 4         |
|                   | 1.7   | 0.8    | 1.0       | 41.3  | 58.8       | 0.4        | 1.9   | 0.9    | 1.1       | 42.1  | 57.9      | 0.5       | 4.5    | 1.1    | 2.5       |
| UNVMC (PO)        | 111   | 140    | 251       |       |            | ^ <b>-</b> | 115   | 140    | 255       |       |           |           | 4      | _      | 4         |
|                   | 2.9   | 1.2    | 1.6       | 44.2  | 55.8       | 0.7        | 3.1   | 1.3    | 1.8       | 45.1  | 54.9      | 0.7       | 3.6    | _      | 1.6       |
| OSESG-MYR (PO)    | 3     | 2      | 5         |       | 40.0       |            | 6     | 2      | 8         |       | 27.0      |           | 3      | _      | 3         |
|                   | 0.1   | _      | _         | 60.0  | 40.0       | _          | 0.2   | _      | 0.1       | 75.0  | 25.0      | _         | 100.0  | _      | 60.0      |
| UNISFA (PO)       | 46    | 213    | 259       |       |            |            | 51    | 211    | 262       |       |           |           | 5      | (2)    | 3         |
|                   | 1.2   | 1.8    | 1.7       | 17.8  | 82.2       | 0.7        | 1.4   | 2.0    | 1.8       | 19.5  | 80.5      | 0.7       | 10.9   | (0.9)  | 1.2       |
| UNSCO (PO)        | 15    | 47     | 62        |       |            |            | 19    | 45     | 64        |       |           |           | 4      | (2)    | 2         |
|                   | 0.4   | 0.4    | 0.4       | 24.2  | 75.8       | 0.2        | 0.5   | 0.4    | 0.4       | 29.7  | 70.3      | 0.2       | 26.7   | (4.3)  | 3.2       |
| ATSMT (PO)        | 4     | 12     | 16        |       |            |            | 3     | 14     | 17        |       |           |           | (1)    | 2      | 1         |
|                   | 0.1   | 0.1    | 0.1       | 25.0  | 75.0       | _          | 0.1   | 0.1    | 0.1       | 17.6  | 82.4      | _         | (25.0) | 16.7   | 6.3       |
| OPESG-WS (PO)     | _     | _      | _         |       |            |            | _     | 1      | 1         |       |           |           | _      | 1      | 1         |
|                   | _     | _      | _         | _     | _          | _          | _     | _      | _         | _     | 100.0     | _         | _      | _      | _         |
| OSASG-POG (PO)    | 11    | 2      | 13        |       |            |            | 11    | 3      | 14        |       |           |           | _      | 1      | 1         |
|                   | 0.3   | _      | 0.1       | 84.6  | 15.4       | _          | 0.3   | _      | 0.1       | 78.6  | 21.4      | _         | _      | 50.0   | 7.7       |
| POE-S. Sudan (PO) | _     | 1      | 1         |       |            |            | 1     | 1      | 2         |       |           |           | 1      | _      | 1         |
|                   | _     | _      | _         | _     | 100.0      | _          | _     | _      | _         | 50.0  | 50.0      | _         | _      | _      | 100.0     |
| UNMOGIP (PO)      | 12    | 55     | 67        |       |            |            | 14    | 54     | 68        |       |           |           | 2      | (1)    | 1         |
|                   | 0.3   | 0.5    | 0.4       | 17.9  | 82.1       | 0.2        | 0.4   | 0.5    | 0.5       | 20.6  | 79.4      | 0.2       | 16.7   | (1.8)  | 1.5       |
| UNOCA (PO)        | 15    | 22     | 37        |       |            |            | 17    | 21     | 38        |       |           |           | 2      | (1)    | 1         |
|                   | 0.4   | 0.2    | 0.2       | 40.5  | 59.5       | 0.1        | 0.5   | 0.2    | 0.3       | 44.7  | 55.3      | 0.1       | 13.3   | (4.5)  | 2.7       |
| UNOWAS (PO)       | 25    | 31     | 56        |       |            |            | 27    | 30     | 57        |       |           |           | 2      | (1)    | 1         |
|                   | 0.7   | 0.3    | 0.4       | 44.6  | 55.4       | 0.2        | 0.7   | 0.3    | 0.4       | 47.4  | 52.6      | 0.2       | 8.0    | (3.2)  | 1.8       |
| GOE-DRC (PO)      | 1     | _      | 1         |       |            |            | 1     | _      | 1         |       |           |           | _      | _      | _         |
|                   | _     | _      | _         | 100.0 | _          | _          | _     | _      | _         | 100.0 | _         | _         | _      | _      | _         |
| OMBUD (PO)        | 2     | _      | 2         |       |            |            | 2     | _      | 2         |       |           |           | _      | _      | _         |
|                   | 0.1   | _      | _         | 100.0 | _          | _          | 0.1   | _      | _         | 100.0 | _         | _         | _      | _      | _         |
| OSESG-SC1559 (PO) | 2     | _      | 2         |       |            |            | 2     | _      | 2         |       |           |           | _      | _      | _         |
|                   | 0.1   | _      | _         | 100.0 | _          | _          | 0.1   | _      | _         | 100.0 | _         | _         | _      | _      | _         |
| POE-DPRK (PO)     | 5     | _      | 5         |       |            |            | 5     | _      | 5         |       |           |           | _      | _      | _         |
|                   | 0.1   | _      | _         | 100.0 | _          | _          | 0.1   | _      | _         | 100.0 | _         | _         | _      | _      | _         |
| POE-Libya (PO)    | 1     | _      | 1         |       |            |            | 1     | _      | 1         |       |           |           | _      | _      | _         |
| • ` ′             | _     | _      | _         | 100.0 | _          | _          | _     | _      | _         | 100.0 | _         | _         | _      | _      | _         |

|                   |           |            | 2020       | )     |           |           |           |            | 202        | 1     |           |           |                |                |                |
|-------------------|-----------|------------|------------|-------|-----------|-----------|-----------|------------|------------|-------|-----------|-----------|----------------|----------------|----------------|
|                   | Λ         | lumber     |            | P     | ercentage |           | i         | Number     |            | P     | ercentage |           |                | Change         |                |
| Entity grouping   | Women     | Men        | All staff  | Women | Men       | All staff | Women     | Men        | All staff  | Women | Men       | All staff | Women          | Men            | All staff      |
| POE-Mali (PO)     | 1<br>-    | _<br>_     | 1<br>-     | 100.0 | -         | _         | 1 –       | _<br>_     | 1 –        | 100.0 | _         | _         | -<br>-         | -<br>-         | -<br>-         |
| POE-SOM (PO)      | 3<br>0.1  | 3          | 6<br>-     | 50.0  | 50.0      | _         | 3<br>0.1  | 3          | 6          | 50.0  | 50.0      | _         | -              | -              | -              |
| POE-Sudan (PO)    | -<br>-    | 1          | 1<br>-     | _     | 100.0     | _         | _<br>_    | 1          | 1<br>-     | _     | 100.0     | _         | _              | _<br>_         | _<br>_         |
| UNRCCA (PO)       | 9<br>0.2  | 21<br>0.2  | 30<br>0.2  | 30.0  | 70.0      | 0.1       | 8<br>0.2  | 22<br>0.2  | 30<br>0.2  | 26.7  | 73.3      | 0.1       | (1)<br>(11.1)  | 1<br>4.8       | _<br>_         |
| UNRGID (PO)       | 2<br>0.1  | 5<br>-     | 7<br>-     | 28.6  | 71.4      | _         | 2<br>0.1  | 5<br>-     | 7<br>-     | 28.6  | 71.4      | _         | _              | _              | _              |
| CNMC (PO)         | 4<br>0.1  | 6<br>0.1   | 10<br>0.1  | 40.0  | 60.0      | _         | 4<br>0.1  | 5<br>-     | 9<br>0.1   | 44.4  | 55.6      | _         | _              | (1)<br>(16.7)  | (1)<br>(10.0)  |
| OSASG-Cyprus (PO) | 11<br>0.3 | 7<br>0.1   | 18<br>0.1  | 61.1  | 38.9      | _         | 10<br>0.3 | 7<br>0.1   | 17<br>0.1  | 58.8  | 41.2      | _         | (1)<br>(9.1)   | _<br>_         | (1)<br>(5.6)   |
| POE-CAR (PO)      | 1 –       | 1          | 2 –        | 50.0  | 50.0      | _         | _<br>_    | 1          | 1<br>-     | _     | 100.0     | _         | (1)<br>(100.0) | -<br>-         | (1)<br>(50.0)  |
| POE-Yemen (PO)    | 2<br>0.1  | 6<br>0.1   | 8<br>0.1   | 25.0  | 75.0      | _         | 2<br>0.1  | 5<br>-     | 7<br>-     | 28.6  | 71.4      | _         | _<br>_         | (1)<br>(16.7)  | (1)<br>(12.5)  |
| OSESG-GL (PO)     | 11<br>0.3 | 11<br>0.1  | 22<br>0.1  | 50.0  | 50.0      | 0.1       | 10<br>0.3 | 10<br>0.1  | 20<br>0.1  | 50.0  | 50.0      | 0.1       | (1)<br>(9.1)   | (1)<br>(9.1)   | (2)<br>(9.1)   |
| OSESG-Yemen (PO)  | 18<br>0.5 | 62<br>0.5  | 80<br>0.5  | 22.5  | 77.5      | 0.2       | 18<br>0.5 | 60<br>0.6  | 78<br>0.5  | 23.1  | 76.9      | 0.2       | _<br>_         | (2)<br>(3.2)   | (2)<br>(2.5)   |
| SCR 2231 (PO)     | 3<br>0.1  | 5<br>-     | 8<br>0.1   | 37.5  | 62.5      | _         | 3<br>0.1  | 3          | 6          | 50.0  | 50.0      | _         | _<br>_         | (2)<br>(40.0)  | (2)<br>(25.0)  |
| UNSCOL (PO)       | 17<br>0.4 | 59<br>0.5  | 76<br>0.5  | 22.4  | 77.6      | 0.2       | 18<br>0.5 | 56<br>0.5  | 74<br>0.5  | 24.3  | 75.7      | 0.2       | 1<br>5.9       | (3)<br>(5.1)   | (2)<br>(2.6)   |
| MINUJUSTH (PO)    | -<br>-    | 3          | 3          | _     | 100.0     | _         | -<br>-    | _          | _<br>_     | _     | _         | _         | _              | (3)<br>(100.0) | (3)<br>(100.0) |
| OSESG-Syria (PO)  | 22<br>0.6 | 48<br>0.4  | 70<br>0.4  | 31.4  | 68.6      | 0.2       | 22<br>0.6 | 45<br>0.4  | 67<br>0.5  | 32.8  | 67.2      | 0.2       | -              | (3)<br>(6.3)   | (3)<br>(4.3)   |
| UNTSO (PO)        | 54<br>1.4 | 160<br>1.3 | 214<br>1.4 | 25.2  | 74.8      | 0.6       | 53<br>1.4 | 158<br>1.5 | 211<br>1.5 | 25.1  | 74.9      | 0.6       | (1)<br>(1.9)   | (2)<br>(1.3)   | (3)<br>(1.4)   |
| BINUH (PO)        | 40<br>1.1 | 53<br>0.4  | 93<br>0.6  | 43.0  | 57.0      | 0.3       | 38<br>1.0 | 51<br>0.5  | 89<br>0.6  | 42.7  | 57.3      | 0.2       | (2)<br>(5.0)   | (2)<br>(3.8)   | (4)<br>(4.3)   |

|  |                 |                 | 2020            | )     |           |           |                 |                 | 202             | 1     |           |           |                 |                   |                   |
|--|-----------------|-----------------|-----------------|-------|-----------|-----------|-----------------|-----------------|-----------------|-------|-----------|-----------|-----------------|-------------------|-------------------|
|  |                 | Number          |                 | Pe    | ercentage |           |                 | Number          |                 | P     | ercentage |           |                 | Change            |                   |
| Entity grouping  | Women           | Men             | All staff       | Women | Men       | All staff | Women           | Men             | All staff       | Women | Men       | All staff | Women           | Men               | All staff         |
| UNMISS (PO)  | 437<br>11.5     | 1 816<br>15.3   | 2 253<br>14.4   | 19.4  | 80.6      | 6.1       | 448<br>12.2     | 1 794<br>16.8   | 2 242<br>15.6   | 20.0  | 80.0      | 6.3       | 11<br>2.5       | (22)<br>(1.2)     | (11)<br>(0.5)     |
| UNSOS (PO)   | 150<br>3.9      | 335<br>2.8      | 485<br>3.1      | 30.9  | 69.1      | 1.3       | 151<br>4.1      | 321<br>3.0      | 472<br>3.3      | 32.0  | 68.0      | 1.3       | 1<br>0.7        | (14)<br>(4.2)     | (13)<br>(2.7)     |
| UNAMI (PO)   | 153<br>4.0      | 572<br>4.8      | 725<br>4.6      | 21.1  | 78.9      | 2.0       | 147<br>4.0      | 562<br>5.3      | 709<br>4.9      | 20.7  | 79.3      | 2.0       | (6)<br>(3.9)    | (10)<br>(1.7)     | (16)<br>(2.2)     |
| UNLB (CS)  | 148<br>3.9      | 272<br>2.3      | 420<br>2.7      | 35.2  | 64.8      | 1.1       | 148<br>4.0      | 256<br>2.4      | 404<br>2.8      | 36.6  | 63.4      | 1.1       | _<br>_          | (16)<br>(5.9)     | (16)<br>(3.8)     |
| UNIFIL (PO)  | 244<br>6.4      | 567<br>4.8      | 811<br>5.2      | 30.1  | 69.9      | 2.2       | 244<br>6.6      | 550<br>5.2      | 794<br>5.5      | 30.7  | 69.3      | 2.2       | _<br>_          | (17)<br>(3.0)     | (17)<br>(2.1)     |
| MINURSO (PO)   | 48<br>1.3       | 186<br>1.6      | 234<br>1.5      | 20.5  | 79.5      | 0.6       | 50<br>1.4       | 164<br>1.5      | 214<br>1.5      | 23.4  | 76.6      | 0.6       | 2<br>4.2        | (22)<br>(11.8)    | (20)<br>(8.5)     |
| OSESG (PO)   | 6<br>0.2        | 18<br>0.2       | 24<br>0.2       | 25.0  | 75.0      | 0.1       | _<br>_          | _<br>_          | _<br>_          | _     | _         | _         | (6)<br>(100.0)  | (18)<br>(100.0)   | (24)<br>(100.0)   |
| MINUSCA (PO)   | 305<br>8.0      | 932<br>7.9      | 1 237<br>7.9    | 24.7  | 75.3      | 3.4       | 296<br>8.0      | 913<br>8.6      | 1 209<br>8.4    | 24.5  | 75.5      | 3.4       | (9)<br>(3.0)    | (19)<br>(2.0)     | (28)<br>(2.3)     |
| UNAMA (PO)   | 165<br>4.3      | 890<br>7.5      | 1 055<br>6.7    | 15.6  | 84.4      | 2.9       | 151<br>4.1      | 856<br>8.0      | 1 007<br>7.0    | 15.0  | 85.0      | 2.8       | (14)<br>(8.5)   | (34)<br>(3.8)     | (48)<br>(4.5)     |
| UNIOGBIS (PO)  | 19<br>0.5       | 48<br>0.4       | 67<br>0.4       | 28.4  | 71.6      | 0.2       | _<br>_          | _<br>_          | _<br>_          | _     | _         | _         | (19)<br>(100.0) | (48)<br>(100.0)   | (67)<br>(100.0)   |
| MONUSCO (PO)   | 470<br>12.4     | 1 834<br>15.5   | 2 304<br>14.7   | 20.4  | 79.6      | 6.3       | 458<br>12.4     | 1 757<br>16.5   | 2 215<br>15.4   | 20.7  | 79.3      | 6.2       | (12)<br>(2.6)   | (77)<br>(4.2)     | (89)<br>(3.9)     |
| UNAMID (PO)  | 253<br>6.6      | 1 155<br>9.7    | 1 408<br>9.0    | 18.0  | 82.0      | 3.8       | 37<br>1.0       | 155<br>1.5      | 192<br>1.3      | 19.3  | 80.7      | 0.5       | (216)<br>(85.4) | (1 000)<br>(86.6) | (1 216)<br>(86.4) |
| Subtotal, peacekeeping operations and special political missions and other political presences | 3 805<br>26.7   | 11 859<br>52.5  | 15 664<br>42.5  | 24.3  | 75.7      | 42.5      | 3 684<br>25.6   | 10 666<br>49.9  | 14 350<br>40.1  | 25.7  | 74.3      | 40.1      | (121)<br>(3.2)  | (1 193)<br>(10.1) | (1 314) (8.4)     |
| Total  | 14 233<br>100.0 | 22 594<br>100.0 | 36 827<br>100.0 | 38.6  | 61.4      | 100.0     | 14 400<br>100.0 | 21 362<br>100.0 | 35 762<br>100.0 | 40.3  | 59.7      | 100.0     | 167<br>1.2      | (1 232)<br>(5.5)  | (1 065)<br>(2.9)  |

Table 2.A

Staff with geographical status by nationality, gender and grade, including appointments and separations, as at 31 December 2020 and 31 December 2021

(Population: 3,116)

|                        | As at 31 Decen | nber 2020 | D.    | SG   |     | USG   |      | ASG  | !    | D     | -2   | D     | -1   | F     | r-5  | I     | P-4  | 1     | ·-3 |         | P-2   |        |        | ovemen<br>mmar |       |     |     |     | As a | ıt 31 D | ecembe | r 2021 |     |     |       |                    |
|------------------------|----------------|-----------|-------|------|-----|-------|------|------|------|-------|------|-------|------|-------|------|-------|------|-------|-----|---------|-------|--------|--------|----------------|-------|-----|-----|-----|------|---------|--------|--------|-----|-----|-------|--------------------|
| Country of nationality | Gender         | Total .   | Appt. | Sep. | App | t. Se | p. A | ppt. | Sep. | Appt. | Sep | o. Appi | t. Se | гр. Ар | ppt. S | бер.           | Other | DSG | USG | ASG | D-2  | D-1     | P-5    | P-4    | P-3 | P-2 | Total | Desirable<br>range |
| Afghanistan            | Women          | _         | _     | _    | -   | _     | _    | _    | _    | _     | _    | _     | _    | _     | _    | _     | _    | _     | -   |         | -     | _      | _      | _              | _     | _   | _   | _   | _    | _       | _      | _      | _   |     | _     |                    |
|                        | Men            | 1         | _     | _    | -   | _     | _    | -    | _    | -     | _    | -     | -    | -     | -    | -     | -    | -     | -   |         | -     | _      | _      | _              | -     | -   | -   | -   | -    | -       | _      | _      | -   | 1   | 1     |                    |
|                        | All            | 1         | _     | _    | -   | _     | _    | -    | _    | _     | _    | _     | _    | _     | _    | -     | _    | _     | -   |         | -     | _      | _      | _              | -     | -   | -   | _   | -    | -       | -      | -      | _   | 1   | 1     | 4-14               |
| Albania                | Women          | 6         | _     | _    | -   | _     | _    | -    | _    | -     | _    | -     | _    | -     | -    | -     | _    | _     | -   |         | -     | _      | _      | _              | 1     | -   | -   | _   | -    | _       | 1      | 4      | 1   | 1   | 7     |                    |
|                        | Men            | 1         | _     | _    | -   | _     | _    | -    | _    | _     | _    | _     | _    | _     | _    | _     | _    | _     | -   |         | -     | _      | _      | _              | _     | _   | _   | _   | _    | _       | 1      | _      | _   | _   | 1     |                    |
|                        | All            | 7         | _     | _    | -   | _     | _    | -    | _    | _     | _    | _     | _    | _     | _    | _     | _    | _     | -   |         | -     | _      | _      | _              | 1     | _   | _   | _   | _    | _       | 2      | 4      | 1   | 1   | 8     | 3-14               |
| Algeria                | Women          | 3         | _     | _    | -   | _     | _    | -    | _    | _     | _    | _     | _    | _     | _    | _     | _    | _     | -   |         | -     | -      | _      | _              | 1     | _   | -   | _   | -    | -       | 1      | 1      | 1   | 1   | 4     |                    |
|                        | Men            | 7         | _     | _    | -   | _     | _    | _    | _    | -     | _    | _     | _    | -     | -    | _     | _    | _     | -   |         | -     | _      | _      | _              | 1     | _   | -   | -   | -    | _       | 3      | 4      | 1   | -   | 8     |                    |
|                        | All            | 10        | _     | _    | -   | -     | _    | -    | _    | -     | -    | -     | -    | -     | -    | -     | -    | -     | -   |         | -     | _      | _      | _              | 2     | -   | -   | -   | -    | -       | 4      | 5      | 2   | 1   | 12    | 6-16               |
| Andorra                | Women          | -         | _     | _    | -   | _     | _    | -    | _    | _     | _    | _     | _    | _     | _    | -     | _    | _     | -   |         | -     | _      | _      | _              | _     | _   | _   | _   | _    | _       | _      | _      | _   | -   | _     |                    |
|                        | Men            | _         | _     | _    | -   | _     | _    | -    | _    | _     | _    | _     | _    | _     | _    | _     | _    | _     | -   |         | -     | _      | _      | _              | _     | _   | _   | _   | _    | _       | _      | _      | _   | _   | _     |                    |
|                        | All            | _         | _     | _    | -   | _     | _    | _    | _    | -     | _    | _     | _    | -     | -    | _     | _    | _     | -   |         | -     | _      | _      | _              | -     | _   | _   | -   | -    | _       | _      | _      | -   | -   | _     | 3-14               |
| Angola                 | Women          | -         | -     | _    | -   | _     | _    | _    | -    | -     | -    | -     | -    | -     | -    | -     | _    | -     | -   |         | -     | _      | _      | _              | -     | -   | -   | -   | -    | _       | _      | -      | -   | -   | -     |                    |
|                        | Men            | _         | _     | _    | -   | _     | _    | _    | _    | -     | _    | _     | _    | -     | -    | _     | _    | _     | -   |         | -     | _      | _      | _              | -     | _   | _   | -   | -    | _       | _      | _      | -   | -   | _     |                    |
|                        | All            | -         | -     | -    | -   | -     | _    | -    | _    | -     | _    | -     | -    | -     | -    | -     | -    | -     | -   |         | -     | _      | _      | -              | -     | -   | -   | -   | -    |         |        | -      | -   | -   |       | 4–14               |
| Antigua and            | Women          | 1         | -     | _    | -   | _     | _    | _    | -    | -     | -    | -     | -    | -     | -    | -     | _    | -     | -   |         | -     | _      | _      | _              | (1)   | -   | -   | -   | -    | _       | _      | -      | -   | -   | -     |                    |
| Barbuda                | Men            | -         | -     | _    | -   | -     | _    | -    | -    | -     | _    | -     | -    | -     | -    | -     | -    | -     | -   |         | -     | _      | _      | _              | -     | -   | -   | -   | -    | -       | _      | -      | -   | -   | -     |                    |
|                        | All            | 1         | _     | _    | -   | -     | _    | -    | _    | -     | _    | -     | -    | -     | -    | -     | _    | -     | -   |         | -     | _      | -      | _              | (1)   | -   | -   | -   | -    |         |        | -      | -   | -   | -     | 3-14               |
| Argentina              | Women          | 15        | -     | _    | -   | -     | _    | -    | -    | -     | _    | -     | -    | -     | -    | -     | -    | -     | -   |         | -     | _      | _      | _              | 2     | -   | 1   | -   | -    | -       | 2      | 6      | 8   | -   | 17    |                    |
|                        | Men            | 16        | _     | _    | -   | -     | _    | -    | _    | -     | -    | -     | -    | -     | -    | -     | -    | 1     | -   |         | -     | _      | 1      | _              | (3)   | -   | -   | -   | -    | -       | 4      | 4      | 6   | -   | 14    |                    |
|                        | All            | 31        | _     | _    | -   | -     | _    | -    | _    | -     | _    | -     | -    | -     | -    | -     | _    | 1     | -   |         | -     | _      | 1      | _              | (1)   | -   | 1   | -   | -    | -       | 6      | 10     | 14  | -   | 31    | 22-31              |
| Armenia                | Women          | 5         | -     | -    | -   | -     | _    | -    | _    | -     | -    | -     | -    | -     | -    | -     | -    | -     | -   |         | -     | _      | _      | _              | -     | -   | -   | -   | -    | _       | _      | 2      | 3   | -   | 5     |                    |
|                        | Men            | 7         | -     | _    | -   | -     | _    | -    | -    | -     | _    | -     | -    | -     | -    | -     | -    | -     | -   |         | -     | _      | _      | _              | -     | -   | 1   | -   | -    | -       | 2      | 1      | 3   | -   | 7     |                    |
|                        | All            | 12        | -     | _    | -   | -     | _    | -    | _    | _     | _    | -     | _    | -     | _    | -     | _    | _     | -   |         | -     | _      | -      | -              | -     | -   | 1   | _   | -    |         | 2      | 3      | 6   |     | 12    | 3-14               |
| Australia              | Women          | 27        | -     | _    | -   |       |      | -    | _    | -     | -    | 1     | _    | _     | _    | _     | _    | _     | -   | - 2     | 2     | -      | 3      | -              | (5)   | -   | -   | 1   | 1    | 3       | 1      | 5      | 5   | 9   | 25    | _                  |
|                        | Men            | 29        | -     | _    | -   | _     | _    | -    | _    | -     | -    | -     | -    | -     | -    | 1     | 1    | -     | -   | - 5     | 5     | 1      | 6      | 2              | (1)   | -   | -   | _   | 1    | 1       | 10     | 8      | 3   | 9   | 32    |                    |
|                        | All            | 56        | _     | _    | -   | _     | _    | _    | _    | _     | _    | 1     | _    | _     | -    | 1     | 1    | _     | -   | - 7     | 7     | 1      | 9      | 2              | (6)   | _   | _   | 1   | 2    | 4       | 11     | 13     | 8   | 18  | 57    | 44-60              |

|                        | As at 31 Decen | nber 2020 | D     | )SG  |     | USG    |      | ASC   | G    | E     | <b>D-</b> 2 | I       | )- <i>1</i> |        | P-5    |      | P-4    |       | P     | 3    | P     | -2   |       | Movem<br>summa |       |     |     |     | As  | at 31 D | )ecemb | er 2021 | !   |     |       |                    |
|------------------------|----------------|-----------|-------|------|-----|--------|------|-------|------|-------|-------------|---------|-------------|--------|--------|------|--------|-------|-------|------|-------|------|-------|----------------|-------|-----|-----|-----|-----|---------|--------|---------|-----|-----|-------|--------------------|
| Country of nationality | Gender         | Total     | Appt. | Sep. | App | t. Sej | p. A | Appt. | Sep. | Appt. | Sep         | . Appt. | Sep         | о. Арр | t. Sep | . Aj | pt. Se | ер. 1 | Appt. | Sep. | Appt. | Sep. | Appt. | Sep.           | Other | DSG | USG | ASG | D-2 | D-1     | P-5    | P-4     | P-3 | P-2 | Total | Desirable<br>range |
| Austria                | Women          | 13        | _     | _    | -   |        | _    | _     | _    | _     | _           |         | _           |        |        | -    | _      | _     | _     | _    | _     | _    | _     | _              | _     | _   | _   | _   | _   | 1       | 4      | 4       | 4   | _   | 13    |                    |
|                        | Men            | 20        | _     | -    | -   |        | _    | -     | _    | -     | -           |         | -           |        |        | -    | _      | _     | -     | _    | -     | _    | _     | -              | -     | -   | -   | 1   | -   | 1       | 4      | 9       | 4   | 1   | 20    |                    |
|                        | All            | 33        | _     | -    | -   |        | _    | -     | _    | -     | -           |         | -           |        |        | -    | _      | _     | -     | _    | -     | _    | _     | -              | -     | -   | -   | 1   | -   | 2       | 8      | 13      | 8   | 1   | 33    | 16-26              |
| Azerbaijan             | Women          | 2         | _     | _    | -   |        | _    | _     | _    | _     | _           |         | -           |        |        | -    | _      | _     | _     | _    | _     | _    | _     | _              | _     | _   | _   | _   | _   | _       | _      | 2       | _   | _   | 2     |                    |
|                        | Men            | 5         | _     | _    | -   |        | _    | _     | _    | _     | -           |         | -           |        |        | -    | -      | _     | _     | _    | _     | _    | _     | -              | -     | _   | _   | _   | _   | _       | _      | 2       | 3   | _   | 5     |                    |
|                        | All            | 7         | _     | -    | -   |        | _    | -     | _    | -     | -           |         | -           |        |        | -    | _      | _     | -     | _    | -     | _    | _     | -              | -     | -   | -   | _   | -   | -       | -      | 4       | 3   | -   | 7     | 4-14               |
| Bahamas                | Women          | 6         | _     | _    | -   | _      | _    | _     | _    | _     | _           | _       | -           |        |        | -    | _      | _     | _     | _    | _     | _    | _     | _              | (2)   | _   | _   | _   | _   | _       | 1      | 1       | 1   | 1   | 4     |                    |
|                        | Men            | 1         | _     | _    | -   |        | _    | _     | _    | _     | -           |         | -           |        |        | -    | -      | _     | _     | _    | _     | _    | _     | -              | -     | _   | _   | _   | _   | _       | _      | _       | 1   | _   | 1     |                    |
|                        | All            | 7         | _     | _    | -   |        | _    | _     | _    | _     | _           |         | -           |        |        | -    | _      | _     | _     | _    | _     | _    | _     | _              | (2)   | _   | _   | _   | _   | _       | 1      | 1       | 2   | 1   | 5     | 3-14               |
| Bahrain                | Women          | 3         | _     | _    | -   | _      | _    | _     | _    | _     | _           |         | -           |        |        | _    | _      | _     | _     | _    | _     | _    | _     | _              | (1)   | _   | _   | _   | _   | _       | _      | _       | _   | 2   | 2     |                    |
|                        | Men            | _         | _     | _    | -   |        | _    | _     | -    | _     | _           |         | -           |        |        | -    | _      | _     | _     | _    | _     | _    | _     | _              | _     | _   | _   | _   | _   | _       | _      | _       | _   | _   | _     |                    |
|                        | All            | 3         | _     | _    | -   |        | _    | _     | _    | _     | -           |         | -           |        |        | -    | _      | _     | _     | -    | _     | _    | _     | _              | (1)   | -   | _   | _   | -   | _       | _      | _       | _   | 2   | 2     | 4-14               |
| Bangladesh             | Women          | 3         | _     | _    |     |        | _    | _     | _    | _     | _           |         | -           |        |        | -    | _      | _     | _     |      | _     | _    |       | _              | _     | _   | _   | _   | -   | _       | _      | 2       | 1   | _   | 3     |                    |
|                        | Men            | 12        | _     | _    | -   |        | _    | _     | _    | _     | _           | -       | -           |        |        | -    | _      | _     | _     | _    | _     | _    | _     | _              | _     | _   | _   | _   | _   | 1       | 1      | 5       | 1   | 4   | 12    |                    |
|                        | All            | 15        | _     | _    | -   |        | _    | _     | -    | _     | _           |         | -           |        |        | -    | _      | _     | _     | _    | _     | _    | _     | _              | _     | _   | _   | _   | _   | 1       | 1      | 7       | 2   | 4   | 15    | 7–16               |
| Barbados               | Women          | 5         | _     | _    |     |        | _    | _     | _    | _     | _           |         | -           |        |        | -    | _      | _     | _     |      | _     | _    |       | _              | _     | _   | _   | _   | -   | _       | _      | 1       | 1   | 3   | 5     |                    |
|                        | Men            | _         | _     | _    | -   |        | _    | _     | -    | _     | _           |         | -           |        |        | -    | _      | _     | _     | _    | 1     | _    | 1     | _              | _     | _   | _   | _   | _   | _       | _      | _       | _   | 1   | 1     |                    |
|                        | All            | 5         | _     | _    | -   |        | _    | _     | -    | _     | _           |         | -           |        |        | -    | _      | _     | _     | _    | 1     | _    | 1     | _              | _     | _   | _   | _   | _   | _       | _      | 1       | 1   | 4   | 6     | 3-14               |
| Belarus                | Women          | 3         | _     | _    | -   | _      | _    | _     | -    | _     | _           |         | -           |        |        |      | _      | _     | _     | _    | _     | _    | _     | _              | _     | _   | _   | _   | _   | 1       | _      | _       | 1   | 1   | 3     |                    |
|                        | Men            | 2         | _     | _    | -   |        | _    | _     | _    | _     | _           | -       | -           |        |        | -    | _      | _     | _     | _    | _     | _    | _     | _              | _     | _   | _   | _   | _   | 1       | _      | 1       | _   | _   | 2     |                    |
|                        | All            | 5         | _     | _    | -   |        | _    | _     | -    | _     | _           |         | -           |        |        | -    | _      | _     | _     | _    | _     | _    | _     | _              | _     | _   | _   | _   | _   | 2       | _      | 1       | 1   | 1   | 5     | 4-14               |
| Belgium                | Women          | 15        | _     | _    | -   |        | _    | _     | _    | _     | _           |         | -           |        |        | -    | _      | _     | _     |      | _     | _    |       | _              | (1)   | _   | _   | 1   | -   | 1       | 3      | 3       | 5   | 1   | 14    |                    |
|                        | Men            | 23        | _     | _    | -   |        | _    | _     | _    | _     | _           | -       | -           |        |        | -    | _      | _     | _     | _    | _     | _    | _     | _              | _     | _   | _   | _   | 2   | 1       | 3      | 5       | 11  | 1   | 23    |                    |
|                        | All            | 38        | _     | _    | -   |        | _    | _     | _    | _     | _           | -       | -           |        |        | -    | _      | _     | _     | _    | _     | _    | _     | _              | (1)   | _   | _   | 1   | 2   | 2       | 6      | 8       | 16  | 2   | 37    | 19–29              |
| Belize                 | Women          | _         | _     | _    | -   |        | _    | _     | _    | _     | _           |         | -           |        |        | -    | _      | _     | _     |      | _     | _    |       | _              | _     | _   | _   | _   | -   | _       | _      | _       | _   | _   | _     |                    |
|                        | Men            | _         | _     | _    | -   |        | _    | _     | _    | _     | -           |         | -           |        |        | -    | _      | _     | _     | -    | _     | _    | _     | _              | _     | _   | _   | _   | _   | _       | _      | _       | _   | _   | _     |                    |
|                        | All            | _         | _     | _    | -   |        | _    | _     | -    | _     | -           |         | -           |        |        | -    | _      | _     | _     | -    | -     | _    | _     | _              | _     | _   | _   | _   | _   | _       | _      | _       | _   | _   | _     | 3–14               |
| Benin                  | Women          | 1         | _     | -    | -   |        | _    | _     | _    | -     | _           |         | -           |        |        | -    | _      | _     | _     | _    | -     | _    |       | _              | -     | -   | -   | -   |     | 1       | _      | _       | _   | -   | 1     |                    |
|                        | Men            | 3         | _     | _    | -   |        | _    | _     | _    | _     | _           |         | _           |        |        | -    | _      | _     | _     | _    | _     | _    | _     | _              | _     | _   | _   | _   | _   | _       | 1      | 1       | 1   | _   | 3     |                    |
|                        | All            | 4         | _     | _    |     |        | _    | _     | _    | _     | _           |         | -           |        |        | _    | _      | _     | _     | _    | _     | _    | _     | _              | _     | _   | _   | _   | _   | 1       | 1      | 1       | 1   | _   | 4     | 3-14               |

A/77/580

|                        | As at 31 December | er 2020 | L     | OSG               |      | US   | G    |     | ASG    |               | D-2  | 2    | D     | -1   |      | P-5 |             | P-4   |       | P     | 3    | P     | -2   |       | Aovem<br>summa |       |     |     |     | As c | at 31 D | ecemb | er 2021 |     |     |    |                    |
|------------------------|-------------------|---------|-------|-------------------|------|------|------|-----|--------|---------------|------|------|-------|------|------|-----|-------------|-------|-------|-------|------|-------|------|-------|----------------|-------|-----|-----|-----|------|---------|-------|---------|-----|-----|----|--------------------|
| Country of nationality | Gender            | Total   | Appt. | . Se <sub>i</sub> | p. A | ppt. | Sep. | App | t. Sep | о. <i>А</i> р | ppt. | Sep. | Appt. | Sep. | Appt | Sep | . <i>Ap</i> | pt. S | ер. 1 | Appt. | Sep. | Appt. | Sep. | Appt. | Sep.           | Other | DSG | USG | ASG | D-2  | D-1     | P-5   | P-4     | P-3 | P-2 |    | Desirable<br>range |
| Bhutan                 | Women             | 1       | _     |                   | _    | _    | _    | -   |        | _             | _    | _    | _     | _    | _    | _   |             | _     | _     | -     | _    | _     | _    | _     | _              | _     | _   | _   | _   | _    | 1       | _     | _       | _   | _   | 1  |                    |
|                        | Men               | 3       | _     |                   | _    | -    | _    | -   |        | _             | _    | _    | _     | _    | _    | _   | -           | _     | _     | 1     | _    | _     | _    | 1     | _              | _     | _   | _   | _   | _    | _       | _     | 2       | 2   | _   | 4  |                    |
|                        | All               | 4       | _     |                   | _    | _    | _    | -   |        | _             | _    | _    | _     | _    | -    | -   |             | _     | _     | 1     | _    | _     | _    | 1     | _              | _     | _   | _   | _   | _    | 1       | _     | 2       | 2   | _   | 5  | 3-14               |
| Bolivia                | Women             | 2       | _     |                   | _    | _    | _    | -   |        |               | _    | _    | _     | _    | _    | _   |             | _     | _     | 1     | _    | _     | _    | 1     | _              | _     | _   | _   | _   | _    | _       | _     | _       | 3   | _   | 3  |                    |
| (Plurinational         | l<br>Men          | 3       | _     |                   | _    | _    | _    |     |        | _             | _    | _    | _     | _    | -    | -   |             | _     | _     | _     | _    | _     | _    | _     | _              | _     | _   | _   | _   | _    | _       | _     | 1       | 2   | _   | 3  |                    |
| State of)              | All               | 5       | _     |                   | _    | _    | _    |     |        | _             | _    | _    | _     | _    | -    | -   |             | _     | _     | 1     | _    | _     | _    | 1     | _              | _     | _   | _   | _   | _    | _       | _     | 1       | 5   | _   | 6  | 3–14               |
| Bosnia and             | Women             | 4       | _     |                   | _    | _    | _    | -   |        |               | _    | _    | _     | _    | _    | _   | -           | _     | _     | _     | _    | _     | _    | _     | _              | _     | _   | _   | _   | _    | _       | _     | 3       | 1   | _   | 4  |                    |
| Herzegovina            | Men               | 4       | _     |                   | _    | _    | _    |     |        | _             | _    | _    | _     | _    | -    | -   |             | _     | _     | _     | _    | _     | _    | _     | _              | 1     | _   | _   | _   | _    | _       | _     | 3       | 1   | 1   | 5  |                    |
|                        | All               | 8       | _     |                   | _    | _    | _    |     |        | _             | _    | _    | _     | _    | -    | -   |             | _     | _     | _     | _    | _     | _    | _     | _              | 1     | _   | _   | _   | _    | _       | _     | 6       | 2   | 1   | 9  | 3–14               |
| Botswana               | Women             | 5       | _     |                   | _    | _    | _    | -   |        |               | _    | _    | _     | _    | _    | _   |             | _     | _     | _     | _    | _     | _    | _     | _              | _     | _   | _   | _   | _    | _       | _     | 1       | 1   | 3   | 5  |                    |
|                        | Men               | 2       | _     |                   | _    | _    | _    | -   |        | _             | _    | _    | _     | _    | _    | _   | -           | _     | _     | _     | _    | _     | _    | _     | _              | _     | _   | _   | _   | _    | _       | _     | _       | 1   | 1   | 2  |                    |
|                        | All               | 7       | _     |                   | _    | _    | _    | -   |        | _             | _    | _    | _     | _    | _    |     | -           | _     | _     | _     | _    | _     | _    | _     | _              | _     | _   | _   | _   | _    | _       | _     | 1       | 2   | 4   | 7  | 3–14               |
| Brazil                 | Women             | 33      | _     |                   | _    | _    | _    | -   |        | _             | _    | _    | _     | _    | _    |     | -           | _     | _     | 2     | 1    | 2     | _    | 4     | 1              | _     | _   | 1   | _   | _    | _       | 3     | 9       | 12  | 11  | 36 |                    |
|                        | Men               | 26      | _     |                   | _    | _    | _    | -   |        | _             | _    | _    | _     | _    | _    |     | -           | _     | _     | 1     | 1    | 2     | _    | 3     | 1              | 1     | _   | _   | _   | _    | 1       | 3     | 10      | 7   | 8   | 29 |                    |
|                        | All               | 59      | _     |                   | _    | _    | _    |     |        | _             | _    | _    | _     | _    | -    | -   |             | _     | _     | 3     | 2    | 4     | _    | 7     | 2              | 1     | _   | 1   | _   | _    | 1       | 6     | 19      | 19  | 19  | 65 | 60-81              |
| Brunei                 | Women             | _       | _     |                   | _    | _    | _    | -   |        | _             | _    | _    | _     | _    | _    |     | -           | _     | _     | _     | _    | _     | _    | _     | _              | _     | _   | _   | _   | _    | _       | _     | _       | _   | _   | _  |                    |
| Darussalam             | Men               | _       | _     |                   | _    | _    | _    |     |        | _             | _    | _    | _     | _    | -    | -   |             | _     | _     | _     | _    | _     | _    | _     | _              | -     | _   | _   | _   | _    | _       | _     | _       | _   | _   | _  |                    |
|                        | All               | _       | _     |                   | _    | _    | _    |     |        | _             | _    | _    | _     | _    | -    | -   |             | _     | _     | _     | _    | _     | _    | _     | _              | -     | _   | _   | _   | _    | _       | _     | _       | _   | _   | _  | 3–14               |
| Bulgaria               | Women             | 13      | _     |                   | _    | _    | _    | -   |        | _             | _    | _    | _     | _    | _    |     | -           | _     | _     | 1     | _    | _     | _    | 1     | _              | 1     | _   | _   | _   | _    | 2       | 3     | 4       | 6   | _   | 15 |                    |
|                        | Men               | 6       | _     |                   | _    | _    | _    | -   |        | _             | _    | _    | _     | _    | _    |     | -           | _     | _     | _     | _    | _     | _    | _     | _              | _     | _   | _   | _   | _    | _       | 2     | 4       | _   | _   | 6  |                    |
|                        | All               | 19      | _     |                   | _    | _    | _    |     |        | _             | _    | _    | _     | _    | -    | -   |             | _     | _     | 1     | _    | _     | _    | 1     | _              | 1     | _   | _   | _   | _    | 2       | 5     | 8       | 6   | _   | 21 | 4–14               |
| Burkina Faso           | Women             | 2       | _     |                   |      | _    | _    |     |        |               | _    | _    | _     | _    | _    |     |             | _     | _     | _     | _    | _     | _    | _     | _              | (1)   | _   | _   | _   | _    | _       | _     | 1       | _   | _   | 1  |                    |
|                        | Men               | 5       | _     |                   | _    | _    | _    | -   |        | _             | _    | _    | _     | _    | _    |     | -           | _     | _     | _     | _    | _     | _    | _     | _              | (1)   | _   | _   | _   | _    | _       | 2     | 1       | _   | 1   | 4  |                    |
|                        | All               | 7       | _     |                   | _    | _    | _    | -   |        | _             | _    | _    | _     | _    | _    |     | -           | _     | _     | _     | _    | _     | _    | _     | _              | (2)   | _   | _   | _   | _    | _       | 2     | 2       | _   | 1   | 5  | 3–14               |
| Burundi                | Women             | 3       | _     |                   | _    | _    | _    |     |        | _             | _    | _    | _     | _    | _    | _   |             | _     | _     | 1     | 1    | _     | _    | 1     | 1              | 1     | _   | _   | _   | _    | 1       | _     | 1       | 2   | _   | 4  |                    |
|                        | Men               | 5       | _     |                   | _    | _    | _    | -   |        | _             | _    | _    | _     | _    | _    | _   | -           | _     | _     | _     | _    | _     | _    | _     | _              | _     | _   | _   | _   | _    | _       | 1     | 2       | 2   | _   | 5  |                    |
|                        | All               | 8       | _     |                   | _    | _    | _    | -   |        | _             | _    | _    | _     | _    | _    | _   | -           | _     | _     | 1     | 1    | _     | _    | 1     | 1              | 1     | _   | _   | _   | _    | 1       | 1     | 3       | 4   | _   | 9  | 3–14               |
| Cabo Verde             | Women             | 1       | _     |                   | _    | _    | _    | _   |        |               | _    | _    | _     | _    | _    |     | -           | _     | _     | _     | _    | _     | _    | _     | _              | _     | _   | 1   | _   | _    |         | _     | _       | _   | _   | 1  |                    |
|                        | Men               | _       | _     |                   | _    | _    | _    | _   |        | _             | _    | _    | _     | _    | _    | _   | -           | _     | _     | _     | _    | _     | _    | _     | _              | _     | _   | _   | _   | _    | _       | _     | _       | -   | _   | _  |                    |
|                        | All               | 1       | _     |                   | _    | _    | _    | _   |        |               | _    | _    | _     | _    | _    |     |             | _     | _     | _     | _    | _     | _    | _     | _              | _     | _   | 1   | _   | _    | _       | _     | _       | _   | _   | 1  | 3–14               |

|                        | As at 31 Decen | ıber 2020 | D     | )SG  | i    | USG    |      | ASG  | ÷    | D     | -2   | L     | )- <i>1</i> | 1     | P-5  |     | P-4                 |      | P-3   |      | P     | -2   |       | Movem<br>summa |       |     |     |     | As  | at 31 I | Decemb | er 202 | 1   |     |       |                    |
|------------------------|----------------|-----------|-------|------|------|--------|------|------|------|-------|------|-------|-------------|-------|------|-----|---------------------|------|-------|------|-------|------|-------|----------------|-------|-----|-----|-----|-----|---------|--------|--------|-----|-----|-------|--------------------|
| Country of nationality | Gender         | Total     | Appt. | Sep. | Appi | t. Sep | p. A | ppt. | Sep. | Appt. | Sep. | Appt. | Sep.        | Appt. | Sep. | App | ot. Se <sub>l</sub> | p. A | .ppt. | Sep. | Appt. | Sep. | Appt. | Sep.           | Other | DSG | USG | ASG | D-2 | D-1     | P-5    | P-4    | P-3 | P-2 | Total | Desirable<br>range |
| Cambodia               | Women          | _         | _     | _    | _    |        | _    | _    | _    | _     | _    | _     | _           | _     | _    |     | _                   | _    | _     | _    | _     | _    | _     | _              | _     | _   | _   | _   | _   | _       |        | _      | -   | _   | _     |                    |
|                        | Men            | 2         | _     | _    | -    |        | _    | _    | _    | _     | _    | _     | _           | _     | _    |     | _                   | _    | _     | _    | _     | _    | _     | _              | _     | _   | _   | _   | _   | _       | -      | _      | _   | 2   | 2     |                    |
|                        | All            | 2         | _     | _    | -    |        | _    | _    | _    | _     | _    | -     | _           | _     | _    |     | _                   | _    | _     | _    | _     | _    | _     | _              | _     | _   | _   | _   | _   | _       | _      | _      | _   | 2   | 2     | 3-14               |
| Cameroon               | Women          | 12        | _     | _    | _    |        |      | _    | _    | _     | _    | _     | _           | _     | _    |     | _                   | _    | _     | _    | _     | _    | _     | _              | (1)   | _   | 1   | _   | _   | _       | - 2    | 3      | 5   | _   | 11    |                    |
|                        | Men            | 19        | _     | _    | -    |        | _    | _    | _    | _     | _    | _     | _           | _     | _    |     | _                   | _    | _     | _    | _     | _    | _     | _              | (1)   | _   | _   | _   | _   | 2       | 4      | 8      | 4   | _   | 18    |                    |
|                        | All            | 31        | _     | _    | -    |        | _    | _    | _    | _     | _    | _     | _           | _     | _    |     | _                   | _    | _     | _    | _     | _    | _     | _              | (2)   | _   | 1   | _   | _   | 2       | 6      | 11     | 9   | _   | 29    | 4–14               |
| Canada                 | Women          | 53        | _     | _    | _    | -      | _    | _    | _    | _     | _    | _     | _           | _     |      |     | _                   | _    | 4     | 4    | _     | _    | 4     | 4              | (3)   | _   | _   | _   | 3   | 2       | 11     | 12     | 21  | 1   | 50    |                    |
|                        | Men            | 51        | _     | _    | -    |        | _    | _    | _    | _     | _    | _     | _           | _     | _    |     | _                   | _    | _     | _    | _     | _    | _     | _              | (7)   | _   | 1   | _   | 3   | 2       | 18     | 14     | 6   | _   | 44    |                    |
|                        | All            | 104       | _     | _    | _    |        | _    | _    | _    | _     | _    | _     | _           | _     | _    |     | _                   | _    | 4     | 4    | _     | _    | 4     | 4              | (10)  | _   | 1   | _   | 6   | 4       | 29     | 26     | 27  | 1   | 94    | 53-72              |
| Central                | Women          | 1         | _     | _    | _    |        | _    | _    | _    | _     |      | _     |             | _     |      |     | _                   | _    | _     | _    | _     | _    | _     | _              | (1)   | _   | _   | _   | _   | _       |        | _      | _   | _   | _     |                    |
| African                | Men            | 3         | _     | _    | -    |        | _    | _    | _    | _     | _    | _     | _           | _     | _    |     | _                   | _    | _     | _    | _     | _    | _     | _              | _     | _   | _   | _   | _   | _       | 1      | _      | _   | 2   | 3     |                    |
| Republic               | All            | 4         | _     | _    | _    |        | _    | _    | _    | _     | _    | _     | _           | _     | _    |     | _                   | _    | _     | _    | _     | _    | _     | _              | (1)   | _   | _   | _   | _   | _       | 1      | _      | _   | 2   | 3     | 3-14               |
| Chad                   | Women          | 1         | _     | _    |      |        |      | _    | _    | _     | _    | _     | _           | _     | _    |     | _                   | _    | _     | _    | _     | _    | _     | _              |       | _   | _   | _   | _   | _       |        |        | _   | 1   | 1     |                    |
|                        | Men            | 3         | _     | _    | _    |        | _    | _    | _    | _     | _    | _     | _           | _     | _    |     | _                   | _    | _     | _    | _     | _    | _     | _              | _     | _   | _   | _   | _   | _       | _      | 1      | 1   | 1   | 3     |                    |
|                        | All            | 4         | _     | _    | _    |        | _    | _    | _    | _     | _    | _     | _           | _     | _    |     | _                   | _    | _     | _    | _     | _    | _     | _              | _     | _   | _   | _   | _   | _       | -      | 1      | 1   | 2   | 4     | 3-14               |
| Chile                  | Women          | 9         | _     | _    | _    |        | _    | _    | _    | _     | _    | _     | _           | _     | _    |     | _                   | _    | _     | _    | _     | _    | _     | _              | (1)   | _   | 1   | _   | _   | _       | 1      | 3      | 3   | _   | 8     |                    |
|                        | Men            | 23        | _     | _    | _    |        | _    | _    | _    | _     | _    | _     | _           | _     | _    |     | _                   | _    | _     | _    | _     | _    | _     | _              | 2     | _   | _   | _   | _   | 4       | . 2    | 8      | 8   | 3   | 25    |                    |
|                        | All            | 32        | _     | _    | _    |        | _    | _    | _    | _     | _    | _     | _           | _     | _    |     | _                   | _    | _     | _    | _     | _    | _     | _              | 1     | _   | 1   | _   | _   | 4       | . 3    | 11     | 11  | 3   | 33    | 11-21              |
| China                  | Women          | 49        | _     | _    | _    |        | _    | _    | _    | _     | _    | _     | _           | 1     | _    |     | _                   | _    | 1     | _    | 4     | _    | 6     | _              | 3     | _   | _   | _   | _   | 2       | 12     | 9      | 16  | 19  | 58    |                    |
|                        | Men            | 46        | _     | _    | _    |        | _    | _    | _    | _     | _    | _     | _           | _     | _    |     | _                   | _    | 1     | 1    | 1     | _    | 2     | 1              | 1     | _   | 1   | _   | 4   | 6       | 9      | 5      | 13  | 10  | 48    | 237-               |
|                        | All            | 95        | _     | _    | -    |        | _    | _    | _    | _     | _    | _     | _           | 1     | _    |     | _                   | _    | 2     | 1    | 5     | _    | 8     | 1              | 4     | _   | 1   | _   | 4   | 8       | 21     | 14     | 29  | 29  | 106   | 231-               |
| Colombia               | Women          | 8         | _     | _    | _    |        |      | _    | _    | _     | _    | _     | _           | _     | _    |     | _                   | _    | 1     | _    | _     | _    | 1     | _              | _     | _   | _   | 1   | _   | 1       | 1      | 1      | 5   | _   | 9     |                    |
|                        | Men            | 3         | _     | _    | _    |        | _    | _    | _    | _     | _    | _     | _           | _     | _    |     | 1                   | 1    | _     | _    | _     | _    | 1     | 1              | 2     | _   | _   | _   | _   | _       | _      | 3      | 2   | _   | 5     |                    |
|                        | All            | 11        | _     | _    | _    |        | _    | _    | _    | _     | _    | _     | _           | _     | _    |     | 1                   | 1    | 1     | _    | _     | _    | 2     | 1              | 2     | _   | _   | 1   | _   | 1       | 1      | 4      | 7   | _   | 14    | 10-19              |
| Comoros                | Women          | -         | _     | _    | _    |        | _    | _    | _    | _     | _    | _     | _           | _     | _    |     | _                   | _    | _     | _    | _     | _    | _     | _              | _     | _   | _   | _   | _   | _       |        |        | _   | _   |       |                    |
|                        | Men            | 1         | _     | _    | _    |        | _    | _    | _    | _     | _    | _     | _           | _     | _    |     | _                   | _    | _     | _    | _     | _    | _     | _              | _     | _   | _   | _   | _   | _       | _      | _      | 1   | _   | 1     |                    |
|                        | All            | 1         | _     | _    | -    |        | _    | _    | _    | _     | _    | _     | _           | _     | _    |     | _                   | _    | _     | _    | _     | _    | _     | _              | _     | _   | _   | _   | _   | _       |        | _      | 1   | _   | 1     | 3–14               |
| Congo                  | Women          | 1         | _     | _    | _    |        |      | _    | _    | _     | _    | _     | _           | _     | _    |     | _                   | _    | 1     | _    | _     | _    | 1     | _              | _     | _   | _   | _   | _   | _       |        | 1      | 1   | _   | 2     |                    |
| -                      | Men            | 2         | _     | _    |      |        | _    | _    | _    | _     | _    | _     | _           | _     | _    |     |                     | _    | _     | _    | _     | _    | _     | _              | (1)   | _   | _   | _   | _   | _       | _      | _      | 1   | _   | 1     |                    |
|                        | All            | 3         | _     | _    | _    |        |      | _    | _    | _     | _    | _     | _           | _     | _    |     | _                   | _    | 1     | _    | _     | _    | 1     | _              | (1)   | _   | _   | _   | _   | _       |        | 1      | 2   | _   | 3     | 3-14               |

A/77/580

| Costa Rica V  M  Côte d'Ivoire V | Gender  Women  Men  All  Women  Men | 3<br>6<br>9 | Appt. | Sep. | Appt. | Sep. | App | pt. Sep | . Appi | t Sa |          |     |        |        |      |        |         |      |       |        |       |      |       |     |     |     |     |     |     |     |     |     |       | Desirable |
|----------------------------------|-------------------------------------|-------------|-------|------|-------|------|-----|---------|--------|------|----------|-----|--------|--------|------|--------|---------|------|-------|--------|-------|------|-------|-----|-----|-----|-----|-----|-----|-----|-----|-----|-------|-----------|
| A Côte d'Ivoire V                | Men<br>All<br>Women                 | 6           | -     | -    | 1     |      |     |         |        | . 56 | p. Appt. | Sep | . Appt | . Sep. | Appt | . Sep. | . Appt. | Sep. | Appt. | Sep. 1 | Appt. | Sep. | Other | DSG | USG | ASG | D-2 | D-1 | P-5 | P-4 | P-3 | P-2 | Total | range     |
| Côte d'Ivoire V                  | All<br>Women                        |             | -     |      |       | _    |     |         |        |      |          | -   |        |        | -    |        |         | -    | _     | _      | 1     | -    | _     | -   | 1   | _   | _   | _   | 1   | 1   | 1   | _   | 4     |           |
| Côte d'Ivoire V                  | Women                               | 9           |       | -    | _     | _    |     |         |        | _    |          | -   |        | -      | _    |        | _       | _    | _     | _      | _     | _    | _     | _   | _   | _   | _   | _   | 2   | 2   | 1   | 1   | 6     |           |
|                                  |                                     |             | _     | _    | 1     | _    |     |         |        | _    |          |     |        |        | _    |        |         | _    | _     | _      | 1     | _    | _     | _   | 1   | _   | _   | _   | 3   | 3   | 2   | 1   | 10    | 4–14      |
| _                                | Men                                 | 1           | _     | _    | _     | _    |     |         |        | _    |          | _   | -      |        | _    |        |         | _    | -     | _      | _     | _    | -     | _   | _   | _   | -   | _   | _   | _   | _   | 1   | 1     |           |
| N                                | IVICII                              | 6           | _     | _    | _     | _    |     |         |        | _    |          | _   |        |        | _    |        |         | _    | _     | _      | _     | _    | (2)   | _   | _   | _   | _   | _   | 2   | _   | 2   | _   | 4     |           |
| 1                                | All                                 | 7           | _     | _    | _     | _    |     |         |        | _    |          | _   |        |        | _    |        |         | _    | _     | _      | _     | _    | (2)   | _   | _   | _   | _   | _   | 2   | _   | 2   | 1   | 5     | 4-14      |
| Croatia V                        | Women                               | 3           | _     | _    | _     | _    |     |         |        | _    |          | _   |        | _      | _    |        | _       | _    | _     | _      | _     | _    | _     | _   | _   | _   | _   | _   | 1   | 1   | 1   | _   | 3     |           |
| 1                                | Men                                 | 5           | _     | _    | _     | _    |     |         |        |      |          | _   |        |        | _    | _      | _       | _    | _     | _      | _     | _    | _     | _   | _   | _   | _   | 1   | 1   | 2   | 1   | _   | 5     |           |
| I                                | All                                 | 8           | _     | _    | _     | _    |     |         |        |      |          | _   |        |        | _    | _      | _       | _    | _     | _      | _     | _    | _     | _   | _   | _   | _   | 1   | 2   | 3   | 2   | _   | 8     | 4-14      |
| Cuba V                           | Women                               | 1           | _     | _    | _     | _    |     |         |        | _    |          | _   |        |        | _    | _      | _       | _    | _     | _      | _     | _    | _     | _   | _   | _   | _   | _   | _   | _   | 1   | _   | 1     |           |
| 1                                | Men                                 | 3           | _     | _    | _     | _    |     |         |        |      |          | _   |        |        | _    | _      | _       | _    | _     | _      | _     | _    | (1)   | _   | _   | _   | 1   | _   | _   | _   | _   | 1   | 2     |           |
| į                                | All                                 | 4           | _     | _    | _     | _    |     |         |        | _    |          | _   |        | _      | _    |        |         | _    | _     | _      | _     | _    | (1)   | _   | _   | _   | 1   | _   | _   | _   | 1   | 1   | 3     | 5-14      |
| Cyprus V                         | Women                               | 2           | _     | _    | _     | _    |     |         |        |      |          | _   |        |        | _    |        |         | _    | _     | _      | _     | _    | _     | _   | _   | _   | _   | _   | _   | 2   | _   | _   | 2     |           |
|                                  | Men                                 | 1           | _     | _    | _     | _    |     |         |        | _    |          | _   |        | _      | _    |        |         | _    | _     | _      | _     | _    | _     | _   | _   | _   | _   | _   | _   | 1   | _   | _   | 1     |           |
| I                                | All                                 | 3           | _     | _    | _     | _    |     |         |        | _    |          | -   |        |        | -    |        |         | _    | _     | _      | _     | _    | _     | _   | _   | _   | -   | _   | _   | 3   | _   | _   | 3     | 3-14      |
| Czechia V                        | Women                               | 10          | _     | _    | _     | _    |     |         |        | _    | - 1      | _   |        |        | _    | _      | _       | _    | _     | _      | 1     | _    | _     | _   | _   | _   | _   | 1   | _   | 2   | 4   | 4   | 11    |           |
|                                  | Men                                 | 9           | _     | _    | _     | _    |     |         |        |      |          | _   |        |        | _    | _      | _       | _    | _     | _      | _     | _    | _     | _   | _   | _   | 1   | _   | 2   | 2   | 2   | 2   | 9     |           |
| I                                | All                                 | 19          | _     | _    | _     | _    |     |         |        | _    | - 1      | -   |        |        | -    |        |         | _    | _     | _      | 1     | _    | _     | _   | _   | _   | 1   | 1   | 2   | 4   | 6   | 6   | 20    | 9–19      |
| Democratic V                     | Women                               | _           | _     | _    | _     | _    |     |         |        | _    |          | _   |        | _      | _    |        | _       | _    | _     | _      | _     | _    | _     | _   | _   | _   | _   | _   | _   | _   | _   | _   | _     |           |
| People's N                       | Men                                 | _           | _     | _    | _     | _    |     |         |        | _    |          | _   |        | _      | _    |        |         | _    | _     | _      | _     | _    | _     | _   | _   | _   | _   | _   | _   | _   | _   | _   | _     |           |
| Republic of Korea A              | All                                 | _           | _     | _    | _     | _    |     |         |        |      |          | _   |        |        | _    | _      |         | _    | _     | _      | _     | _    | _     | _   | _   | _   | _   | _   | _   | _   | _   | _   | _     | 3–14      |
|                                  | Women                               | 3           | _     | _    |       | _    |     |         |        |      |          |     |        |        |      |        |         | _    | _     |        | _     | _    | _     | _   | _   | _   | _   |     | 2   |     | 1   | _   | 3     |           |
| Republic of                      | Men                                 | 6           | _     | _    | _     | _    |     |         |        |      |          | _   | _      |        | _    | _      | _       | _    | _     | _      | _     | _    | _     | _   | _   | _   | _   | _   | 1   | 1   | 4   | _   | 6     |           |
| the Congo                        | All                                 | 9           | _     | _    | _     | _    |     |         |        |      |          | _   | _      |        | _    | _      |         | _    | _     | _      | _     | _    | _     | _   | _   | _   | _   | _   | 3   | 1   | 5   | _   | 9     | 5-15      |
| -                                | Women                               | 10          | _     | _    |       |      |     |         |        |      |          |     |        |        |      |        |         |      | _     |        | _     | _    | (1)   | _   | 1   | _   |     | _   | 4   |     | 2   | 2   | 9     |           |
|                                  | Men                                 | 9           | _     | _    | _     | _    |     |         |        |      |          | _   | _      |        | _    | _      | _       | _    | _     | _      | _     | _    | (1)   | _   | _   | _   | 1   | 1   | 3   | 1   | 2   | 1   | 9     |           |
|                                  | All                                 | 19          | _     | _    | _     | _    |     |         |        |      |          | _   | _      |        | _    | _      | _       | _    | _     | _      | _     | _    | (1)   | _   | 1   | _   | 1   | 1   | 7   | 1   | 4   | 3   |       | 14–23     |
|                                  | Women                               |             |       |      |       |      |     |         |        |      |          |     |        |        |      |        |         |      |       |        | _     |      | -     |     |     |     | _   | _   |     |     |     |     |       |           |
|                                  | Men                                 | 2           | _     | _    | _     | _    |     |         | _      |      |          | _   | _      |        | _    | _      |         | _    | _     | _      | _     | _    | _     | _   | _   | _   | _   | 1   | _   | 1   | _   | _   | 2     |           |
|                                  | All                                 | 2           | _     | _    | _     | _    |     | _       | _      | _    | _        | _   | _      | _      | _    | _      | _       | _    | _     | _      | _     | _    | _     | _   | _   | _   | _   | 1   | _   | 1   | _   | _   | 2     | 3–14      |

|                        | As at 31 Decen | ıber 2020 | L     | )SG |       | USC  | 7    | AS    | SG   | I     | D-2 | i       | D-1 |       | P-5    |                  | P-4    |      | P     | 3    | P     | 2-2  |       | Moven<br>summe |       |     |     |     | A          | s at 31    | Dece | mber . | 2021 |     |     |       |                    |
|------------------------|----------------|-----------|-------|-----|-------|------|------|-------|------|-------|-----|---------|-----|-------|--------|------------------|--------|------|-------|------|-------|------|-------|----------------|-------|-----|-----|-----|------------|------------|------|--------|------|-----|-----|-------|--------------------|
| Country of nationality | Gender         | Total     | Appt. | Sep | o. Ap | ppt. | Sep. | Appt. | Sep. | Appt. | Sep | . Appt. | Sep | . App | t. Sep | . A <sub>I</sub> | ppt. ! | Sep. | Appt. | Sep. | Appt. | Sep. | Appt. | Sep.           | Other | DSG | USG | ASG | D-:        | 2 D-       | 1 F  | P-5    | P-4  | P-3 | P-2 | Total | Desirable<br>range |
| Fiji                   | Women          | 7         | _     | -   | _     | _    | _    | _     | _    | _     | _   |         | _   |       |        | -                | _      | _    | _     | _    | _     | _    | _     | _              | _     | _   | _   | _   |            | _ :        | 1    | 3      | 2    | 1   | _   | 7     |                    |
|                        | Men            | 7         | _     | -   | -     | _    | _    | _     | _    | _     | _   |         | -   |       |        | -                | _      | _    | _     | _    | _     | _    | _     | _              | _     | _   | _   | _   |            | - :        | 2    | 3      | 2    | _   | _   | 7     |                    |
|                        | All            | 14        | _     | -   | _     | _    | _    | _     | _    | _     | -   |         | -   |       |        | _                | _      | _    | _     | _    | _     | _    | _     | _              | _     | _   | _   | _   |            | - <i>í</i> | 3    | 6      | 4    | 1   | _   | 14    | 3-14               |
| Finland                | Women          | 19        | _     | _   | _     | _    | _    | _     | _    | _     | _   |         | _   |       |        | _                | _      | _    | _     | _    | _     | _    |       | _              | (3)   |     | _   |     | . j        | 1          | 1    | 1      | 9    | 3   | 1   | 16    |                    |
|                        | Men            | 6         | _     | -   | _     | _    | _    | _     | _    | _     | -   |         | -   |       |        | _                | _      | _    | _     | _    | _     | _    | _     | _              | 1     | _   | _   | _   |            |            | _    | 3      | 1    | 3   | _   | 7     |                    |
|                        | All            | 25        | _     | -   | _     | _    | -    | _     | _    | _     | _   |         | -   |       |        | -                | _      | _    | _     | _    | _     | _    | _     | _              | (2)   | _   | _   | _   | . <u>1</u> | 1          | 1    | 4      | 10   | 6   | 1   | 23    | 11-21              |
| France                 | Women          | 70        | _     |     |       | _    | _    | _     | _    | _     | _   |         | -   | _     | 1 -    |                  | _      | _    | 2     | 1    | _     | _    | 3     | 1              | (2)   | _   | _   | 1   | - :        | 2 4        | 4 1  | 13     | 20   | 25  | 5   | 70    |                    |
|                        | Men            | 70        | _     | -   | _     | _    | -    | _     | _    | _     | _   |         | -   |       |        | -                | _      | _    | 1     | _    | _     | _    | 1     | _              | (1)   | _   | 1   | _   | . :        | 3 5        | 5 1  | 14     | 17   | 25  | 5   | 70    |                    |
|                        | All            | 140       | _     | -   | _     | _    | -    | _     | _    | _     | _   |         | -   | -     | 1 -    | -                | _      | _    | 3     | 1    | _     | _    | 4     | 1              | (3)   | _   | 1   | 1   | 4          | 5 9        | 9 2  | 27     | 37   | 50  | 10  | 140   | 82-111             |
| Gabon                  | Women          | _         | _     | -   |       | _    | _    | _     | _    | _     | _   |         | -   |       |        | _                | _      | _    | _     | _    | -     | _    | _     | _              | _     | _   | _   | _   |            |            |      | _      | _    | _   | _   | _     |                    |
|                        | Men            | 1         | _     | -   | _     | _    | _    | _     | _    | _     | -   |         | -   |       |        | _                | _      | -    | _     | _    | -     | _    | _     | _              | _     | _   | _   | _   |            |            | _    | _      | _    | -   | 1   | 1     |                    |
|                        | All            | 1         | _     | -   | _     | _    | _    | _     | _    | _     | -   |         | -   |       |        | _                | _      | -    | _     | _    | -     | _    | _     | _              | _     | _   | _   | _   |            |            | _    | _      | _    | -   | 1   | 1     | 3-14               |
| Gambia                 | Women          | 3         | _     |     |       | _    | _    | _     | _    | 1     | _   |         | -   |       |        |                  | _      | _    | _     | _    | _     | _    | 1     | _              | _     | _   | _   | _   | . j        | 1 -        | _    | 1      | _    | 2   | _   | 4     |                    |
|                        | Men            | 1         | _     | -   | _     | _    | -    | _     | _    | _     | _   |         | -   |       |        | -                | _      | _    | _     | _    | _     | _    | _     | _              | _     | _   | _   | _   |            |            | _    | _      | _    | 1   | _   | 1     |                    |
|                        | All            | 4         | _     | -   | _     | _    | _    | _     | _    | 1     | -   |         | -   |       |        | -                | _      | _    | _     | _    | _     | _    | 1     | _              | _     | _   | _   | _   | · [        | 1 -        | _    | 1      | _    | 3   | _   | 5     | 3-14               |
| Georgia                | Women          | 1         | _     | -   | _     | _    | _    | _     | _    | _     | _   |         | _   |       |        | -                | _      | _    | _     | _    | _     | _    | _     | _              | _     | _   | _   | _   | -          |            | _    | _      | _    | 1   | _   | 1     |                    |
|                        | Men            | 3         | -     | -   | _     | _    | _    | -     | _    | -     | -   |         | -   |       |        | -                | _      | _    | -     | _    | -     | _    | -     | -              | _     | _   | -   | _   | -          | - '        | 1    | 2      | _    | -   | -   | 3     |                    |
|                        | All            | 4         | -     | -   | _     | _    | _    | -     | _    | -     | -   |         | -   |       |        | -                | _      | _    | -     | _    | -     | _    | -     | -              | _     | _   | -   | _   | -          | - '        | 1    | 2      | _    | 1   | -   | 4     | 3-14               |
| Germany                | Women          | 84        | -     | -   | _     | _    | _    | -     | _    | -     | _   | -       | -   |       |        | -                | _      | _    | -     | _    | -     | _    | _     | -              | (7)   | _   | _   | _   | . 2        | 2 5        | 5 1  | 19     | 20   | 22  | 9   | 77    |                    |
|                        | Men            | 67        | _     | -   | _     | _    | _    | _     | _    | 1     | 1   | l –     | -   | _     | 1 -    | -                | _      | _    | _     | _    | _     | _    | 2     | 1              | (4)   | _   | _   | _   | . 4        | 4 8        | 8 1  | 18     | 13   | 18  | 3   | 64    | 110-               |
|                        | All            | 151       | -     | -   | _     | _    | _    | -     | _    | 1     | 1   | l –     | -   | -     | 1 -    | -                | _      | _    | -     | _    | -     | _    | 2     | 1              | (11)  | -   | -   | _   | . (        | 6 13       | 3 3  | 37     | 33   | 40  | 12  | 141   |                    |
| Ghana                  | Women          | 4         | _     | -   | _     | _    | _    | 1     | _    | _     | _   |         | _   |       |        | -                | _      | _    | _     | _    | _     | _    | 1     | _              | (1)   | _   | 1   | 1   | -          |            | _    | _      | _    | 1   | 1   | 4     |                    |
|                        | Men            | 10        | _     | -   | _     | _    | _    | _     | _    | -     | -   |         | -   |       |        | -                | _      | _    | _     | _    | _     | _    | _     | _              | _     | _   | _   | _   | . :        | 3          | 1    | 4      | _    | 2   | _   | 10    |                    |
|                        | All            | 14        | _     | -   | _     | _    | _    | 1     | _    | -     | -   |         | -   |       |        | -                | _      | _    | _     | _    | _     | _    | 1     | _              | (1)   | _   | 1   | 1   | 3          | 3          | 1    | 4      | _    | 3   | 1   | 14    | 4-14               |
| Greece                 | Women          | 7         | -     | -   | _     | _    | _    | -     | _    | -     | _   | -       | -   |       |        | -                | _      | _    | -     | _    | -     | _    | _     | -              | (1)   | _   | _   | _   | -          |            | 1    | _      | 2    | 1   | 2   | 6     |                    |
|                        | Men            | 10        | _     | -   | _     | _    | _    | _     | _    | _     | _   |         | -   |       |        | _                | _      | _    | -     | _    | -     | -    | _     | -              | (1)   | _   | _   | -   | -          |            | _    | 2      | 5    | 1   | 1   | 9     |                    |
|                        | All            | 17        | -     | -   | -     | -    | -    | _     | _    | _     | -   |         | -   |       |        | -                | -      | -    | -     | -    | -     | -    | -     | _              | (2)   | -   | _   | -   |            | - '        | 1    | 2      | 7    | 2   | 3   | 15    | 10-20              |
| Grenada                | Women          | _         | -     | -   | _     | -    | -    | _     | _    | _     | -   | _       | -   |       |        | _                | _      | _    | _     | -    | _     | _    | _     | _              | _     | _   | _   | _   | -          |            | _    | _      | _    | _   | _   |       |                    |
|                        | Men            | 1         | _     | -   | _     | _    | _    | _     | -    | _     | -   |         | -   |       |        | _                | _      | -    | _     | _    | _     | _    | _     | _              | _     | _   | _   | _   |            |            | _    | _      | _    | _   | 1   | 1     |                    |
|                        | All            | 1         | _     | -   | _     | _    | _    | _     | _    | _     | _   |         | _   |       |        | _                | _      | _    | _     | _    | _     | _    | _     | _              | _     | _   | _   | _   |            |            | _    | _      | _    | _   | 1   | 1     | 3-14               |

|                        | As at 31 Decemb | er 2020 |     | DSG  |       | U     | SG   |                  | ASC  | ;    | L     | <b>D</b> -2 |        | D-1  |       | P-5    |     | F     | P-4  |     | P-3   |       | P-   | 2      |       | Movemo<br>summa |       |     |     |     | As  | at 31 L | Decemb | er 202 | I   |     |       | D : 11               |
|------------------------|-----------------|---------|-----|------|-------|-------|------|------------------|------|------|-------|-------------|--------|------|-------|--------|-----|-------|------|-----|-------|-------|------|--------|-------|-----------------|-------|-----|-----|-----|-----|---------|--------|--------|-----|-----|-------|----------------------|
| Country of nationality | Gender          | Total   | App | t. S | ep. A | Appt. | Sep. | . A <sub>I</sub> | ppt. | Sep. | Appt. | Sep         | . Аррі | . Se | p. Ap | opt. S | ер. | Appt. | Sep. | Арј | pt. S | ep. A | ppt. | Sep. 1 | Appt. | Sep.            | Other | DSG | USG | ASG | D-2 | D-1     | P-5    | P-4    | P-3 | P-2 | Total | Desirable<br>I range |
| Guatemala              | Women           | 3       | -   | _    | _     | _     | _    | _                | _    | _    | _     | -           |        | -    | _     | -      | _   | _     | -    |     | _     | _     | _    | _      | _     | _               | -     | _   | -   | -   | -   | -       | 1      | 1      | 1   | -   | 3     |                      |
|                        | Men             | 3       | -   | _    | _     | _     | -    | -                | _    | _    | -     | -           |        | -    | _     | -      | _   | -     | -    |     | _     | _     | -    | _      | _     | _               | -     | -   | -   | -   | -   | 1       | -      | 2      | -   | -   | 3     |                      |
|                        | All             | 6       | -   | -    | _     | -     | _    | -                | _    | _    | _     | -           |        | -    | _     | _      | _   | _     | _    |     | _     | _     | _    | _      | _     | _               | _     | _   | _   | _   | _   | 1       | 1      | 3      | 1   | _   | 6     | 4-14                 |
| Guinea                 | Women           | 2       | _   | _    | _     | _     | _    | -                | _    | _    | -     | -           |        | -    |       |        | _   | -     | _    |     | _     | _     | _    | _      | _     | _               | (1)   | _   | _   | _   | _   | 1       | _      | _      | _   | -   | 1     |                      |
|                        | Men             | 4       | -   | -    | -     | -     | _    | -                | _    | -    | _     | -           |        | -    | _     | _      | _   | _     | _    |     | _     | _     | _    | _      | -     | _               | (1)   | _   | _   | _   | _   | _       | 1      | 2      | _   | _   | 3     |                      |
|                        | All             | 6       | -   | -    | _     | -     | _    | -                | _    | _    | _     | -           |        | -    | _     | _      | _   | _     | _    |     | _     | _     | _    | _      | _     | _               | (2)   | _   | _   | _   | _   | 1       | 1      | 2      | _   | _   | 4     | 3-14                 |
| Guinea-                | Women           | _       | _   |      | _     | _     | _    |                  | _    | _    | _     | _           |        |      | _,    | _      | _   | _     | _    |     | _     | _     | _    | _      | _     | _               | _     | _   | _   | _   | _   | _       | _      | _      | _   | _   |       | -                    |
| Bissau                 | Men             | 2       | -   | _    | _     | _     | -    | -                | _    | _    | _     | -           |        | -    | _     | _      | _   | _     | _    |     | _     | _     | _    | _      | _     | _               | _     | _   | _   | _   | _   | 2       | _      | _      | _   | _   | 2     |                      |
|                        | All             | 2       | -   | _    | _     | _     | _    | -                | _    | _    | _     | -           |        | -    | _     | _      | _   | _     | _    |     | _     | _     | _    | _      | _     | _               | _     | _   | _   | _   | _   | 2       | _      | _      | _   | _   | 2     | 3-14                 |
| Guyana                 | Women           | 6       | _   |      | _     | _     | _    | -                | _    | _    | _     | _           |        | -    | _     | _      | _   | _     | _    |     | _     | _     | _    | _      | _     | _               | (2)   | _   | 1   | _   | _   | 1       | 1      | _      | _   | 1   | 4     |                      |
|                        | Men             | 2       | -   | _    | _     | _     | _    | -                | _    | _    | _     | -           |        | -    | _     | _      | _   | _     | _    |     | _     | _     | _    | _      | _     | _               | _     | _   | _   | _   | _   | _       | 1      | _      | 1   | _   | 2     |                      |
|                        | All             | 8       | -   | _    | _     | _     | _    | _                | _    | _    | _     | -           |        | -    | _     | _      | _   | _     | _    |     | _     | _     | _    | _      | _     | _               | (2)   | _   | 1   | _   | _   | 1       | 2      | _      | 1   | 1   | 6     | 3–14                 |
| Haiti                  | Women           | _       | -   | _    | _     | _     | _    | _                | _    | _    | _     | _           |        | -    | _     | _      | _   | _     | _    |     | _     | _     | _    | _      | _     | _               | _     | _   | _   | _   | _   | _       | _      | _      | _   | _   | _     |                      |
|                        | Men             | 3       | -   | _    | _     | _     | _    | _                | _    | _    | _     | -           |        | -    | _     | _      | _   | _     | _    |     | _     | _     | _    | _      | _     | _               | (2)   | _   | _   | _   | _   | _       | _      | _      | 1   | _   | 1     |                      |
|                        | All             | 3       | -   | _    | _     | _     | _    | -                | _    | _    | _     | -           |        | -    | _     | _      | _   | _     | _    |     | _     | _     | _    | _      | _     | _               | (2)   | _   | _   | _   | _   | _       | _      | _      | 1   | _   | 1     | 3-14                 |
| Honduras               | Women           | 3       | -   | _    | _     | _     | _    | _                | _    | _    | _     | _           |        | -    | _     | _      | _   | _     | _    |     | _     | _     | _    | _      | _     | _               | (1)   | _   | _   | _   | _   | _       | 1      | _      | 1   | _   | 2     |                      |
|                        | Men             | 1       | -   | _    | _     | _     | _    | -                | _    | _    | _     | -           |        | -    | _     | _      | _   | _     | _    |     | _     | _     | _    | _      | _     | _               | _     | _   | _   | _   | _   | _       | 1      | _      | _   | _   | 1     |                      |
|                        | All             | 4       | -   | _    | _     | _     | _    | _                | _    | _    | _     | -           |        | -    | _     | _      | _   | _     | _    |     | _     | _     | _    | _      | _     | _               | (1)   | _   | _   | _   | _   | _       | 2      | _      | 1   | _   | 3     | 3-14                 |
| Hungary                | Women           | 4       | _   |      | _     | _     | _    | _                | _    | _    | _     | _           |        |      | _     | _      | _   | _     | _    |     | _     | _     | _    | _      | _     | _               | _     | _   | _   | _   | _   | _       | 1      | _      | 2   | 1   | 4     |                      |
|                        | Men             | 5       | _   | _    | _     | _     | _    | _                | _    | _    | _     | -           |        | -    | _     | _      | _   | _     | _    |     | _     | _     | _    | _      | _     | _               | (1)   | _   | _   | _   | 1   | 1       | 1      | 1      | _   | _   | 4     |                      |
|                        | All             | 9       | -   | _    | _     | _     | _    | _                | _    | _    | _     | -           |        | -    | _     | _      | _   | _     | _    |     | _     | _     | _    | _      | _     | _               | (1)   | _   | _   | _   | 1   | 1       | 2      | 1      | 2   | 1   | 8     | 7–17                 |
| Iceland                | Women           | 1       | _   |      | _     | _     | _    |                  | _    | _    | _     | _           |        |      | _     | _      | _   | _     | _    |     | _     | _     | _    | _      | _     | _               | 1     | _   | _   | _   | _   | _       | 2      | _      | _   | _   | 2     |                      |
|                        | Men             | 4       | -   | _    | _     | _     | _    | _                | _    | _    | _     | -           |        | -    | _     | _      | _   | _     | _    |     | _     | _     | _    | _      | _     | _               | _     | _   | _   | _   | _   | _       | 1      | 3      | _   | _   | 4     |                      |
|                        | All             | 5       | -   | _    | _     | _     | _    | _                | _    | _    | _     | -           |        | -    | _     | _      | _   | _     | _    |     | _     | _     | _    | _      | _     | _               | 1     | _   | _   | _   | _   | _       | 3      | 3      | _   | _   | 6     | 3–14                 |
| India                  | Women           | 19      | _   |      | _     | _     | _    |                  | _    | _    | _     | _           | - 1    |      | _     | _      | _   | _     | _    |     | 3     | 2     | _    | _      | 4     | 2               | 4     | _   | _   | 1   | _   | 7       | 5      | 5      | 7   | _   | 25    |                      |
|                        | Men             | 41      | _   | _    | _     | _     | _    | _                | _    | _    | _     | _           |        | _    | _     | _      | _   | _     | _    |     | 1     | _     | _    | _      | 1     | _               | (4)   | _   | 1   | 1   | 1   | 2       |        |        |     | 1   | 38    |                      |
|                        | All             | 60      | -   | _    | _     | _     | _    | _                | _    | _    | _     | -           | - 1    |      | _     | _      | _   | _     | _    |     | 4     | 2     | _    | _      | 5     | 2               | _     | _   | 1   | 2   | 1   | 9       |        |        |     |     |       | 48–64                |
| Indonesia              | Women           | 10      |     | _    | _     | _     | _    |                  | _    | _    | _     | _           |        | -    | _     | _      | _   | _     | _    |     | _     | _     | _    | _      | _     | _               | _     | _   | 1   | _   | _   | _       | 3      |        | 1   | 4   | 10    |                      |
|                        | Men             | 11      | _   | _    | _     | _     | _    | _                | _    | _    | _     | _           |        | _    | _     | _      | _   | _     | _    |     | _     | _     | 1    | _      | 1     | _               | _     | _   | _   | _   | _   | _       | 3      |        | 1   | 6   | 12    |                      |
|                        | All             | 21      | _   | _    |       | _     |      | _                | _    | _    | _     | _           |        | _    | _     | _      |     |       |      |     |       |       | 1    |        | 1     |                 |       |     | 1   |     |     |         | 6      |        |     |     |       | 20–29                |

|                        | As at 31 December | er 2020 | D.    | SG   | ι     | /SG  |     | ASG     |       | D-2   |         | D-1   |        | P-    | 5    | i     | P-4 |             | P-3   |       | P-2  | ?      |       | loveme<br>umma |       |     |     |     | As  | at 31 D | ecembe | er 2021 |     |     |    |                    |
|------------------------|-------------------|---------|-------|------|-------|------|-----|---------|-------|-------|---------|-------|--------|-------|------|-------|-----|-------------|-------|-------|------|--------|-------|----------------|-------|-----|-----|-----|-----|---------|--------|---------|-----|-----|----|--------------------|
| Country of nationality | Gender            | Total   | Appt. | Sep. | Appt. | Sep. | Apj | pt. Sep | . App | t. Se | ер. Арј | ot. S | Sep. 1 | Appt. | Sep. | Appt. | Sep | . <i>Ap</i> | pt. S | ep. A | ppt. | Sep. A | Appt. | Sep.           | Other | DSG | USG | ASG | D-2 | D-1     | P-5    | P-4     | P-3 | P-2 |    | Desirable<br>range |
| Iran (Islamic          | Women             | 4       | _     | _    | _     | _    |     |         |       | _     | _       | _     | _      | _     | _    | _     | _   | -           | _     | _     | _    | _      | _     | _              | 1     | _   | _   | _   | _   | _       | _      | 4       | _   | 1   | 5  |                    |
| Republic of)           | Men               | 8       | _     | _    | _     | _    |     |         |       | _     | _       | _     | _      | _     | _    | _     | _   |             | _     | _     | _    | _      | _     | _              | _     | _   | _   | _   | 1   | _       | 4      | 2       | 1   | _   | 8  |                    |
|                        | All               | 12      | -     | _    | _     | _    |     |         |       | _     | _       | _     | _      | _     | _    | _     | -   | -           | _     | _     | _    | _      | _     | _              | 1     | _   | _   | _   | 1   | _       | 4      | 6       | 1   | 1   | 13 | 12-22              |
| Iraq                   | Women             | 3       | _     | _    | _     | _    |     |         | -     | _     | _       | _     | _      | -     | _    | _     | _   |             | _     | _     | _    | _      | _     | _              | _     | _   | _   | _   | _   | _       | _      | 1       | 2   | -   | 3  |                    |
|                        | Men               | 4       | _     | _    | _     | _    |     |         |       | _     | _       | _     | _      | _     | _    | _     | _   | -           | _     | _     | _    | -      | _     | _              | -     | _   | _   | _   | _   | _       | 1      | 1       | 1   | 1   | 4  |                    |
|                        | All               | 7       | _     | _    | _     | _    |     |         |       | _     | _       | _     | _      | _     | _    | _     | _   | -           | _     | _     | _    | -      | _     | _              | -     | _   | _   | _   | _   | _       | 1      | 2       | 3   | 1   | 7  | 6-16               |
| Ireland                | Women             | 8       | _     | _    | _     | _    |     |         | -     |       | _       | _     | _      | _     | _    |       | _   | -           | _     | _     | _    | _      | _     | _              | (1)   | _   | _   | _   | _   | 2       | 1      | 4       | _   | _   | 7  |                    |
|                        | Men               | 18      | _     | _    | _     | _    |     |         |       | _     | _       | _     | _      | _     | _    | _     | _   |             | _     | _     | _    | _      | _     | _              | (4)   | _   | _   | _   | 2   | 1       | 4      | 4       | 3   | _   | 14 |                    |
|                        | All               | 26      | _     | _    | _     | _    |     |         |       | _     | _       | _     | _      | _     | _    | _     | _   | -           | _     | _     | _    | _      | _     | _              | (5)   | _   | _   | _   | 2   | 3       | 5      | 8       | 3   | _   | 21 | 10-20              |
| Israel                 | Women             | 6       | _     | _    | _     | _    |     |         |       | _     | _       | _     | _      | _     | _    | _     | _   |             | _     | _     | _    | _      | _     | _              | _     | _   | _   | _   | _   | 1       | 2      | 3       | _   | _   | 6  |                    |
|                        | Men               | 7       | _     | _    | _     | _    |     |         |       | _     | _       | _     | _      | _     | _    | _     | _   | -           | _     | _     | _    | _      | _     | _              | (1)   | _   | _   | _   | _   | _       | _      | 3       | 2   | 1   | 6  |                    |
|                        | All               | 13      | _     | _    | _     | _    |     |         |       | _     | _       | _     | _      | _     | _    | _     | _   | -           | _     | _     | _    | _      | _     | _              | (1)   | _   | _   | _   | _   | 1       | 2      | 6       | 2   | 1   | 12 | 13-22              |
| Italy                  | Women             | 60      | _     | _    |       | _    |     |         |       | _     | _       | _     | _      | _     | _    | _     | _   |             | 1     | 1     | _    | _      | 1     | 1              | 3     | _   | _   | 1   | 2   | 6       | 17     | 20      | 16  | 1   | 63 |                    |
| •                      | Men               | 70      | _     | _    | _     | _    |     |         |       | _     | _       | _     | _      | _     | _    | _     | _   |             | 1     | 1     | _    | _      | 1     | 1              | (5)   | _   | _   | _   | 1   | 7       | 18     | 30      | 9   | _   | 65 |                    |
|                        | All               | 130     | _     | _    | _     | _    |     |         |       | _     | _       | _     | _      | _     | _    | _     | _   | -           | 2     | 2     | _    | _      | 2     | 2              | (2)   | _   | _   | 1   | 3   | 13      | 35     | 50      | 25  | 1   |    | 63-85              |
| Jamaica                | Women             | 5       | _     | _    |       | _    |     |         |       | _     | _       | _     | _      | _     | _    | _     | _   |             | 1     | _     | _    | _      | 1     | _              | (1)   | _   | _   | _   | 2   | 1       | _      | 1       | 1   | _   | 5  |                    |
|                        | Men               | 1       | _     | _    | 1     | _    |     |         |       | _     | _       | _     | _      | _     | _    | _     | _   | -           | _     | _     | _    | _      | 1     | _              | _     | _   | 1   | _   | _   | 1       | _      | _       | _   | _   | 2  |                    |
|                        | All               | 6       | _     | _    | 1     | _    |     |         |       | _     | _       | _     | _      | _     | _    | _     | _   | -           | 1     | _     | _    | _      | 2     | _              | (1)   | _   | 1   | _   | 2   | 2       | _      | 1       | 1   | _   | 7  | 3-14               |
| Japan                  | Women             | 46      | _     | _    | _     | _    |     |         |       | _     | _       | _     | _      | _     | _    | _     | _   |             | 1     | 1     | _    | _      | 1     | 1              | (2)   | _   | 1   | _   | 3   | 4       | 7      | 11      | 12  | 6   | 44 |                    |
| •                      | Men               | 27      | _     | _    | _     | _    |     |         |       | _     | _       | _     | _      | _     | _    | _     | _   |             | _     | _     | _    | _      | _     | _              | (3)   | _   | _   | _   | _   | 3       | 4      | 10      | 4   | 3   | 24 | 153-               |
|                        | All               | 73      | _     | _    | _     | _    |     |         |       | _     | _       | _     | _      | _     | _    | _     | _   | -           | 1     | 1     | _    | _      | 1     | 1              | (5)   | _   | 1   | _   | 3   | 7       | 11     | 21      | 16  | 9   | 68 | 207                |
| Jordan                 | Women             | 7       | _     | _    |       | _    |     |         |       | _     | _       | _     | _      | _     | _    |       |     |             | _     | _     | _    | _      | _     | _              | 1     | _   | _   | 1   | _   | 1       | 4      | 1       | 1   | _   | 8  |                    |
|                        | Men               | 7       | _     | _    | _     | _    |     |         |       | _     | _       | _     | _      | _     | _    | _     | _   |             | _     | _     | _    | _      | _     | _              | _     | _   | _   | _   | _   | 2       | 1      | 3       | 1   | _   | 7  |                    |
|                        | All               | 14      | _     | _    | _     | _    |     |         |       | _     | _       | _     | _      | _     | _    | _     | _   |             | _     | _     | _    | _      | _     | _              | 1     | _   | _   | 1   | _   | 3       | 5      | 4       | 2   | _   | 15 | 3-14               |
| Kazakhstan             | Women             | 6       | _     | _    |       | _    |     |         |       |       | _       | _     | _      | _     | _    |       |     |             | _     | _     | _    | _      | _     | _              | 1     | _   | _   | _   | _   | _       | 3      |         | 4   | _   | 7  |                    |
|                        | Men               | 2       | _     | _    | _     | _    |     |         |       | _     | _       | _     | _      | _     | _    | _     | _   |             | _     | _     | _    | _      | _     | _              | (1)   | _   | _   | _   | _   | _       | _      | 1       | _   | _   | 1  |                    |
|                        | All               | 8       | _     | _    | _     | _    |     |         |       | _     | _       | _     | _      | _     | _    | _     | _   | -           | _     | _     | _    | _      | _     | _              | _     | _   | _   | _   | _   | _       | 3      | 1       | 4   | _   | 8  | 7–16               |
| Kenya                  | Women             | 30      | _     | _    | _     | _    |     |         | _     | 1     | _       | _     | _      | _     | _    | 1     | _   |             | 2     | 1     | _    | _      | 4     | 1              | 5     | _   | _   | _   | 2   | 1       | 10     | 11      | 10  | 4   | 38 |                    |
| ,                      | Men               | 26      | _     | _    | _     | _    |     |         |       | _     | _       | _     | _      | _     | _    | _     | _   | _           | _     | _     | _    | _      | _     | _              | (1)   | _   | _   | _   | _   | 1       | 3      | 8       | 10  | 3   | 25 |                    |
|                        | All               | 56      | _     | _    | _     | _    |     |         | _     | 1     | _       | _     | _      | _     | _    | 1     | _   | _           | 2     | 1     | _    | _      | 4     | 1              | 4     | _   | _   | _   | 2   | 2       | 13     | 19      | 20  | 7   | 63 | 4–14               |

|                        | As at 31 December | er 2020 | $D_i$ | SG   | ι     | JSG  |     | ASG     | I     | D-2  | L       | D-]  | P     | -5   | i     | P-4  | 1     | P-3  | i     | P-2  |       | Movem<br>summa |       |     |     |     | As  | at 31 D | ecembe | er 2021 | !   |     |       |                    |
|------------------------|-------------------|---------|-------|------|-------|------|-----|---------|-------|------|---------|------|-------|------|-------|------|-------|------|-------|------|-------|----------------|-------|-----|-----|-----|-----|---------|--------|---------|-----|-----|-------|--------------------|
| Country of nationality | Gender            | Total   | Appt. | Sep. | Appt. | Sep. | App | t. Sep. | Appt. | Sep. | . Appt. | Sep. | Appt. | Sep.           | Other | DSG | USG | ASG | D-2 | D-1     | P-5    | P-4     | P-3 | P-2 | Total | Desirable<br>range |
| Kiribati               | Women             | _       | -     | -    | _     | -    | -   |         | _     | _    |         | -    | _     | _    | _     | -    | _     | -    |       | _    | _     | _              | _     | -   | _   | _   | -   | _       | -      | -       | -   | _   | _     |                    |
|                        | Men               | _       | _     | _    | _     | _    | -   |         | _     | _    |         | _    | _     | _    | _     | _    | _     | _    | -     | _    | _     | _              | -     | _   | -   | _   | _   | -       | _      | _       | _   | _   | _     |                    |
|                        | All               | _       | _     | _    | _     | _    | -   |         | _     | _    |         | _    | _     | _    | _     | _    | _     | _    | _     | _    | _     | _              | _     | _   | _   | _   | _   | _       | _      | _       | _   | _   | _     | 3-14               |
| Kuwait                 | Women             | 1       | _     | _    | _     | _    | _   |         | _     | _    |         | _    | _     | _    | _     | _    | _     | _    | _     | _    | _     | _              | _     | _   | 1   | _   | _   | _       | _      | _       | _   | _   | 1     |                    |
|                        | Men               | _       | _     | _    | _     | _    | -   |         | _     | _    |         | _    | _     | _    | _     | _    | _     | _    |       | _    | _     | _              | _     | _   | _   | _   | _   | _       | _      | _       | _   | _   | _     |                    |
|                        | All               | 1       | _     | _    | _     | _    | -   |         | _     | _    |         | _    | _     | _    | _     | _    | _     | _    |       | _    | _     | _              | _     | _   | 1   | _   | _   | _       | _      | _       | _   | _   | 1     | 8-17               |
| Kyrgyzstan             | Women             | 3       | _     | _    | _     | _    | _   |         | _     | _    | _       | _    | _     | _    | _     | _    | _     | _    | _     | _    | _     | _              | (2)   | _   | _   | _   | _   | _       | 1      | _       | _   | _   | 1     |                    |
|                        | Men               | 3       | _     | _    | _     | _    | -   |         | _     | _    |         | _    | _     | _    | _     | _    | _     | _    |       | _    | _     | _              | _     | _   | _   | _   | _   | _       | _      | _       | 1   | 2   | 3     |                    |
|                        | All               | 6       | _     | _    | _     | _    | _   |         | _     | _    |         | _    | _     | _    | _     | _    | _     | _    | _     | _    | _     | _              | (2)   | _   | _   | _   | _   | _       | 1      | _       | 1   | 2   | 4     | 3-14               |
| Lao People's           | Women             |         | _     | _    | _     | _    | _   |         | _     | _    |         | _    | _     | _    | _     | _    |       | _    |       | _    | _     | _              | _     | _   | _   | _   | _   |         | _      | _       | _   | _   |       |                    |
| Democratic             | Men               | _       | _     | _    | _     | _    | _   |         | _     | _    |         | _    | _     | _    | _     | _    | _     | _    | _     | _    | _     | _              | _     | _   | _   | _   | _   | _       | _      | _       | _   | _   | _     |                    |
| Republic               | All               | _       | _     | _    | _     | _    | _   |         | _     | _    |         | _    | _     | _    | _     | _    | _     | _    |       | _    | _     | _              | _     | _   | _   | _   | _   | _       | _      | _       | _   | _   | _     | 3–14               |
| Latvia                 | Women             | 4       | _     | _    |       | _    | _   |         | _     |      |         | _    | _     | _    |       | _    |       |      | _     | _    |       | _              | (1)   | _   | _   | 1   | _   | _       | _      | _       | _   | 2   | 3     |                    |
|                        | Men               | 1       | _     | _    | _     | _    | _   |         | _     | _    |         | _    | _     | _    | _     | _    | _     | _    | _     | _    | _     | _              | _     | _   | _   | _   | _   | _       | _      | _       | _   | 1   | 1     |                    |
|                        | All               | 5       | _     | _    | _     | _    | _   |         | _     | _    |         | _    | _     | _    | _     | _    | _     | _    |       | _    | _     | _              | (1)   | _   | _   | 1   | _   | _       | _      | _       | _   | 3   | 4     | 4–14               |
| Lebanon                | Women             | 15      | _     | _    |       |      |     |         |       |      |         | _    | _     | _    | 2     | 1    | 1     | 1    |       |      | 3     | 2              | 3     | _   | _   | _   | _   |         | 3      | 6       | 8   | 2   | 19    |                    |
|                        | Men               | 11      | _     | _    | _     | _    | _   |         | _     | _    |         | _    | _     | _    | _     | _    | _     |      | _     | _    | _     | _              | (1)   | _   | _   | _   | _   | _       | 2      | 3       | 4   | 1   | 10    |                    |
|                        | All               | 26      | _     | _    | _     | _    | _   |         | _     | _    |         | _    | _     | _    | 2     | 1    | 1     | 1    | _     | _    | 3     | 2              | 2     | _   | _   | _   | _   | _       | 5      | 9       | 12  |     | 29    | 4–14               |
| Lesotho                | Women             | 2       |       |      |       |      |     |         |       |      |         | _    | _     | _    |       |      |       |      |       |      |       |                |       | _   |     |     | _   |         | _      | 1       | 1   |     | 2     |                    |
|                        | Men               | _       | _     | _    | _     | _    | _   |         | _     | _    |         | _    | _     | _    | _     | _    | _     | _    |       | _    | _     | _              | _     | _   | _   | _   | _   | _       | _      | _       | _   | _   | _     |                    |
|                        | All               | 2       | _     | _    | _     | _    | _   |         | _     | _    |         | _    | _     | _    | _     | _    | _     | _    |       | _    | _     | _              | _     | _   | _   | _   | _   | _       | _      | 1       | 1   | _   | 2     | 3-14               |
| Liberia                | Women             | 1       |       |      |       |      |     |         |       |      |         |      |       | _    |       |      |       |      |       |      |       |                |       |     |     |     |     | 1       |        |         |     |     | 1     |                    |
| Lioena                 | Men               | _       | _     | _    | _     | _    | _   |         | _     | _    |         | _    | _     | _    | _     | _    | _     | _    |       | _    | _     | _              | _     | _   | _   | _   | _   | _       | _      | _       | _   | _   | _     |                    |
|                        | All               | 1       | _     | _    | _     | _    | _   |         | _     | _    | _       | _    | _     | _    | _     | _    | _     | _    | _     | _    | _     | _              | _     | _   | _   | _   | _   | 1       | _      | _       | _   | _   | 1     | 3–14               |
| Libya                  | Women             |         |       |      |       |      |     |         |       |      |         |      |       |      |       |      | 1     | 1    |       |      | 1     | 1              | 1     |     |     |     |     |         |        |         | 1   |     | 1     | J 14               |
| Lioya                  | Men               | _       |       | _    |       |      |     |         | _     |      | _       |      |       |      |       |      |       | 1    |       |      | 1     |                | _     | _   | _   | _   |     |         | _      | _       | -   |     | _     |                    |
|                        | All               | _       | _     | _    |       | _    |     |         | _     |      |         | _    | _     | _    |       | _    | 1     | 1    |       | _    | 1     | 1              | 1     | _   | _   | _   | _   | _       | _      | _       | 1   | _   | 1     | 3–14               |
| Liechtenstein          |                   | 1       |       |      |       |      |     |         |       |      |         |      |       |      |       |      |       | - 1  |       |      | 1     | 1              | (1)   |     |     |     |     |         |        |         | 1   |     |       | J=14               |
| Licentenstelli         | Men               | 1       | _     | _    | _     | _    | -   |         | _     |      | _       | _    | _     | _    | _     | _    | _     | _    | _     | _    |       | _              | (1)   | _   | _   | _   | _   | _       | _      | _       | _   | _   | _     |                    |
|                        | All               | 1       | _     | _    | _     | _    | -   |         | _     | _    | _       | _    | _     | _    | _     | _    | _     | _    | _     | _    | _     | _              | (1)   | _   | _   | _   | _   | _       | _      | _       | _   | _   | _     | 2 14               |
|                        | All               | 1       |       |      |       | _    |     |         | _     | _    | _       |      | _     |      |       |      |       | _    |       |      | _     |                | (1)   |     |     |     |     |         |        |         |     |     |       | 3–14               |

|                        | As at 31 Decemb | per 2020 | L     | SG  |       | USG   | :    | AS    | G    | D     | -2   | D     | )- <i>]</i> | F     | P-5  |      | P-4    |      | P-3   |        | P-2    |       | Movem<br>summa |       |     |     |     | As a | ıt 31 D | ecembe | r 2021 |     |     |       |                    |
|------------------------|-----------------|----------|-------|-----|-------|-------|------|-------|------|-------|------|-------|-------------|-------|------|------|--------|------|-------|--------|--------|-------|----------------|-------|-----|-----|-----|------|---------|--------|--------|-----|-----|-------|--------------------|
| Country of nationality | Gender          | Total    | Appt. | Sep | . Арр | ot. S | Sep. | Appt. | Sep. | Appt. | Sep. | Appt. | Sep.        | Appt. | Sep. | Appt | . Sep. | Appt | . Sep | . Appt | . Sep. | Appt. | . Sep.         | Other | DSG | USG | ASG | D-2  | D-1     | P-5    | P-4    | P-3 | P-2 | Total | Desirable<br>range |
| Lithuania              | Women           | 4        | _     | _   | _     | _     | _    | _     | _    | _     | _    | _     | _           | _     | _    | _    | _      |      |       |        | _      | _     |                | 1     | _   | -   | _   | -    | _       | 1      | 2      | 2   | _   | 5     |                    |
|                        | Men             | 2        | _     | -   | _     | _     | _    | _     | _    | _     | _    | _     | _           | _     | _    | _    |        |      |       |        |        | _     | _              | _     | _   | _   | _   | -    | _       | _      | 1      | 1   | _   | 2     |                    |
|                        | All             | 6        | _     | -   | _     | _     | _    | _     | _    | _     | _    | _     | _           | _     | _    | _    |        |      |       |        |        | _     |                | 1     | _   | _   | _   | _    | _       | 1      | 3      | 3   | _   | 7     | 4–14               |
| Luxembourg             | Women           | _        | _     | _   | _     | _     | _    | _     | _    | _     | _    | _     | _           | _     | _    | _    | _      |      |       |        | _      | _     | _              | _     | _   | _   | _   | _    | _       | _      | _      | _   | _   |       |                    |
|                        | Men             | 2        | _     | -   | -     | _     | _    | _     | _    | _     | _    | _     | _           | _     | _    | -    |        |      |       | - 1    | _      | 1     | _              | _     | _   | _   | _   | _    | _       | 2      | _      | _   | 1   | 3     |                    |
|                        | All             | 2        | -     | -   | -     | _     | _    | _     | _    | _     | _    | _     | _           | _     | _    | -    |        |      |       | - 1    | _      | 1     | _              | -     | _   | _   | _   | -    | _       | 2      | _      | _   | 1   | 3     | 4-14               |
| Madagascar             | Women           | 3        | _     | -   |       | _     | _    | _     | -    | _     | _    | _     | _           | _     | _    | _    | _      | -    | -     | -      |        | _     | -              | -     | _   | _   | _   | -    | _       | _      | 2      | 1   | -   | 3     |                    |
|                        | Men             | 2        | _     | -   | _     | _     | _    | _     | _    | _     | _    | _     | _           | _     | _    | _    |        |      |       |        |        | _     |                | -     | _   | _   | _   | _    | _       | _      | 1      | 1   | _   | 2     |                    |
|                        | All             | 5        | _     | -   | -     | _     | _    | _     | _    | _     | _    | _     | _           | _     | _    | -    |        |      |       |        |        | _     |                | _     | _   | _   | _   | _    | _       | _      | 3      | 2   | -   | 5     | 3-14               |
| Malawi                 | Women           | 2        | _     | _   | _     | _     | _    | _     | _    | _     | _    | _     | _           | _     | _    | _    | _      |      |       |        | _      | _     | _              | (1)   | _   | _   | _   | _    | _       | _      | 1      | _   | _   | 1     |                    |
|                        | Men             | 13       | _     | -   | -     | _     | _    | _     | _    | _     | _    | _     | _           | _     | _    | -    |        |      |       |        |        | _     |                | _     | _   | _   | _   | _    | _       | 1      | 6      | 4   | 2   | 13    |                    |
|                        | All             | 15       | _     | _   | _     | _     | _    | _     | _    | _     | _    | _     | _           | _     | _    | _    | _      |      |       |        | _      | _     | -              | (1)   | _   | _   | _   | _    | _       | 1      | 7      | 4   | 2   | 14    | 3-14               |
| Malaysia               | Women           | 10       | _     | _   | _     | _     | _    | _     | _    | _     | _    | _     | _           | _     | _    | _    |        | -    |       |        | _      | _     | _              | 1     | _   | 1   | _   | _    |         | _      | 1      | 6   | 3   | 11    |                    |
|                        | Men             | 3        | _     | -   | -     | _     | _    | _     | _    | _     | _    | _     | _           | _     | _    | -    |        |      |       |        |        | _     |                | _     | _   | _   | _   | _    | _       | 1      | 1      | 1   | -   | 3     |                    |
|                        | All             | 13       | -     | -   | -     | _     | _    | _     | _    | _     | _    | _     | _           | _     | _    | -    |        |      |       |        |        | _     | _              | 1     | _   | 1   | _   | -    | _       | 1      | 2      | 7   | 3   | 14    | 10-20              |
| Maldives               | Women           | 2        | _     | -   |       | _     | _    | _     | -    | _     | _    | _     | _           | _     | _    | _    | _      | -    | -     | -      |        | _     | -              | -     | _   | _   | _   | -    | _       | _      | 2      | -   | -   | 2     |                    |
|                        | Men             | 2        | -     | -   | -     | _     | _    | _     | _    | _     | _    | _     | _           | _     | _    | -    |        |      |       |        |        | _     | _              | -     | _   | _   | _   | -    | _       | _      | 2      | _   | _   | 2     |                    |
|                        | All             | 4        | _     | -   | -     | _     | -    | _     | _    | _     | _    | _     | _           | _     | _    | _    |        |      |       |        |        | _     |                | _     | _   | _   | _   | _    | _       | _      | 4      | _   | _   | 4     | 3-14               |
| Mali                   | Women           | 3        | -     | -   | -     | _     | _    | _     | _    | _     | _    | _     | _           | _     | _    | _    |        |      |       |        |        | _     | _              | _     | _   | _   | _   | _    | _       | 1      | 2      | _   | -   | 3     |                    |
|                        | Men             | 2        | -     | -   | -     | _     | _    | _     | _    | _     | _    | _     | _           | _     | _    | -    |        |      |       |        |        | _     | _              | -     | _   | _   | _   | -    | _       | 1      | 1      | _   | _   | 2     |                    |
|                        | All             | 5        | _     | -   | -     | _     | -    | _     | _    | _     | _    | _     | _           | _     | _    | _    |        |      |       |        |        | _     |                | _     | _   | _   | _   | _    | _       | 2      | 3      | _   | _   | 5     | 3-14               |
| Malta                  | Women           | _        | -     | -   | -     | _     | _    | _     | _    | _     | _    | _     | _           | _     | _    | _    |        |      |       |        |        | _     | _              | 1     | _   | _   | _   | _    | _       | _      | 1      | _   | _   | 1     |                    |
|                        | Men             | 3        | -     | -   | -     | _     | _    | _     | _    | _     | _    | _     | _           | _     | _    | -    |        |      |       |        |        | _     | _              | (1)   | _   | _   | _   | -    | _       | _      | 1      | 1   | _   | 2     |                    |
|                        | All             | 3        | -     | -   | -     | _     | _    | _     | _    | _     | _    | _     | _           | _     | _    | -    |        |      |       |        |        | _     | _              | -     | _   | _   | _   | -    | _       | _      | 2      | 1   | _   | 3     | 3-14               |
| Marshall               | Women           | _        | _     | -   |       | _     | _    | _     | -    | _     | _    | _     | _           | _     | _    | _    | _      | -    | -     | -      |        | _     | -              | -     | _   | _   | _   | -    | _       | _      | _      | -   | -   |       |                    |
| Islands                | Men             | _        | _     | _   | -     | _     | _    | _     | _    | _     | _    | _     | _           | _     | _    | _    |        |      |       |        |        | _     |                | _     | _   | _   | _   | _    | _       | _      | _      | _   | _   | _     |                    |
|                        | All             | _        | _     | -   | -     | _     | _    | _     | -    | _     | -    | _     | _           | _     | _    | -    |        |      |       |        |        | _     | _              | _     | _   | _   | _   | _    | _       | _      | _      | _   | _   | _     | 3–14               |
| Mauritania             | Women           | _        | _     | -   | -     | _     | _    | _     | _    | _     | _    | _     | _           | _     | _    | _    |        | -    |       |        |        | _     | _              | _     | _   | _   | _   | _    | _       | _      | _      | _   | _   |       |                    |
|                        | Men             | 6        | _     | -   | -     | _     | _    | _     | _    | _     | _    | _     | _           | _     | _    | -    |        |      |       |        | _      | _     | -              | _     | _   | _   | _   | _    | 1       | 1      | 1      | 3   | _   | 6     |                    |
|                        | All             | 6        | _     | _   | _     | _     | _    | _     | _    | _     | _    | _     | _           | _     | _    | _    | _      |      |       |        |        | _     | _              | _     | _   | _   | _   | _    | 1       | 1      | 1      | 3   | _   | 6     | 3–14               |

|                        | As at 31 Decemb | er 2020 | D     | SG   |     | USG   | ;      | AS    | G    | D     | -2   | I     | D-1  | F     | P-5  |     | P-4   |      | P-3   | 3    | P-    | 2      |       | 1ovem<br>summa |       |     |     |     | As a | ıt 31 D | ecemb | er 2021 |     |     |       |                    |
|------------------------|-----------------|---------|-------|------|-----|-------|--------|-------|------|-------|------|-------|------|-------|------|-----|-------|------|-------|------|-------|--------|-------|----------------|-------|-----|-----|-----|------|---------|-------|---------|-----|-----|-------|--------------------|
| Country of nationality | Gender          | Total   | Appt. | Sep. | App | pt. S | Sep. 1 | Appt. | Sep. | Appt. | Sep. | Appt. | Sep. | Appt. | Sep. | App | t. Se | p. A | Appt. | Sep. | Appt. | Sep. 1 | Appt. | Sep.           | Other | DSG | USG | ASG | D-2  | D-1     | P-5   | P-4     | P-3 | P-2 | Total | Desirable<br>range |
| Mauritius              | Women           | 6       | _     | _    |     | _     | _      | _     | _    | _     | _    | - 1   | _    | -     | _    |     | _     | _    | _     | _    | _     | _      | 1     | _              | (1)   | _   | 1   | _   | _    | 1       | 1     | 2       | 1   | _   | 6     |                    |
|                        | Men             | 1       | _     | _    |     | _     | _      | _     | _    | _     | _    | -     | _    | -     | _    |     | _     | _    | _     | _    | _     | _      | _     | _              | _     | _   | _   | _   | _    | _       | _     | 1       | _   | _   | 1     |                    |
|                        | All             | 7       | _     | _    |     | _     | _      | _     | _    | _     | _    | . 1   | _    | _     | _    |     | _     | _    | _     | _    | _     | _      | 1     | _              | (1)   | _   | 1   | _   | _    | 1       | 1     | 3       | 1   | _   | 7     | 3-14               |
| Mexico                 | Women           | 22      | _     | _    |     | _     | _      | _     | _    | _     | _    | _     | _    | _     | _    |     | 1 .   | _    | _     | _    | _     | _      | 1     | _              | _     | _   | 1   | _   | 1    | _       | 1     | 11      | 8   | 1   | 23    |                    |
|                        | Men             | 31      | -     | _    |     | _     | _      | _     | _    | _     | _    | _     | _    | 1     | _    |     | _     | _    | 1     | _    | -     | _      | 2     | _              | _     | _   | _   | -   | -    | 3       | 4     | 9       | 14  | 3   | 33    |                    |
|                        | All             | 53      | _     | _    |     | _     | _      | _     | _    | _     | _    | _     | _    | 1     | _    |     | 1     | _    | 1     | _    | _     | _      | 3     | _              | _     | _   | 1   | _   | 1    | 3       | 5     | 20      | 22  | 4   | 56    | 31-41              |
| Micronesia             | Women           | _       | _     | _    |     | _     | _      | _     | _    | _     | _    | -     | _    | _     | _    |     | _     | _    | _     | _    | _     | _      | _     | _              | _     | _   | _   | _   | _    |         |       | _       | _   | _   |       |                    |
| (Federated             | Men             | 1       | _     | _    |     | _     | _      | _     | _    | _     | _    |       | _    | _     | _    |     |       | _    | _     | _    | _     | _      | _     | _              | _     | _   | _   | _   | _    | _       | _     | 1       | _   | _   | 1     |                    |
| States of)             | All             | 1       | _     | _    |     | _     | _      | _     | _    | _     | _    | _     | _    | _     | _    |     | _     | _    | _     | _    | _     | _      | _     | _              | _     | _   | _   | _   | _    | _       | _     | 1       | _   | _   | 1     | 3–14               |
| Monaco                 | Women           | _       | _     | _    |     | _     | _      | _     | _    | _     | _    |       | _    | _     | _    |     |       |      | _     | _    | _     | _      | _     | _              | _     | _   | _   | _   | _    | _       | _     | _       | _   | _   |       |                    |
|                        | Men             | _       | _     | _    |     | _     | _      | _     | _    | _     | _    | _     | _    | _     | _    |     | _     | _    | _     | _    | _     | _      | _     | _              | _     | _   | _   | _   | _    | _       | _     | _       | _   | _   | _     |                    |
|                        | All             | _       | _     | _    |     | _     | _      | _     | _    | _     | _    | _     | _    | _     | _    |     | _     | _    | _     | _    | _     | _      | _     | _              | _     | _   | _   | _   | _    | _       | _     | _       | _   | _   | _     | 3–14               |
| Mongolia               | Women           | 2       | _     | _    |     | _     | _      | _     | _    | _     |      | _     | _    | _     | _    |     |       | _    | _     | _    | _     | _      | _     | _              | (1)   | _   | _   | _   | _    |         |       | _       | 1   | _   | 1     |                    |
|                        | Men             | 4       | _     | _    |     | _     | _      | _     | _    | _     | _    | _     | _    | _     | _    |     | _     | _    | _     | _    | _     | _      | _     | _              | _     | _   | _   | _   | _    | 2       | 1     | 1       | _   | _   | 4     |                    |
|                        | All             | 6       | _     | _    |     | _     | _      | _     | _    | _     | _    |       | _    | _     | _    |     | _     | _    | _     | _    | _     | _      | _     | _              | (1)   | _   | _   | _   | _    | 2       | 1     | 1       | 1   | _   | 5     | 3-14               |
| Montenegro             | Women           | 2       | _     | _    |     | _     | _      | _     | _    | _     |      | _     | _    | _     | _    |     |       | _    | _     | _    | _     | _      | _     | _              | _     | _   | _   | _   | _    |         |       | _       | 1   | 1   | 2     |                    |
|                        | Men             | 3       | _     | _    |     | _     | _      | _     | _    | _     | _    | _     | _    | _     | _    |     | _     | _    | _     | _    | _     | _      | _     | _              | _     | _   | _   | _   | _    | _       | _     | _       | 1   | 2   | 3     |                    |
|                        | All             | 5       | _     | _    |     | _     | _      | _     | _    | _     | _    | _     | _    | _     | _    |     | _     | _    | _     | _    | _     | _      | _     | _              | _     | _   | _   | _   | _    | _       | _     | _       | 2   | 3   | 5     | 3–14               |
| Morocco                | Women           | 9       | _     | _    |     | _     | _      | _     | _    | _     |      | _     | _    | _     | _    |     |       |      | _     | _    | _     | _      | _     | _              | 1     | _   | _   | 1   | _    | 1       | 2     | 1       | 3   | 2   | 10    |                    |
|                        | Men             | 6       | _     | _    |     | _     | _      | _     | _    | _     | _    | _     | _    | _     | _    |     |       | _    | _     | _    | _     | _      | _     | _              | _     | _   | _   | _   | _    | _       | 1     | 1       | 3   | 1   | 6     |                    |
|                        | All             | 15      | _     | _    |     | _     | _      | _     | _    | _     | _    | _     | _    | _     | _    |     | _     | _    | _     | _    | _     | _      | _     | _              | 1     | _   | _   | 1   | _    | 1       | 3     | 2       | 6   | 3   | 16    | 5–14               |
| Mozambique             | Women           | _       | _     | _    |     | _     | _      | _     | _    | _     |      | _     | _    | _     | _    |     |       | _    | _     | _    | _     | _      | _     | _              | _     | _   | _   | _   | _    |         |       | _       | _   | _   |       |                    |
| •                      | Men             | 2       | _     | _    |     | _     | _      | 1     | _    | _     | _    | _     | _    | _     | _    |     | _     | _    | _     | _    | _     | _      | 1     | _              | _     | _   | _   | 1   | 1    | _       | _     | _       | 1   | _   | 3     |                    |
|                        | All             | 2       | _     | _    |     | _     | _      | 1     | _    | _     | _    | _     | _    | _     | _    |     |       | _    | _     | _    | _     | _      | 1     | _              | _     | _   | _   | 1   | 1    | _       | _     | _       | 1   | _   | 3     | 3–14               |
| Myanmar                | Women           | 3       | _     | _    |     | _     | _      | _     | _    | _     |      | _     | _    | _     | _    |     |       | _    | _     | _    | _     | _      | _     | _              | _     | _   | _   | _   | _    |         | 1     | 2       | _   | _   | 3     |                    |
| -                      | Men             | 5       | _     | _    |     | _     | _      | _     | _    | _     | _    | _     | _    | _     | _    |     |       | _    | _     | _    | _     | _      | _     | _              | _     | _   | _   | _   | _    | _       | 1     | _       | 3   | 1   | 5     |                    |
|                        | All             | 8       | _     | _    |     | _     | _      | _     | _    | _     | _    | _     | _    | _     | _    |     |       | _    | _     | _    | _     | _      | _     | _              | _     | _   | _   | _   | _    | _       | 2     | 2       | 3   | 1   | 8     | 4–14               |
| Namibia                | Women           | 1       | _     | _    |     | _     | _      | _     | _    | _     | _    |       | _    | _     |      |     |       | _    | _     | _    | _     | _      | _     | _              | _     | _   | _   | _   | _    | 1       |       |         | _   | _   | 1     |                    |
|                        | Men             | 1       | _     | _    |     | _     | _      | _     | _    | _     | _    | _     | _    | _     | _    |     |       | _    | _     | _    | _     | _      | _     | _              | _     | _   | _   | _   | _    | _       | 1     | _       | _   | _   | 1     |                    |
|                        | All             | 2       | _     | _    |     | _     | _      | _     | _    | _     | _    |       | _    | _     | _    |     |       | _    | _     | _    | _     | _      | _     | _              | _     | _   | _   | _   | _    | 1       | 1     | _       | _   | _   | _     | 3–14               |

|                        | As at 31 Decemb | per 2020 | D     | SG   | L     | JSG    |     | ASG      | D     | -2   | L     | <b>)</b> -1 | P     | -5   | 1     | P-4  |      | P-3    | 1     | P-2  |       | Movem<br>summa |       |     |     |     | As a | t 31 D | ecembe | r 2021 |          |     |       |                    |
|------------------------|-----------------|----------|-------|------|-------|--------|-----|----------|-------|------|-------|-------------|-------|------|-------|------|------|--------|-------|------|-------|----------------|-------|-----|-----|-----|------|--------|--------|--------|----------|-----|-------|--------------------|
| Country of nationality | Gender          | Total    | Appt. | Sep. | Appt. | . Sep. | App | ot. Sep. | Appt. | Sep. | Appt. | Sep.        | Appt. | Sep. | Appt. | Sep. | Appi | t. Sep | Appt. | Sep. | Appt. | Sep.           | Other | DSG | USG | ASG | D-2  | D-1    | P-5    | P-4    | P-3      | P-2 | Total | Desirable<br>range |
| Nauru                  | Women           | _        | _     | _    | _     | _      |     |          | _     | _    | _     | _           | -     | _    | _     | _    | -    |        |       | _    | _     | _              | _     | _   | _   | _   | _    | _      | _      | _      | _        | _   | _     |                    |
|                        | Men             | _        | _     | _    | _     |        |     |          | _     | _    |       | _           | _     | _    | _     | _    |      |        |       | _    | _     | _              | _     | _   | _   | _   | _    | _      | _      | _      | _        | _   | _     |                    |
|                        | All             | _        | _     | _    | _     | _      |     |          | _     | _    | _     | _           | _     | _    | _     | _    |      |        | _     | -    | _     | _              | -     | _   | _   | -   | _    | _      | _      | _      | _        | _   | _     | 3-14               |
| Nepal                  | Women           | 1        | _     | _    | _     | _      |     |          | _     | _    | _     | _           | _     | _    | _     | _    | _    |        |       | _    | _     | _              | _     | _   | _   | _   | _    | _      | _      | _      | 1        | _   | 1     |                    |
|                        | Men             | 8        | _     | _    | _     |        |     |          | _     | _    | -     | _           | _     | _    | 1     | 1    | _    |        |       | _    | 1     | 1              | _     | _   | _   | _   | _    | _      | _      | 5      | 2        | 1   | 8     |                    |
|                        | All             | 9        | _     | _    | _     |        |     |          | _     | _    | -     | _           | _     | _    | 1     | 1    | _    |        |       | _    | 1     | 1              | _     | _   | _   | _   | _    | _      | _      | 5      | 3        | 1   | 9     | 3-14               |
| Netherlands            | Women           | 10       | _     | _    | _     |        |     |          | _     | _    | _     | _           | _     | _    | _     | _    |      |        | _     | _    | _     | _              | _     | _   | _   | _   | 1    |        | 2      | 3      | 2        | 2   | 10    |                    |
|                        | Men             | 35       | _     | _    | _     | _      |     |          | _     | _    | _     | _           | _     | _    | _     | _    |      |        | _     | _    | _     | _              | (2)   | _   | _   | _   | 1    | 5      | 8      | 7      | 8        | 4   | 33    |                    |
|                        | All             | 45       | _     | _    | _     | _      |     |          | _     | _    | _     | _           | _     | _    | _     | _    |      |        |       | _    | _     | _              | (2)   | _   | _   | _   | 2    | 5      | 10     | 10     | 10       | 6   |       | 30-40              |
| New Zealand            |                 | 6        |       | _    | _     |        |     |          | _     | _    | _     | _           | _     | _    |       |      |      |        |       |      | _     | _              |       | _   | _   | _   | _    |        | _      | 1      | 2        | 3   | 6     |                    |
|                        | Men             | 8        | _     | _    | _     |        |     |          | _     | _    |       | _           | _     | _    | _     | _    |      |        |       | _    | _     | _              | _     | _   | _   | _   | _    | 1      | 1      | 2      | 3        | 1   | 8     |                    |
|                        | All             | 14       | _     | _    | _     | _      |     |          | _     | _    | _     | _           | _     | _    | _     | _    |      |        |       | _    | _     | _              | _     | _   | _   | _   | _    | 1      | 1      | 3      | 5        | 4   | 14    | 9–18               |
| Nicaragua              | Women           | 2        |       | _    |       |        |     |          | _     | _    |       | _           | _     | _    |       | _    |      |        |       | _    | _     | _              | 1     | _   | _   | _   | _    |        | 2      |        | 1        | _   | 3     |                    |
| 8                      | Men             | 1        | _     | _    | _     | _      |     |          | _     | _    | _     | _           | _     | _    | _     | _    |      |        |       | _    | _     | _              | _     | _   | _   | _   | _    | _      | 1      | _      | _        | _   | 1     |                    |
|                        | All             | 3        | _     | _    | _     |        |     |          | _     | _    |       | _           | _     | _    | _     | _    |      |        |       | _    | _     | _              | 1     | _   | _   | _   | _    | _      | 3      | _      | 1        | _   | 4     | 3-14               |
| Niger                  | Women           | 1        |       | _    |       |        |     |          | _     | _    |       | _           | _     | _    |       | _    |      |        |       | _    | _     | _              | _     | _   | _   | _   | _    |        | _      | 1      | _        | _   | 1     |                    |
| 8                      | Men             | 5        | _     | _    | _     |        |     |          | _     | _    |       | _           | _     | _    | _     | _    |      |        |       | _    | _     | _              | _     | _   | _   | _   | _    | _      | _      | 3      | 2        | _   | 5     |                    |
|                        | All             | 6        | _     | _    | _     | _      |     |          | _     | _    | _     | _           | _     | _    | _     | _    |      |        |       | _    | _     | _              | _     | _   | _   | _   | _    | _      | _      | 4      | 2        | _   |       | 3-14               |
| Nigeria                | Women           | 8        |       | _    |       |        |     |          | _     |      |       | _           | _     | _    | _     |      |      |        |       | _    | _     | _              | (1)   | 1   | _   | _   | _    | _      | 2      | 3      | 1        | _   | 7     |                    |
| 8                      | Men             | 7        | _     | _    | _     | _      |     |          | _     | _    | _     | _           | _     | _    | _     | _    |      |        |       | _    | _     | _              | _     | _   | _   | _   | _    | 2      | 2      | 1      | 2        | _   | 7     |                    |
|                        | All             | 15       | _     | _    | _     | _      |     |          | _     | _    | _     | _           | _     | _    | _     | _    |      |        |       | _    | _     | _              | (1)   | 1   | _   | _   | _    | 2      | 4      | 4      | 3        | _   |       | 12-22              |
| North                  | Women           | 2        |       | _    |       |        |     |          | _     |      |       | _           | _     | _    | _     |      |      |        |       | _    | _     | _              | 1     | _   | _   | _   | _    |        | _      | 1      | 1        | 1   | 3     |                    |
| Macedonia              | Men             | 3        | _     | _    | _     | _      |     |          | _     | _    | _     | _           | _     | _    | _     | _    |      |        |       | _    | _     | _              | _     | _   | _   | _   | _    | _      | 1      | 2      | _        | _   | 3     |                    |
|                        | All             | 5        | _     | _    | _     | _      |     |          | _     | _    | _     | _           | _     | _    | _     | _    |      |        |       | _    | _     | _              | 1     | _   | _   | _   | _    | _      | 1      | 3      | 1        | 1   | 6     | 3–14               |
| Norway                 | Women           | 9        |       | _    |       |        |     |          |       |      |       | _           | _     |      |       |      |      |        |       |      |       |                |       |     |     | _   | _    |        | 1      | 3      | 4        | 1   | 9     | -                  |
| ,                      | Men             | 4        | _     | _    | _     | _      |     |          | _     | _    | _     | _           | _     | _    | _     | _    |      |        |       | _    | _     | _              | _     | _   | _   | _   | _    | _      | _      | 1      | 3        | _   | 4     |                    |
|                        | All             | 13       | _     | _    | _     | _      |     |          | _     | _    | _     | _           | _     | _    | _     | _    |      |        |       | _    | _     | _              | _     | _   | _   | _   | _    | _      | 1      | 4      | 7        | 1   |       | 18-27              |
| Oman                   | Women           |          |       |      |       |        |     |          |       | _    |       |             |       |      |       |      |      |        |       |      | _     |                |       |     |     |     |      |        |        |        | <u> </u> | _   |       | -0 27              |
|                        | Men             | 1        | _     | _    | _     |        |     |          | _     | _    |       | _           | _     | _    | _     | _    |      |        |       | _    | _     | _              | _     | _   | _   | _   | _    | _      | _      | 1      | _        | _   | 1     |                    |
|                        | All             | 1        | _     | _    |       | _      |     |          |       |      |       | _           | _     | _    | _     |      |      |        | _     | _    | _     | _              |       | _   | _   | _   | _    | _      | _      | 1      | _        | _   | 1     | 5–15               |
|                        | 4311            | 1        |       |      |       | _      |     | -        | _     | _    | _     | _           | _     | _    | _     | _    | _    | _      | _     | _    | _     | _              | _     |     |     |     | _    | _      | _      | 1      |          |     | 1     | 5-13               |

|                        | As at 31 December | er 2020 | L     | )SG  |     | USG   |      | ASC  | ;    | D     | -2  | i      | D-1  |      | P-5  |     | P-4    |                   | P-3  | 3    | P-    | 2    |       | Aovem<br>summa |       |     |     |     | As  | at 31 D | ecemb | er 2021 |     |     |       |                    |
|------------------------|-------------------|---------|-------|------|-----|-------|------|------|------|-------|-----|--------|------|------|------|-----|--------|-------------------|------|------|-------|------|-------|----------------|-------|-----|-----|-----|-----|---------|-------|---------|-----|-----|-------|--------------------|
| Country of nationality | Gender            | Total   | Appt. | Sep. | App | t. Se | р. А | ppt. | Sep. | Appt. | Sep | . Appt | Sep. | Appt | Sep. | App | t. Sej | o. A <sub>l</sub> | ppt. | Sep. | Appt. | Sep. | Appt. | Sep.           | Other | DSG | USG | ASG | D-2 | D-1     | P-5   | P-4     | P-3 | P-2 | Total | Desirable<br>range |
| Pakistan               | Women             | 1       | _     | _    | _   |       | _    | _    | _    | _     | _   |        | _    | _    | _    |     |        | _                 | _    | _    | _     | _    | _     | _              | _     | _   | _   | _   | _   | _       | 1     | _       | _   | _   | 1     |                    |
|                        | Men               | 16      | _     | _    | -   | _     | _    | _    | _    | _     | -   |        | _    | _    | _    |     |        | _                 | _    | _    | _     | _    | _     | _              | (1)   | _   | _   | _   | 2   | 4       | 1     | 6       | 2   | _   | 15    |                    |
|                        | All               | 17      | _     | _    | -   | _     | _    | _    | _    | _     | -   |        | _    | -    | _    |     |        | _                 | _    | _    | _     | _    | _     | _              | (1)   | _   | _   | _   | 2   | 4       | 2     | 6       | 2   | _   | 16    | 10-20              |
| Palau                  | Women             | _       | _     | _    | -   | _     | _    | _    | _    | _     | _   |        | _    | _    | _    |     |        |                   | _    | _    | _     | _    | _     | _              | _     | _   | _   | _   | _   | _       | _     | _       | _   | _   |       |                    |
|                        | Men               | _       | _     | _    |     | _     | _    | _    | _    | _     | -   |        | _    | -    | -    |     |        | _                 | _    | _    | _     | _    | _     | _              | -     | _   | _   | _   | _   | _       | _     | _       | _   | _   | _     |                    |
|                        | All               | _       | _     | _    | -   | _     | _    | _    | _    | _     | -   |        | _    | _    | _    |     |        | _                 | _    | _    | _     | _    | _     | _              | _     | _   | _   | _   | _   | _       | _     | -       | _   | _   | _     | 3-14               |
| Panama                 | Women             | 4       | _     | _    | -   |       | _    | _    | _    | _     | _   | -      | _    | _    | _    |     |        | _                 | _    | _    | _     | _    | _     | _              | (1)   | _   | _   | _   | 1   | 1       | _     | _       | -   | 1   | 3     |                    |
|                        | Men               | 2       | _     | _    | -   | _     | _    | _    | _    | _     | -   |        | _    | _    | _    |     |        | _                 | _    | _    | _     | _    | _     | _              | _     | _   | _   | _   | _   | -       | _     | 1       | 1   | _   | 2     |                    |
|                        | All               | 6       | _     | _    | -   | _     | _    | _    | _    | _     | -   |        | _    | _    | _    |     |        | _                 | _    | _    | _     | _    | _     | _              | (1)   | _   | _   | _   | 1   | 1       | _     | 1       | 1   | 1   | 5     | 4–14               |
| Papua New              | Women             | _       | _     | _    | -   |       | _    | _    | _    | _     | _   |        | _    | _    | _    |     |        | _                 | _    | _    | _     | _    | _     | _              | _     | _   | _   | _   | -   | _       | _     | _       | _   | _   |       |                    |
| Guinea                 | Men               | 1       | _     | _    | -   | _     | _    | _    | _    | _     | -   |        | _    | _    | _    |     |        | _                 | _    | _    | _     | _    | _     | _              | _     | _   | _   | _   | _   | _       | _     | -       | 1   | _   | 1     |                    |
|                        | All               | 1       | _     | _    | -   | _     | _    | _    | _    | _     | -   |        | _    | _    | _    |     |        | _                 | _    | _    | _     | _    | _     | _              | _     | _   | _   | _   | _   | _       | _     | -       | 1   | _   | 1     | 3-14               |
| Paraguay               | Women             | 3       | _     | _    | -   |       | _    | _    | _    | _     | _   | -      | _    | _    | _    |     |        | _                 | _    | _    | _     | _    | _     | _              | (1)   | _   | _   | _   | -   | _       | _     | 1       | 1   | _   | 2     |                    |
|                        | Men               | 1       | _     | _    | -   | _     | _    | _    | _    | _     | -   |        | _    | _    | _    |     |        | _                 | _    | _    | _     | _    | _     | _              | _     | _   | _   | _   | _   | _       | _     | 1       | _   | _   | 1     |                    |
|                        | All               | 4       | _     | _    | -   | _     | _    | _    | -    | _     | -   |        | _    | -    | _    |     |        | _                 | _    | _    | _     | _    | _     | _              | (1)   | _   | _   | _   | _   | _       | _     | 2       | 1   | _   | 3     | 3-14               |
| Peru                   | Women             | 7       | _     | _    |     | _     | _    | _    | _    | _     | _   |        | _    | _    | _    |     |        |                   | _    | _    | _     | _    | _     | _              | _     | _   | _   | _   | _   | 1       | _     | 2       | 2   | 2   | 7     |                    |
|                        | Men               | 2       | _     | _    | -   | _     | _    | _    | _    | _     | -   |        | _    | _    | _    |     |        | _                 | _    | _    | _     | _    | _     | _              | _     | _   | _   | _   | _   | -       | _     | _       | 2   | _   | 2     |                    |
|                        | All               | 9       | _     | _    | -   | _     | _    | _    | _    | _     | -   |        | _    | _    | _    |     |        | _                 | _    | _    | _     | _    | _     | _              | _     | _   | _   | _   | _   | 1       | _     | 2       | 4   | 2   | 9     | 6-16               |
| Philippines            | Women             | 11      | _     | _    |     | _     | _    | _    | _    | _     | _   |        | _    | _    | _    |     |        |                   | _    | _    | _     | _    | _     | _              | (1)   | _   | _   | _   | _   | _       | _     | 4       | 5   | 1   | 10    |                    |
|                        | Men               | 6       | _     | _    | -   | _     | _    | _    | _    | _     | -   |        | _    | _    | _    |     |        | _                 | _    | _    | _     | _    | _     | _              | _     | _   | _   | _   | _   | 2       | _     | 3       | 1   | _   | 6     |                    |
|                        | All               | 17      | _     | _    | -   | _     | _    | _    | -    | _     | -   |        | _    | -    | _    |     |        | _                 | _    | _    | _     | _    | _     | _              | (1)   | _   | _   | _   | _   | 2       | _     | 7       | 6   | 1   | 16    | 9–19               |
| Poland                 | Women             | 14      | _     | _    |     | _     | _    | _    | _    | _     | _   |        | _    | _    | _    |     |        |                   | _    | _    | 1     | _    | 1     | _              | _     | _   | _   | _   | _   | _       | _     | 2       | 7   | 6   | 15    |                    |
|                        | Men               | 11      | _     | _    | -   | _     | _    | _    | -    | _     | -   |        | _    | -    | _    |     |        | _                 | _    | _    | 1     | _    | 1     | _              | (2)   | _   | _   | _   | _   | _       | _     | 4       | 1   | 5   | 10    |                    |
|                        | All               | 25      | _     | _    | -   | _     | _    | _    | -    | _     | -   |        | _    | -    | _    |     |        | _                 | _    | _    | 2     | _    | 2     | _              | (2)   | _   | _   | _   | _   | _       | _     | 6       | 8   | 11  | 25    | 19–29              |
| Portugal               | Women             | 9       | _     | _    |     | _     | _    | _    | _    | _     | _   |        | _    | _    | _    |     |        |                   | _    | _    | _     | _    | _     | _              | (1)   | _   | _   | _   | _   | 1       | 1     | 3       | 2   | 1   | 8     |                    |
|                        | Men               | 12      | -     | _    | -   | _     | _    | _    | -    | _     | -   |        | _    | -    | _    |     |        | _                 | 1    | _    | _     | _    | 1     | _              | _     | _   | 1   | _   | 1   | _       | _     | 6       | 4   | 1   | 13    |                    |
|                        | All               | 21      | _     | _    | -   | _     | _    | _    | _    | _     | -   |        | _    | -    | -    |     |        | _                 | 1    | _    | _     | _    | 1     | _              | (1)   | _   | 1   | _   | 1   | 1       | 1     | 9       | 6   | 2   | 21    | 10-19              |
| Qatar                  | Women             | _       | -     | _    | -   | _     | _    | _    | -    | _     | -   |        | _    | _    | _    |     |        |                   | _    | _    | _     | _    | -     | _              | _     | _   | _   | _   | _   | _       | _     | _       | _   | _   | _     |                    |
|                        | Men               | -       | _     | _    | -   | _     | _    | _    | _    | _     | -   |        | _    | -    | _    |     |        | _                 |      | _    | _     | _    | _     | _              | _     | _   | _   | _   | _   | -       | _     | -       | _   | _   | _     |                    |
|                        | All               | _       | _     | _    | -   | _     | _    | _    | _    | _     | -   |        | _    | _    | _    |     |        | _                 | _    | _    | _     | _    | _     | _              | _     | _   | _   | _   | _   | _       | _     | _       | _   | _   | _     | 8-18               |

|                        | As at 31 Decem | ıber 2020 | D     | SG   |     | USG                |      | ASC  | 3    | D     | <b>)</b> -2 | I     | D-1 |       | P-5   |                  | P-4    |       | P     | 3    | P     | 2-2  |       | Movemo<br>summa |       |     |     |     | As  | at 31 E | )ecemb | er 2021 |     |     |       |                    |
|------------------------|----------------|-----------|-------|------|-----|--------------------|------|------|------|-------|-------------|-------|-----|-------|-------|------------------|--------|-------|-------|------|-------|------|-------|-----------------|-------|-----|-----|-----|-----|---------|--------|---------|-----|-----|-------|--------------------|
| Country of nationality | Gender         | Total     | Appt. | Sep. | App | t. Se <sub>I</sub> | р. A | ppt. | Sep. | Appt. | Sep.        | Appt. | Sep | . App | . Sep | . A <sub>I</sub> | pt. Se | гр. 1 | Appt. | Sep. | Appt. | Sep. | Appt. | Sep.            | Other | DSG | USG | ASG | D-2 | D-1     | P-5    | P-4     | P-3 | P-2 | Total | Desirable<br>range |
| Republic of            | Women          | 15        | _     | _    | -   | _                  | _    | _    | _    | _     | _           | _     | _   |       |       | -                | _      | _     | _     | _    | _     | _    | _     | _               | 3     | _   | _   | _   | _   | 1       | 3      | 5       | 8   | 1   | 18    |                    |
| Korea                  | Men            | 21        | _     | -    | -   |                    | _    | _    | _    | _     | _           | -     | _   |       |       | -                | _      | _     | -     | -    | -     | -    | _     | -               | (2)   | -   | -   | -   | -   | 1       | 5      | 5       | 8   | -   | 19    |                    |
|                        | All            | 36        | _     | -    | -   |                    | _    | _    | _    | _     | _           | -     | _   |       |       | -                | _      | _     | -     | -    | -     | -    | _     | -               | 1     | -   | -   | -   | -   | 2       | 8      | 10      | 16  | 1   | 37    | 46-62              |
| Republic of            | Women          | 5         | _     | _    | -   |                    |      | _    | _    | _     | _           | _     | _   |       |       | -                | _      | _     | 1     | _    | _     | -    | 1     | _               | (1)   | _   | _   | _   | _   | _       | _      | 1       | 4   | _   | 5     |                    |
| Moldova                | Men            | 1         | _     | _    | -   |                    | _    | _    | _    | _     | _           | -     | -   |       |       | -                | _      | _     | _     | _    | _     | _    | _     | _               | -     | _   | _   | _   | _   | -       | _      | _       | 1   | _   | 1     |                    |
|                        | All            | 6         | _     | -    | -   |                    | _    | -    | _    | _     | _           | -     | _   |       |       | -                | _      | _     | 1     | -    | -     | -    | 1     | -               | (1)   | -   | -   | -   | -   | -       | -      | 1       | 5   | -   | 6     | 3-14               |
| Romania                | Women          | 8         | _     | _    | -   |                    | _    | _    | _    | _     | _           | -     | _   |       | _     | -                | _      | _     | _     | _    | _     | _    | _     | _               | _     | _   | _   | _   | _   | _       | 2      | 4       | 2   | _   | 8     |                    |
|                        | Men            | 8         | _     | _    | -   |                    | _    | _    | _    | _     | _           | -     | -   |       |       | -                | _      | _     | 1     | _    | _     | _    | 1     | _               | 1     | _   | _   | _   | _   | 1       | 2      | 2       | 5   | _   | 10    |                    |
|                        | All            | 16        | _     | _    | -   |                    | _    | _    | _    | _     | _           | -     | _   |       |       | -                | _      | _     | 1     | _    | _     | _    | 1     | _               | 1     | _   | _   | _   | _   | 1       | 4      | 6       | 7   | _   | 18    | 7-17               |
| Russian                | Women          | 19        | _     | _    | -   |                    |      | _    | _    | _     | _           | _     | _   |       |       | -                | _      | _     | _     | _    | 2     | _    | 2     | _               | (2)   | _   | 1   | _   | _   | 1       | _      | 3       | 10  | 4   | 19    |                    |
| Federation             | Men            | 27        | _     | _    | -   |                    | _    | _    | -    | 2     | _           | -     | -   |       |       | -                | _      | _     | _     | _    | 2     | _    | 4     | _               | _     | _   | 1   | 1   | 2   | 6       | 6      | 9       | 3   | 3   | 31    |                    |
|                        | All            | 46        | _     | _    | -   |                    | _    | _    | -    | 2     | _           | -     | -   |       |       | -                | _      | _     | _     | _    | 4     | _    | 6     | _               | (2)   | _   | 2   | 1   | 2   | 7       | 6      | 12      | 13  | 7   | 50    | 50-67              |
| Rwanda                 | Women          | -         | _     | _    | -   |                    | _    | _    | -    | _     | _           | -     | -   |       |       |                  | 1      | _     | _     | _    | _     | _    | 1     | _               | _     | _   | _   | _   | _   |         | _      | 1       | _   | _   | 1     |                    |
|                        | Men            | 9         | _     | _    | -   |                    | _    | _    | -    | _     | _           | -     | -   |       |       | -                | _      | _     | 1     | _    | _     | _    | 1     | _               | (1)   | _   | _   | _   | _   | _       | 4      | 2       | 3   | _   | 9     |                    |
|                        | All            | 9         | _     | _    | -   |                    | _    | _    | _    | _     | _           | -     | -   |       |       | -                | 1      | _     | 1     | _    | _     | _    | 2     | _               | (1)   | _   | _   | _   | _   | -       | 4      | 3       | 3   | _   | 10    | 3-14               |
| Saint Kitts            | Women          | 3         | _     | _    | -   |                    | _    | _    | _    | _     | _           | -     | _   |       | _     | -                | _      | _     | _     | _    | _     | _    | _     | _               | _     | _   | _   | _   | _   | 2       | _      | 1       | _   | _   | 3     |                    |
| and Nevis              | Men            | 2         | _     | -    | -   |                    | _    | -    | _    | _     | _           | -     | _   |       |       | -                | _      | _     | -     | -    | -     | -    | _     | -               | -     | -   | -   | -   | 1   | -       | -      | -       | 1   | -   | 2     |                    |
|                        | All            | 5         | _     | -    | -   |                    | _    | -    | _    | _     | _           | -     | _   |       |       | -                | _      | _     | -     | -    | -     | -    | _     | -               | -     | -   | -   | -   | 1   | 2       | -      | 1       | 1   | -   | 5     | 3-14               |
| Saint Lucia            | Women          | -         | _     | -    | -   |                    | _    | _    | -    | _     | _           | -     | _   |       |       | -                | -      | _     | -     | _    | -     | _    | _     | -               | -     | -   | -   | _   | -   | _       | -      | -       | -   | _   | _     |                    |
|                        | Men            | _         | _     | _    | -   |                    | _    | _    | _    | _     | _           | -     | _   |       |       | -                | _      | _     | _     | _    | _     | _    | _     | _               | _     | _   | _   | _   | _   | _       | _      | _       | _   | _   | _     |                    |
|                        | All            | _         | _     | -    | -   |                    | _    | -    | _    | _     | _           | -     | _   |       |       | -                | _      | _     | -     | -    | -     | -    | _     | -               | -     | -   | -   | -   | -   | -       | -      | -       | -   | -   | _     | 3-14               |
| Saint Vincent          | Women          | 1         | _     | _    | -   |                    |      | _    | _    | _     | _           | _     | _   |       |       | -                | _      | _     | _     | _    | -     | _    | _     | _               | _     | _   | _   | _   | _   |         | _      | _       | _   | 1   | 1     |                    |
| and the                | Men            | -         | -     | _    | -   |                    | _    | _    | _    | _     | _           | -     | _   |       |       | -                | _      | _     | _     | -    | -     | _    | _     | _               | -     | _   | _   | _   | _   | _       | _      | _       | -   | _   | _     |                    |
| Grenadines             | All            | 1         | _     | _    | -   |                    | _    | _    | _    | -     | _           | -     | _   |       |       | -                | _      | _     | _     | _    | _     | _    | _     | _               | -     | _   | _   | _   | _   | _       | _      | _       | _   | 1   | 1     | 3-14               |
| Samoa                  | Women          | _         | _     | _    | -   |                    |      | _    | -    | _     | _           | _     | -   |       |       |                  | _      | _     | _     | _    | _     | _    | _     | _               | _     | _   | _   | _   | _   | _       | _      | _       | _   | _   |       |                    |
|                        | Men            | 3         | _     | _    |     |                    | _    | _    | _    | _     | _           | -     | -   |       |       | -                | _      | _     | _     | _    | _     | _    | _     | _               | _     | _   | _   | _   | _   | 1       | _      | 1       | 1   | _   | 3     |                    |
|                        | All            | 3         | _     | _    |     |                    | _    | _    | _    | _     | _           | -     | -   |       |       | -                | _      | _     | _     | _    | _     | _    | _     | _               | _     | _   | _   | _   | _   | 1       | _      | 1       | 1   | _   | 3     | 3-14               |
| San Marino             | Women          | 2         | _     | _    | -   |                    | _    |      | _    | _     |             | _     | _   |       |       | -                | _      | _     | _     | _    | -     | -    | _     | -               | -     | -   | -   |     | _   | _       | _      | _       | 1   | 1   | 2     |                    |
|                        | Men            | _         | _     | _    | -   |                    | _    | _    | _    | _     | _           | _     | _   |       |       | -                | _      | _     | _     | _    | _     | _    | _     | _               | _     | _   | _   | _   | _   | _       | _      | _       | _   | _   | _     |                    |
|                        | All            | 2         | _     | _    |     |                    | _    | _    | _    | _     | _           | _     | _   |       |       | _                | _      | _     | _     | _    | _     | _    | _     | _               | _     | _   | _   | _   | _   | _       | _      | _       | 1   | 1   | 2     | 3-14               |

|                        | As at 31 December | er 2020 | D     | SG   |      | USG   | 7    | A     | SG   | 1     | D-2 |         | D-1   |        | P-5     |       | P-    | 4    | P     | 3    | P     | 2-2  |       | Movem<br>summa |       |     |     |     | As  | at 31 D | ecembe | er 2021 |     |     |       | D : 11             |
|------------------------|-------------------|---------|-------|------|------|-------|------|-------|------|-------|-----|---------|-------|--------|---------|-------|-------|------|-------|------|-------|------|-------|----------------|-------|-----|-----|-----|-----|---------|--------|---------|-----|-----|-------|--------------------|
| Country of nationality | Gender            | Total   | Appt. | Sep. | . Ap | pt. S | Sep. | Appt. | Sep. | Appt. | Sep | о. Аррг | t. Se | ер. Ар | opt. Se | гр. 1 | Appt. | Sep. | Appt. | Sep. | Appt. | Sep. | Appt. | Sep.           | Other | DSG | USG | ASG | D-2 | D-1     | P-5    | P-4     | P-3 | P-2 | Total | Desirable<br>range |
| Somalia                | Women             | 1       | -     | _    |      | _     | _    | _     | _    | _     | -   |         | _     | _      | _       | _     | _     | _    | _     | _    | _     | _    | _     | -              | _     | _   | _   | -   | _   | -       | _      | 1       | _   | -   | 1     |                    |
|                        | Men               | 2       | _     | _    |      | _     | _    | _     | _    | _     | -   |         | _     | _      | _       | _     | _     | _    | _     | _    | _     | _    | _     | _              | (1)   | _   | _   | _   | _   | _       | _      | _       | _   | 1   | 1     |                    |
|                        | All               | 3       | _     | _    |      | _     | _    | _     | _    | _     | -   |         | _     | _      | _       | _     | _     | _    | _     | _    | -     | _    | _     | _              | (1)   | _   | _   | _   | _   | _       | _      | 1       | -   | 1   | 2     | 3–14               |
| South Africa           | Women             | 8       | _     | _    |      | _     | _    | _     | _    | _     | -   |         | _     | _      | _       | _     | _     | _    | _     | _    | -     | _    | _     | _              | 1     | _   | _   | _   | -   | _       | 3      | 4       | _   | 2   | 9     |                    |
|                        | Men               | 11      | _     | _    |      | _     | _    | _     | _    | _     | -   |         | _     | _      | _       | _     | _     | _    | _     | _    | _     | _    | _     | _              | 1     | _   | _   | _   | 3   | 3       | 2      | 4       | _   | _   | 12    |                    |
|                        | All               | 19      | _     | _    |      | _     | _    | _     | _    | _     | -   |         | _     | _      | _       | _     | _     | _    | _     | _    | -     | _    | _     | _              | 2     | _   | _   | _   | 3   | 3       | 5      | 8       | -   | 2   | 21    | 9–19               |
| South Sudan            | Women             | _       | _     | _    |      | _     | _    | _     | _    | _     | -   |         |       | _      | _       | _     | _     | _    | _     | _    | _     | _    |       | _              | _     | _   | _   | _   | _   | _       | _      | _       | _   | _   | _     |                    |
|                        | Men               | 1       | _     | _    |      | _     | _    | _     | _    | _     | -   |         | _     | _      | _       | _     | _     | _    | _     | _    | _     | _    | _     | _              | 1     | _   | _   | _   | _   | 1       | _      | _       | _   | 1   | 2     |                    |
|                        | All               | 1       | _     | _    |      | _     | _    | _     | _    | _     |     |         | _     | _      | _       | _     | _     | _    | _     | _    | _     | _    | _     | _              | 1     | _   | _   | _   | _   | 1       | _      | _       | _   | 1   | 2     | 3–14               |
| Spain                  | Women             | 35      | _     | _    |      | _     | _    | _     | _    | _     | _   |         | _     | _      | _       | _     | _     | _    | 2     | 1    | _     | 1    | 2     | 2              | _     | _   | _   | _   | _   | 3       | 5      | 7       | 17  | 3   | 35    |                    |
| •                      | Men               | 40      | _     | _    |      | _     | _    | _     | _    | _     |     | = ]     | 1     | _      | _       | _     | _     | _    | 2     | 2    | _     | _    | 3     | 2              | 1     | _   | _   | _   | _   | 4       | 10     | 9       | 14  | 5   | 42    |                    |
|                        | All               | 75      | _     | _    |      | _     | _    | _     | _    | _     | _   | - ]     | 1     | _      | _       | _     | _     | _    | 4     | 3    | _     | 1    | 5     | 4              | 1     | _   | _   | _   | _   | 7       | 15     | 16      | 31  | 8   |       | 43-59              |
| Sri Lanka              | Women             | 5       | _     | _    |      | _     | _    | _     | _    | _     | _   |         | _     | _      | _       | _     | _     | _    | _     | _    | _     | _    |       | _              | _     | _   | _   | _   | _   | 1       | _      | 2       | 2   | _   | 5     |                    |
|                        | Men               | 3       | _     | _    |      | _     | _    | _     | _    | _     | _   |         | _     | _      | _       | _     | _     | _    | _     | _    | _     | _    | _     | _              | (2)   | _   | _   | _   | 1   | _       | _      | _       | _   | _   | 1     |                    |
|                        | All               | 8       | _     | _    |      | _     | _    | _     | _    | _     | -   |         | _     | _      | _       | _     | _     | _    | _     | _    | _     | _    | _     | _              | (2)   | _   | _   | _   | 1   | 1       | _      | 2       | 2   | _   | 6     | 4–14               |
| Sudan                  | Women             | 2       | _     | _    |      | _     | _    | _     | _    | _     | _   |         | _     | _      | _       | _     | _     | _    | _     | _    | _     | _    | _     | _              | _     | _   | _   | _   | _   | _       | _      | 2       | _   | _   | 2     |                    |
|                        | Men               | 2       | _     | _    |      | _     | _    | _     | _    | _     |     |         | _     | _      | _       | _     | _     | _    | _     | _    | _     | _    | _     | _              | _     | _   | _   | _   | _   | 1       | _      | 1       | _   | _   | 2     |                    |
|                        | All               | 4       | _     | _    |      | _     | _    | _     | _    | _     |     |         | _     | _      | _       | _     | _     | _    | _     | _    | _     | _    | _     | _              | _     | _   | _   | _   | _   | 1       | _      | 3       | _   | _   | 4     | 4–14               |
| Suriname               | Women             | 1       | _     | _    |      | _     | _    | _     | _    | _     | _   |         | _     | _      | _       | _     | _     | _    | _     | _    | _     | _    |       | _              | _     | _   | _   | _   | 1   | _       | _      | _       | _   | _   | 1     |                    |
|                        | Men               | 1       | _     | _    |      | _     | _    | _     | _    | _     |     |         | _     | _      | _       | _     | _     | _    | _     | _    | _     | _    | _     | _              | 1     | _   | _   | _   | _   | _       | 1      | 1       | _   | _   | 2     |                    |
|                        | All               | 2       | _     | _    |      | _     | _    | _     | _    | _     |     |         | _     | _      | _       | _     | _     | _    | _     | _    | _     | _    | _     | _              | 1     | _   | _   | _   | 1   | _       | 1      | 1       | _   | _   | 3     | 3–14               |
| Sweden                 | Women             | 14      | _     | _    |      | _     | _    | _     | _    | _     | _   |         | _     | _      | _       | _     | _     | _    | 1     | 1    | _     | _    | 1     | 1              | _     | _   | _   | _   | _   | 1       | 3      | 4       | 5   | 1   | 14    |                    |
|                        | Men               | 11      | _     | _    |      | _     | _    | _     | _    | _     |     |         | _     | _      | _       | _     | _     | _    | _     | _    | _     | _    | _     | _              | (2)   | _   | _   | _   | _   | _       | 5      | 3       | 1   | _   | 9     |                    |
|                        | All               | 25      | _     | _    |      | _     | _    | _     | _    | _     | -   |         | _     | _      | _       | _     | _     | _    | 1     | 1    | _     | _    | 1     | 1              | (2)   | _   | _   | _   | _   | 1       | 8      | 7       | 6   | 1   |       | 21-30              |
| Switzerland            | Women             | 20      | _     |      |      | _     | _    | _     | _    |       | -   |         |       | _      | _       | _     | 1     | _    | _     | _    | _     | _    | 1     | _              | (5)   | _   | _   | _   | _   | _       | 3      | 4       | 6   | 3   | 16    |                    |
|                        | Men               | 11      | _     | _    |      | _     | _    | _     | _    | _     | -   |         | _     | _      | _       | _     | _     | _    | 1     | 1    | _     | _    | 1     | 1              | 3     | _   | _   | _   | _   | _       | _      | 7       | 6   | 1   | 14    |                    |
|                        | All               | 31      | _     | _    |      | _     | _    | _     | _    | _     |     |         | _     | _      | _       | _     | 1     | _    | 1     | 1    | _     | _    | _     | 1              | (2)   | _   | _   | _   | _   | _       | 3      | 11      | 12  | 4   |       | 26-35              |
| Syrian Arab            | Women             | 2       | _     | _    |      | _     | _    | _     | _    | _     |     |         | _     | _      | _       | _     | _     | _    | _     | _    | _     | _    | _     | _              |       | _   | _   | _   | _   | 1       | 1      | _       | _   | _   | 2     |                    |
| Republic               | Men               | 3       | _     | _    |      | _     | _    | _     | _    | _     |     |         | _     | _      | _       | _     | _     | _    | _     | _    | _     | _    | _     | _              | 1     | _   | _   | _   | _   | _       | _      | _       | 4   | _   | 4     |                    |
|                        | All               | 5       |       |      |      |       |      | _     | _    | _     |     |         | _     | _      | _       | _     | _     |      | _     | _    | _     | _    |       | _              | 1     |     |     | _   |     | 1       | 1      | _       | 4   | _   | 6     | 3–14               |

|                        | As at 31 Decemb | er 2020 | I     | )SG |       | US   | G    | A     | SG   | D     | -2   | D     | )- <i>1</i> | F     | P-5  | 1     | P-4  | P     | -3   | P     | -2   |       | Aoveme<br>summa |       |     |     |     | As a | t 31 D | ecembe | r 2021 |     |     |       | n : !!             |
|------------------------|-----------------|---------|-------|-----|-------|------|------|-------|------|-------|------|-------|-------------|-------|------|-------|------|-------|------|-------|------|-------|-----------------|-------|-----|-----|-----|------|--------|--------|--------|-----|-----|-------|--------------------|
| Country of nationality | Gender          | Total   | Appt. | Sep | o. A, | ppt. | Sep. | Appt. | Sep. | Appt. | Sep. | Appt. | Sep.        | Appt. | Sep. | Appt. | Sep. | Appt. | Sep. | Appt. | Sep. | Appt. | Sep.            | Other | DSG | USG | ASG | D-2  | D-1    | P-5    | P-4    | P-3 | P-2 | Total | Desirable<br>range |
| Tajikistan             | Women           | 1       | _     | -   | _     | _    | _    | _     | _    | _     | _    | _     | -           | -     | -    | -     | -    | _     | -    | _     | -    | _     | _               | -     | -   | _   | -   | _    | _      | _      | 1      | _   | _   | 1     |                    |
|                        | Men             | 4       | _     | -   | _     | _    | _    | _     | -    | -     | _    | _     | -           | -     | -    | _     | -    | _     | -    | -     | _    | _     | _               | (1)   | _   | _   | -   | -    | _      | -      | _      | 2   | 1   | 3     |                    |
|                        | All             | 5       | _     | -   | _     | _    | _    | _     | -    | _     | _    | -     | -           | -     | -    | -     | -    | _     | -    | -     | -    | -     | _               | (1)   | -   | -   | -   | -    | _      | -      | 1      | 2   | 1   | 4     | 3-14               |
| Thailand               | Women           | 5       | _     | -   | _     | -    | _    | -     | _    | _     | _    | -     | _           | _     | -    | -     | _    | -     | _    | -     | _    | _     | _               | (1)   | -   | _   | _   | -    | _      | 2      | 2      | _   | -   | 4     |                    |
|                        | Men             | 5       | _     | -   | _     | _    | _    | _     | -    | _     | _    | -     | -           | -     | -    | -     | -    | _     | -    | 1     | -    | 1     | _               | 1     | -   | -   | -   | 1    | _      | 1      | 1      | -   | 4   | 7     |                    |
|                        | All             | 10      | _     | -   | _     | _    | _    | _     | _    | -     | -    | -     | _           | _     | _    | _     | -    | -     | _    | 1     | _    | 1     | _               | -     | _   | _   | _   | 1    | _      | 3      | 3      | -   | 4   | 11    | 10-20              |
| Timor-Leste            | Women           | -       | _     | -   | _     | _    | _    | _     | -    | _     | _    | -     | -           | -     | -    | -     | _    | -     | _    | -     | _    | -     | -               | -     | -   | _   | _   | -    | _      | _      | _      | -   | -   | _     |                    |
|                        | Men             | -       | _     | -   | _     | _    | _    | _     | _    | -     | -    | -     | _           | _     | _    | _     | -    | -     | _    | -     | _    | _     | _               | -     | _   | _   | _   | _    | _      | -      | _      | -   | -   | -     |                    |
|                        | All             | -       | _     | -   | _     | _    | _    | _     | -    | _     | _    | -     | -           | -     | -    | -     | -    | _     | -    | -     | -    | -     | _               | -     | -   | -   | -   | -    | _      | -      | -      | -   | _   | _     | 3-14               |
| Togo                   | Women           | -       | _     | _   | _     | _    | _    | _     | _    | _     | _    | -     | _           | _     | _    | -     | _    | _     | _    | -     | _    | -     | _               | -     | -   | _   | _   | -    | _      | _      | _      | _   | -   | _     |                    |
|                        | Men             | 8       | _     | -   | _     | _    | _    | _     | _    | -     | -    | -     | _           | _     | _    | _     | -    | -     | _    | -     | _    | _     | _               | (1)   | -   | _   | _   | _    | _      | 1      | 2      | 1   | 3   | 7     |                    |
|                        | All             | 8       | _     | -   | _     | _    | _    | _     | -    | _     | _    | -     | -           | -     | -    | -     | -    | _     | -    | -     | -    | -     | _               | (1)   | -   | -   | -   | -    | _      | 1      | 2      | 1   | 3   | 7     | 3-14               |
| Tonga                  | Women           | 2       | _     | _   |       | _    | _    | _     | _    | _     | _    | -     | _           | _     | _    | _     | _    | _     | -    | -     | -    | -     | _               | _     | _   | -   | -   | -    | _      | 1      | _      | 1   | -   | 2     |                    |
|                        | Men             | 1       | _     | -   | _     | _    | _    | _     | -    | _     | _    | -     | -           | -     | -    | -     | -    | _     | -    | -     | -    | -     | _               | -     | -   | -   | -   | -    | _      | -      | 1      | -   | _   | 1     |                    |
|                        | All             | 3       | _     | -   | _     | _    | _    | _     | _    | -     | -    | _     | _           | _     | _    | _     | -    | _     | _    | _     | _    | _     | _               | _     | _   | _   | _   | _    | _      | 1      | 1      | 1   | _   | 3     | 3-14               |
| Trinidad and           | Women           | 8       | _     | _   |       | _    | _    | _     | _    | _     | _    | -     | _           | _     | _    | _     | _    | _     | -    | -     | -    | -     | _               | (1)   | _   | -   | -   | -    | 1      | 1      | 4      | _   | 1   | 7     |                    |
| Tobago                 | Men             | 10      | _     | -   | _     | _    | _    | _     | _    | -     | -    | _     | _           | _     | _    | _     | -    | 1     | _    | _     | _    | 1     | _               | (1)   | _   | _   | 1   | _    | _      | 3      | 2      | 4   | _   | 10    |                    |
|                        | All             | 18      | _     | -   | _     | _    | _    | _     | _    | -     | -    | -     | _           | _     | _    | _     | -    | 1     | _    | -     | _    | 1     | _               | (2)   | -   | _   | 1   | -    | 1      | 4      | 6      | 4   | 1   | 17    | 3-14               |
| Tunisia                | Women           | 5       | _     | _   |       | _    | _    | _     | _    | _     | _    | -     | _           | _     | _    | 1     | _    | _     | -    | -     | -    | 1     | _               | _     | _   | -   | -   | -    | _      | -      | 3      | 3   | -   | 6     |                    |
|                        | Men             | 8       | _     | -   | _     | _    | _    | _     | _    | _     | _    | _     | _           | _     | _    | -     | _    | -     | _    | _     | _    | _     | _               | _     | _   | _   | 1   | _    | _      | 2      | 2      | 2   | 1   | 8     |                    |
|                        | All             | 13      | _     | -   | _     | _    | _    | _     | _    | -     | -    | -     | _           | _     | _    | 1     | -    | -     | _    | -     | _    | 1     | _               | _     | -   | _   | 1   | -    | _      | 2      | 5      | 5   | 1   | 14    | 3-14               |
| Türkiye                | Women           | 13      | _     | _   | _     | _    | _    | _     | _    | _     | _    | -     | _           | _     | _    | -     | _    | _     | _    | -     | -    | _     | _               | (1)   | -   | _   | _   | -    | _      | 3      | 4      | 2   | 3   | 12    |                    |
|                        | Men             | 18      | _     | -   | _     | _    | _    | _     | _    | -     | -    | -     | _           | _     | _    | _     | -    | -     | _    | -     | _    | _     | _               | (1)   | -   | _   | _   | -    | _      | 3      | 2      | 7   | 5   | 17    |                    |
|                        | All             | 31      | _     | -   | _     | _    | _    | _     | _    | -     | -    | -     | _           | _     | _    | _     | -    | -     | _    | -     | _    | _     | _               | (2)   | -   | _   | _   | -    | _      | 6      | 6      | 9   | 8   | 29    | 31-42              |
| Turkmenistar           | n Women         | -       | _     | _   |       | _    | _    | _     | _    | _     | _    | -     | _           | _     | _    | _     | _    | _     | -    | -     | -    | -     | _               | _     | _   | -   | -   | -    | _      | _      | _      | _   | -   | _     |                    |
|                        | Men             | 2       | _     | -   | _     | _    | _    | _     | -    | _     | _    | -     | -           | _     | _    | -     | -    | -     | _    | -     | _    | _     | _               | -     | _   | _   | _   | -    | _      | _      | _      | 1   | 1   | 2     |                    |
|                        | All             | 2       | -     | -   | _     | -    | -    | -     | _    | -     | -    | -     | -           | -     | _    | _     | -    | -     | -    | _     | -    | -     | _               | _     | -   | _   | -   | _    | _      | -      | -      | 1   | 1   | 2     | 3-14               |
| Tuvalu                 | Women           | -       | _     | -   | _     | -    | _    | _     | -    | _     | _    | -     | -           | -     | _    | _     | -    | _     | -    | -     | _    | -     | _               | -     | -   | _   | _   | -    | _      | _      | _      | _   | _   | _     |                    |
|                        | Men             | -       | _     | -   | _     | _    | -    | _     | _    | _     | _    | _     | -           | _     | _    | _     | _    | -     | _    | _     | _    | _     | _               | _     | _   | _   | _   | _    | _      | _      | _      | _   | _   | _     |                    |
|                        | All             | _       | _     | -   | _     | _    | _    | _     | _    | _     | _    | _     | _           | _     | _    | _     | _    | _     | _    | _     | _    | _     | _               | _     | _   | _   | _   | _    | _      | _      | _      | _   | _   | _     | 3-14               |

|                             | As at 31 Decemi | ber 2020 | D     | SG   | U     | SG   | A     | SG   | Ľ     | <b>D</b> -2 | L     | )- <i>1</i> | P     | -5   | F     | P-4  | F     | P-3  | F     | P-2  |       | Mover<br>summ |       |     |     |     | As  | at 31 D | ecembe | r 2021 |     |     |       |                    |
|-----------------------------|-----------------|----------|-------|------|-------|------|-------|------|-------|-------------|-------|-------------|-------|------|-------|------|-------|------|-------|------|-------|---------------|-------|-----|-----|-----|-----|---------|--------|--------|-----|-----|-------|--------------------|
| Country of nationality      | Gender          | Total    | Appt. | Sep. | Appt. | Sep. | Appt. | Sep. | Appt. | Sep.        | Appt. | Sep.        | Appt. | Sep. | Appt. | Sep. | Appt. | Sep. | Appt. | Sep. | Appt. | Sep.          | Other | DSG | USG | ASG | D-2 | D-1     | P-5    | P-4    | P-3 | P-2 |       | Desirable<br>range |
| Uganda                      | Women           | 11       | _     | _    | _     | -    | -     | _    | _     | _           | _     | -           | _     | -    | _     | _    | 1     | -    | _     | -    | 1     | _             | 1     | -   | _   | _   | _   | 1       | 4      | 1      | 7   | _   | 13    |                    |
|                             | Men             | 16       | -     | -    | _     | -    | -     | -    | -     | _           | -     | -           | -     | -    | _     | -    | -     | -    | -     | -    | -     | _             | (1)   | _   | -   | -   | -   | 1       | 2      | 10     | 1   | 1   | 15    |                    |
|                             | All             | 27       | _     | _    | _     | _    | _     | _    | _     | _           | _     | _           | _     | _    | _     | _    | 1     | _    | _     | _    | 1     | _             | _     | _   | _   | _   | _   | 2       | 6      | 11     | 8   | 1   | 28    | 4-14               |
| Ukraine                     | Women           | 6        | _     | _    | _     | _    | _     | _    | _     |             | _     | _           | _     | _    | _     | _    | 1     | _    | _     | _    | 1     |               | _     | _   | _   | _   | _   | 1       | _      | 2      | 4   | _   | 7     |                    |
|                             | Men             | 7        | _     | _    | _     | _    | _     | _    | _     | _           | _     | _           | _     | _    | _     | _    | _     | _    | _     | _    | _     | _             | (1)   | _   | _   | _   | _   | 2       | _      | 2      | 2   | _   | 6     |                    |
|                             | All             | 13       | _     | _    | _     | _    | _     | _    | _     | _           | _     | _           | _     | _    | _     | _    | 1     | _    | _     | _    | 1     | _             | (1)   | _   | _   | _   | _   | 3       | _      | 4      | 6   | _   | 13    | 5-14               |
| United Arab                 | Women           | _        | _     | _    | _     | _    | _     | _    | _     |             | _     | _           | _     | _    | _     | _    | _     | _    | _     | _    | _     | _             |       | _   | _   | _   | _   |         |        |        | _   | _   |       |                    |
| Emirates                    | Men             | _        | _     | _    | _     | _    | _     | _    | _     | _           | _     | _           | _     | _    | _     | _    | _     | _    | _     | _    | _     | _             | _     | _   | _   | _   | _   | _       | _      | _      | _   | _   | _     |                    |
|                             | All             | _        | _     | _    | _     | _    | _     | _    | _     | _           | _     | _           | _     | _    | _     | _    | _     | _    | _     | _    | _     | _             | _     | _   | _   | _   | _   | _       | _      | _      | _   | _   | _     | 15–25              |
| United                      | Women           | 47       |       |      |       |      |       |      |       |             | 2     |             | _     |      |       |      |       |      |       |      | 2     |               | 1     | _   |     | _   | 3   | 5       | 13     | 13     | 13  | 3   | 50    |                    |
| Kingdom of<br>Great Britain | Man             | 77       | _     | -    | _     | _    | _     | _    | _     | _           | 1     | _           | -     | _    | _     | _    | 2     | _    | _     | _    | 3     | _             | (11)  | _   | 1   | 2   | 4   | 7       | 14     | 17     | 20  | 4   | 69    |                    |
| and Northern<br>Ireland     | All             | 124      | _     | _    | _     | _    | _     | _    | _     | _           | 3     | _           | _     | _    | _     | _    | 2     | _    | _     | _    | 5     | _             | (10)  | _   | 1   | 2   | 7   | 12      | 27     | 30     | 33  | 7   | 119 8 | 35–114             |
| United                      | Women           | 3        | _     | _    | _     | _    | _     | _    | _     |             | _     | _           | _     | _    | _     | _    | _     | _    | _     | _    | _     |               | 1     | _   | _   | _   | _   | _       | _      | 1      | 2   | 1   | 4     |                    |
| Republic of                 | Men             | 4        | _     | _    | _     | _    | _     | _    | _     | _           | _     | _           | _     | _    | _     | _    | _     | _    | _     | _    | _     | _             | (1)   | _   | _   | _   | _   | _       | 1      | 1      | 1   | _   | 3     |                    |
| Tanzania                    | All             | 7        | _     | _    | _     | _    | _     | _    | _     | _           | _     | _           | _     | _    | _     | _    | _     | _    | _     | _    | _     | _             | _     | _   | _   | _   | _   | _       | 1      | 2      | 3   | 1   | 7     | 4–14               |
| United States               | Women           | 209      | _     | _    | _     | _    | 1     | _    | _     |             | _     | _           | _     | _    | _     | _    | 4     | _    | 6     | _    | 11    |               | (16)  | _   | 2   | 3   | 3   | 14      | 23     | 47     | 67  | 45  | 204   |                    |
| of America                  | Men             | 153      | _     | _    | _     | _    | _     | _    | _     | _           | _     | _           | _     | _    | _     | _    | _     | _    | 5     | _    | 5     | _             | (3)   | _   | _   | 2   | 4   | 13      | 24     | 43     | 45  | 24  | 155   | 202                |
|                             | All             | 362      | _     | _    | _     | _    | 1     | _    | _     | _           | _     | _           | _     | _    | _     | _    | 4     | _    | 11    | _    | 16    | _             |       | _   | 2   | 5   | 7   | 27      | 47     |        | 112 | 69  | 359   | 383-<br>518        |
| Uruguay                     | Women           | 11       |       |      |       |      |       |      |       |             |       |             | _     |      | 1     |      |       |      |       |      | 1     |               | (1)   | _   |     |     | 1   | 1       |        | 4      | 5   | _   | 11    |                    |
| oragaa)                     | Men             | 7        | _     | _    | _     | _    | _     | _    | _     | _           | _     | _           | _     | _    | _     | _    | _     | _    | _     | _    | _     | _             | (1)   | _   | _   | _   | _   | 1       | _      | 4      | 1   | _   | 6     |                    |
|                             | All             | 18       | _     | _    | _     | _    | _     | _    | _     | _           | _     | _           | _     | _    | 1     | _    | _     | _    | _     | _    | 1     | _             |       | _   | _   | _   | 1   | 2       | _      | 8      | 6   | _   | 17    | 4–14               |
| Uzbekistan                  | Women           | 7        |       |      |       |      |       |      |       |             |       |             | _     |      |       |      |       |      |       |      |       |               | 2     | _   |     |     | _   | 1       | 1      | 3      | 4   | _   | 9     |                    |
| OZOCKISIAN                  | Men             | 7        |       |      |       |      |       |      |       |             |       |             |       |      |       |      |       |      |       |      |       |               | _     |     |     |     |     |         |        | 2      | 4   | 1   | 7     |                    |
|                             | All             | 14       |       |      |       |      |       |      |       |             |       |             |       |      |       |      |       |      |       |      |       |               | 2     |     |     |     |     | 1       | 1      | 5      | 8   | 1   | 16    | 4–14               |
| Vanuatu                     | Women           | 17       |       |      |       |      |       |      |       |             |       |             |       |      |       |      |       |      |       |      |       |               |       |     |     |     |     |         |        |        | - 0 | 1   |       | 7 17               |
| vanuatu                     |                 | _        | _     | _    | _     | _    | _     | _    | _     | _           | _     | _           | _     | _    | _     | _    | _     | _    | _     | _    | _     |               | _     | _   | _   | _   | _   | _       | _      | _      | _   | _   | _     |                    |
|                             | Men             | _        | _     | _    | _     | _    | _     | _    | _     | _           | _     | _           | _     | _    | _     | _    | _     | _    | _     | _    | _     | _             | _     | _   | _   | _   | _   | _       | _      | _      | _   | _   | _     | 3–14               |
|                             | All             |          |       |      | _     |      |       |      |       |             | _     |             | _     | _    | _     | _    | _     |      |       |      |       | _             |       | _   | _   | _   | -   |         |        |        |     | _   | _     | 3-14               |
| Venezuela<br>(Bolivarian    | Women           | 5        | _     | _    | _     | _    | _     | _    | _     | _           | _     | _           | _     | _    | _     | _    | -     | _    | -     | _    | _     | _             | -     | _   | _   | _   | 1   | _       | 1      | 2      | 1   | _   | 5     |                    |
| Republic of)                | Men             | 5        | -     | _    | -     | -    | -     | -    | -     | -           | _     | -           | -     | -    | -     | -    | -     | -    | -     | -    | -     | _             | 1     | -   | -   | -   | -   | -       | 2      | 3      | 1   | -   | 6     |                    |
|                             | All             | 10       | _     | _    | _     | _    | -     | _    | _     |             | _     | -           | -     | _    |       | _    | -     | -    | -     | _    | _     | _             | 1     | _   | _   | _   | 1   | _       | 3      | 5      | 2   | -   | 11    | 18-27              |

|                        | As at 31 Dece | ember 2020 | $D_{s}^{s}$ | GG   | L     | 'SG  | A.    | SG   | D     | -2   | D     | )- <i>]</i> | F     | P-5  | I     | -4   | F     | -3   | I     | P-2 |        | Move<br>sumn |         |     |     |     | As  | at 31 D | )ecemt | per 2021 | !   |     |       |                    |
|------------------------|---------------|------------|-------------|------|-------|------|-------|------|-------|------|-------|-------------|-------|------|-------|------|-------|------|-------|-----|--------|--------------|---------|-----|-----|-----|-----|---------|--------|----------|-----|-----|-------|--------------------|
| Country of nationality | Gender        | Total      | Appt.       | Sep. | Appt. | Sep. | Appt. | Sep. | Appt. | Sep. | Appt. | Sep.        | Appt. | Sep. | Appt. | Sep. | Appt. | Sep. | Appt. | Sep | . Appt | . Sep.       | . Other | DSG | USG | ASG | D-2 | D-1     | P-5    | P-4      | P-3 | P-2 |       | Desirable<br>range |
| Viet Nam               | Women         | 6          | _           | _    | _     | -    | _     | _    | _     | _    | _     | _           | _     | _    | -     | _    | -     | _    | _     | _   |        |              | (1)     | -   | -   | _   | _   | -       | 1      | -        | 1   | 3   | 5     |                    |
|                        | Men           | 3          | _           | _    | _     | _    | _     | _    | _     | _    | _     | _           | _     | _    | _     | _    | _     | _    | -     | _   |        | _            | (1)     | _   | _   | _   | _   | _       | _      | _        | _   | 2   | 2     |                    |
|                        | All           | 9          | _           | _    | -     | -    | _     | _    | _     | -    | _     | _           | _     | _    | _     | _    | _     | _    | -     | _   | -      | _            | (2)     | _   | _   | _   | _   |         | 1      |          | 1   | 5   | 7     | 6-16               |
| Yemen                  | Women         | 2          | _           | _    | -     | -    | -     | _    | -     | _    | _     | _           | _     | -    | -     | _    | -     | _    | -     | _   |        |              | _       | _   | _   | _   | _   | _       | _      | 1        | 1   | _   | 2     |                    |
|                        | Men           | 3          | _           | _    | _     | _    | _     | _    | _     | -    | _     | _           | _     | _    | _     | _    | _     | _    |       | _   |        |              | -       | _   | _   | _   | _   | _       | _      | 2        | 1   | _   | 3     |                    |
|                        | All           | 5          | _           | _    | _     | _    | -     | -    | -     | _    | _     | -           | -     | _    | _     | _    | -     | _    | -     | _   | -      | _            | -       | _   | _   | _   | _   |         |        | 3        | 2   | -   | 5     | 4-14               |
| Zambia                 | Women         | 2          | _           | _    | _     | -    | _     | _    | _     | _    | _     | _           | _     | _    | _     | _    | -     | _    |       | _   |        |              | - 1     | _   | _   | _   | _   | _       | _      | 1        | 2   | -   | 3     |                    |
|                        | Men           | 4          | _           | _    | _     | _    | _     | _    | _     | -    | _     | _           | _     | _    | _     | _    | _     | _    |       | _   |        |              | (1)     | _   | _   | _   | _   | 1       | _      | 1        | 1   | _   | 3     |                    |
|                        | All           | 6          | _           | _    | _     | _    | _     | _    | _     | -    | -     | _           | _     | _    | _     | _    | _     | _    | -     | -   | -      | _            | -       | _   | _   | _   | _   | 1       | _      | 2        | 3   | -   | 6     | 3-14               |
| Zimbabwe               | Women         | 7          | _           | _    | _     | _    | _     | _    | _     | _    | _     | _           | _     | _    | _     | _    | _     | _    |       | _   |        |              | (2)     | _   | _   | _   | _   | _       | 1      | 2        | 2   | _   | 5     |                    |
|                        | Men           | 10         | _           | _    | _     | _    | _     | _    | _     | -    | _     | _           | _     | _    | _     | _    | _     | _    |       | _   |        |              | -       | _   | _   | _   | _   | 1       | 3      | 3        | 3   | _   | 10    |                    |
|                        | All           | 17         | -           | -    | -     | -    | _     | -    | -     | -    | _     | -           | -     | -    | -     | -    | _     | _    | -     | -   |        |              | (2)     | _   | -   | -   | -   | 1       | 4      | 5        | 5   | _   | 15    | 3-14               |
| Total                  | Women         | 1 508      | _           | _    | 1     | _    | 2     | _    | 2     | _    | 6     | _           | . 2   | _    | 9     | 2    | 35    | 16   | 17    | 1   | 74     | 19           | (41)    | 1   | 22  | 13  | 34  | 100     | 247    | 412      | 487 | 206 | 1 522 |                    |
|                        | Men           | 1 621      | _           | _    | 1     | _    | 1     | _    | 3     | 1    | 2     | _           | 2     | _    | 3     | 3    | 17    | 6    | 22    | 1   | 51     | . 11         | (67)    | -   | 9   | 11  | 51  | 133     | 313    | 479      | 428 | 170 | 1 594 |                    |
|                        | All           | 3 129      | _           | _    | 2     | _    | 3     | _    | 5     | 1    | 8     | _           | 4     | _    | 12    | 5    | 52    | 22   | 39    | 2   | 125    | 30           | (108)   | 1   | 31  | 24  | 85  | 233     | 560    | 891      | 915 | 376 | 3 116 | _                  |

Table 2.B Staff with geographical status at senior levels by nationality and grade as at 31 December for 2017 to 2021

(Population: 374 as at 31 December 2021)

|                                     |      |      | DSG  |      |      |      |      | USG  |      |      |      |      | ASG  |      |      |      |      | D-2  |      |      |      |      | $D\!\!-\!\!1$ |      |      |      |      | Total |      |      |
|-------------------------------------|------|------|------|------|------|------|------|------|------|------|------|------|------|------|------|------|------|------|------|------|------|------|---------------|------|------|------|------|-------|------|------|
| Country of nationality              | 2017 | 2018 | 2019 | 2020 | 2021 | 2017 | 2018 | 2019 | 2020 | 2021 | 2017 | 2018 | 2019 | 2020 | 2021 | 2017 | 2018 | 2019 | 2020 | 2021 | 2017 | 2018 | 2019          | 2020 | 2021 | 2017 | 2018 | 2019  | 2020 | 2021 |
| Afghanistan                         | _    | _    | _    | _    | _    | _    | _    | _    | _    | _    | _    | _    | -    | _    | _    | _    | _    | _    | _    | _    | _    | _    | _             | _    | _    | _    | _    | _     | _    | _    |
| Albania                             | _    | _    | _    | _    | _    | _    | _    | _    | _    | _    | _    | _    | _    | _    | _    | _    | _    | _    | _    | _    | _    | _    | _             | _    | _    | _    | _    | _     | _    | _    |
| Algeria                             | _    | _    | _    | _    | _    | _    | _    | _    | _    | _    | _    | _    | _    | _    | _    | _    | _    | _    | _    | _    | _    | _    | _             | _    | _    | _    | _    | _     | _    | _    |
| Andorra                             | _    | _    | _    | _    | _    | _    | _    | _    | _    | _    | _    | _    | _    | _    | _    | _    | _    | _    | _    | _    | _    | _    | _             | _    | _    | _    | _    | _     | _    | _    |
| Angola                              | _    | _    | _    | _    | _    | _    | _    | _    | _    | _    | _    | _    | _    | _    | _    | _    | _    | _    | _    | _    | _    | _    | _             | _    | _    | _    | _    | _     | _    | _    |
| Antigua and Barbuda                 | _    | _    | _    | _    | _    | _    | _    | _    | _    | _    | _    | _    | _    | _    | _    | _    | _    | _    | _    | _    | _    | _    | _             | _    | _    | _    | _    | _     | _    | _    |
| Argentina                           | _    | _    | _    | _    | _    | 1    | 1    | 1    | 1    | 1    | 1    | 1    | 1    | 1    | _    | _    | _    | _    | _    | _    | 2    | 2    | 2             | 1    | _    | 4    | 4    | 4     | 3    | 1    |
| Armenia                             | _    | _    | _    | _    | _    | _    | _    | 1    | 1    | 1    | 1    | 1    | _    | _    | _    | _    | _    | _    | _    | _    | _    | _    | _             | _    | _    | 1    | 1    | 1     | 1    | 1    |
| Australia                           | _    | _    | _    | _    | _    | 1    | 1    | _    | _    | _    | 1    | 2    | 2    | 1    | 1    | 2    | 2    | 3    | 2    | 2    | 5    | 6    | 4             | 6    | 4    | 9    | 11   | 9     | 9    | 7    |
| Austria                             | _    | _    | _    | _    | _    | _    | _    | _    | _    | _    | _    | _    | 1    | 1    | 1    | _    | _    | _    | _    | _    | 1    | 1    | 1             | 3    | 2    | 1    | 1    | 2     | 4    | 3    |
| Azerbaijan                          | _    | _    | _    | _    | _    | _    | _    | _    | _    | _    | _    | _    | _    | _    | _    | _    | _    | _    | _    | _    | _    | _    | _             | _    | _    | _    | _    | _     | _    | _    |
| Bahamas                             | _    | _    | _    | _    | _    | _    | _    | _    | _    | _    | _    | _    | _    | _    | _    | _    | _    | _    | _    | _    | _    | _    | _             | _    | _    | _    | _    | _     | _    | _    |
| Bahrain                             | _    | _    | _    | _    | _    | _    | _    | _    | _    | _    | _    | _    | _    | _    | _    | 1    | 1    | _    | _    | _    | _    | _    | _             | _    | _    | 1    | 1    | _     | _    | _    |
| Bangladesh                          | _    | _    | _    | _    | _    | _    | _    | _    | _    | _    | _    | _    | _    | _    | _    | _    | _    | _    | _    | _    | 1    | 1    | 1             | 1    | 1    | 1    | 1    | 1     | 1    | 1    |
| Barbados                            | _    | _    | _    | _    | _    | _    | _    | _    | _    | _    | _    | _    | _    | _    | _    | _    | _    | _    | _    | _    | _    | _    | _             | _    | _    | _    | _    | _     | _    | _    |
| Belarus                             | _    | _    | _    | _    | _    | _    | _    | _    | _    | _    | _    | _    | _    | _    | _    | _    | _    | _    | _    | _    | 2    | 1    | 2             | 2    | 2    | 2    | 1    | 2     | 2    | 2    |
| Belgium                             | _    | _    | _    | _    | _    | _    | _    | _    | _    | _    | 1    | 1    | 1    | 1    | 1    | 3    | 3    | 2    | 2    | 2    | 2    | 2    | 2             | 2    | 2    | 6    | 6    | 5     | 5    | 5    |
| Belize                              | _    | _    | _    | _    | _    | _    | _    | _    | _    | _    | _    | _    | _    | _    | _    | _    | _    | _    | _    | _    | _    | _    | _             | _    | _    | _    | _    | _     | _    | _    |
| Benin                               | _    | _    | _    | _    | _    | _    | _    | _    | _    | _    | _    | _    | _    | _    | _    | _    | _    | _    | _    | _    | 1    | 1    | 1             | 1    | 1    | 1    | 1    | 1     | 1    | 1    |
| Bhutan                              | _    | _    | _    | _    | _    | _    | _    | _    | _    | _    | _    | _    | _    | _    | _    | _    | _    | _    | _    | _    | 2    | 2    | 1             | 1    | 1    | 2    | 2    | 1     | 1    | 1    |
| Bolivia (Plurinational<br>State of) | _    | _    | _    | _    | _    | _    | _    | _    | _    | _    | _    | _    | _    | _    | _    | _    | _    | _    | _    | _    | _    | _    | _             | _    | _    | _    | _    | _     | _    | _    |
| Bosnia and Herzegovina              | _    | _    | _    | _    | _    | _    | _    | _    | _    | _    | _    | _    | _    | _    | _    | _    | _    | _    | _    | _    | _    | _    | _             | _    | _    | _    | _    | _     | _    | _    |
| Botswana                            | _    | _    | _    | _    | _    | _    | _    | _    | _    | _    | _    | _    | _    | _    | _    | _    | _    | _    | _    | _    | 1    | _    | _             | _    | _    | 1    | _    | _     | _    | _    |
| Brazil                              | _    | _    | _    | _    | _    | 1    | 1    | 1    | 1    | 1    | _    | _    | _    | _    | _    | 1    | _    | _    | _    | _    | 4    | 4    | 5             | 2    | 1    | 6    | 5    | 6     | 3    | 2    |
| Brunei Darussalam                   | _    | _    | _    | _    | _    | _    | _    | _    | _    | _    | _    | _    | _    | _    | _    | _    | _    | _    | _    | _    | _    | _    | _             | _    | _    | _    | _    | _     | _    | _    |
| Bulgaria                            | _    | _    | _    | _    | _    | _    | _    | _    | _    | _    | _    | _    | _    | _    | _    | _    | _    | _    | _    | _    | 1    | 1    | 2             | 2    | 2    | 1    | 1    | 2     | 2    | 2    |

| Country of nationality Burkina Faso      | 2017 | 2010 |      |      |      |      |      |      |      |      |      |      |      |      |      |      |      |      |      |      |      |      |      |      |      |      |      |      |      |      |
|--|------|------|------|------|------|------|------|------|------|------|------|------|------|------|------|------|------|------|------|------|------|------|------|------|------|------|------|------|------|------|
| Burkina Faso                             |      | 2018 | 2019 | 2020 | 2021 | 2017 | 2018 | 2019 | 2020 | 2021 | 2017 | 2018 | 2019 | 2020 | 2021 | 2017 | 2018 | 2019 | 2020 | 2021 | 2017 | 2018 | 2019 | 2020 | 2021 | 2017 | 2018 | 2019 | 2020 | 2021 |
|  | _    | _    | _    | _    | _    | _    | _    | _    | _    | _    | _    | _    | _    | _    | _    | _    | _    | _    | _    | _    | _    | _    | _    | _    | _    | _    | _    | _    | _    | _    |
| Burundi                                  | _    | _    | _    | _    | _    | _    | _    | _    | _    | _    | _    | _    | _    | _    | _    | 1    | 1    | 1    | _    | _    | _    | _    | _    | _    | 1    | 1    | 1    | 1    | _    | 1    |
| Cabo Verde                               | _    | _    | _    | _    | _    | _    | _    | _    | 1    | 1    | _    | _    | _    | _    | _    | _    | _    | _    | _    | _    | _    | _    | _    | _    | _    | _    | _    | _    | 1    | 1    |
| Cambodia                                 | _    | _    | _    | _    | _    | _    | _    | _    | _    | _    | _    | _    | _    | _    | _    | _    | _    | _    | _    | _    | _    | _    | _    | _    | _    | _    | _    | _    | _    | _    |
| Cameroon                                 | _    | _    | _    | _    | _    | 1    | 1    | 1    | 1    | 1    | _    | _    | _    | _    | _    | 1    | _    | _    | _    | _    | 1    | 1    | 1    | 2    | 2    | 3    | 2    | 2    | 3    | 3    |
| Canada                                   | _    | _    | _    | _    | _    | _    | _    | 1    | 1    | 1    | _    | _    | _    | _    | _    | 6    | 6    | 7    | 7    | 6    | 7    | 6    | 7    | 6    | 4    | 13   | 12   | 15   | 14   | 11   |
| Central African Republic                 | _    | _    | _    | _    | _    | _    | _    | _    | _    | _    | _    | _    | _    | _    | _    | _    | _    | _    | _    | _    | _    | _    | _    | _    | _    | _    | _    | _    | _    | _    |
| Chad                                     | _    | _    | _    | _    | _    | _    | _    | _    | _    | _    | _    | _    | _    | _    | _    | _    | _    | _    | _    | _    | _    | _    | _    | _    | _    | _    | _    | _    | _    | _    |
| Chile                                    | _    | _    | _    | _    | _    | _    | 1    | 1    | 1    | 1    | 1    | 1    | _    | _    | _    | _    | _    | _    | _    | _    | 2    | 2    | 2    | 3    | 4    | 3    | 4    | 3    | 4    | 5    |
| China                                    | _    | _    | _    | _    | _    | 1    | 1    | 1    | 1    | 1    | _    | _    | _    | _    | _    | 4    | 5    | 5    | 4    | 4    | 6    | 7    | 8    | 8    | 8    | 11   | 13   | 14   | 13   | 13   |
| Colombia                                 | _    | _    | _    | _    | _    | _    | _    | _    | _    | _    | 1    | 1    | 1    | 1    | 1    | _    | _    | _    | _    | _    | _    | _    | _    | _    | 1    | 1    | 1    | 1    | 1    | 2    |
| Comoros                                  | _    | _    | _    | _    | _    | _    | _    | _    | _    | _    | _    | _    | _    | _    | _    | _    | _    | _    | _    | _    | _    | _    | _    | _    | _    | _    | _    | _    | _    | _    |
| Congo                                    | _    | _    | _    | _    | _    | _    | _    | _    | _    | _    | _    | _    | _    | _    | _    | _    | _    | _    | _    | _    | _    | _    | _    | _    | _    | _    | _    | _    | _    |      |
| Costa Rica                               | _    | _    | _    | _    | _    | _    | _    | _    | _    | 1    | _    | _    | _    | _    | _    | _    | _    | _    | _    | _    | _    | _    | _    | _    | _    | _    | _    | _    | _    | 1    |
| Côte d'Ivoire                            | _    | _    | _    | _    | _    | _    | _    | _    | _    | _    | _    | _    | _    | _    | _    | _    | _    | _    | _    | _    | _    | _    | _    | _    | _    | _    | _    | _    | _    | _    |
| Croatia                                  | _    | _    | _    | _    | _    | _    | _    | _    | _    | _    | _    | _    | _    | _    | _    | _    | _    | _    | _    | _    | 2    | 2    | 2    | 2    | 1    | 2    | 2    | 2    | 2    | 1    |
| Cuba                                     | _    | _    | _    | _    | _    | _    | _    | _    | _    | _    | _    | _    | _    | _    | _    | 1    | 1    | 1    | 1    | 1    | _    | _    | _    | _    | _    | 1    | 1    | 1    | 1    | 1    |
| Cyprus                                   | _    | _    | _    | _    | _    | _    | _    | _    | _    | _    | _    | _    | _    | _    | _    | _    | _    | _    | _    | _    | _    | _    | _    | _    | _    | _    | _    | _    | _    |      |
| Czechia                                  | _    | _    | _    | _    | _    | _    | _    | _    | _    | _    | _    | _    | _    | _    | _    | _    | _    | _    | _    | 1    | 2    | 2    | 1    | 1    | 1    | 2    | 2    | 1    | 1    | 2    |
| Democratic People's<br>Republic of Korea | _    | _    | _    | _    | _    | _    | _    | _    | _    | _    | _    | _    | _    | _    | _    | _    | _    | _    | _    | _    | _    | _    | _    | _    | _    | _    | _    | _    | _    | _    |
| Democratic Republic of the Congo         | _    | _    | _    | _    | _    | _    | _    | _    | _    | _    | _    | _    | _    | _    | _    | _    | _    | _    | _    | _    | _    | _    | _    | _    | _    | _    | _    | _    | _    | _    |
| Denmark                                  | _    | _    | _    | _    | _    | 1    | 1    | 1    | 1    | 1    | _    | _    | _    | _    | _    | 2    | 1    | 1    | 1    | 1    | 1    | _    | 2    | 2    | 1    | 4    | 2    | 4    | 4    | 3    |
| Djibouti                                 | _    | _    | _    | _    | _    | _    | _    | _    | _    | _    | _    | _    | _    | _    | _    | _    | _    | _    | _    | _    | 1    | 1    | 1    | 1    | 1    | 1    | 1    | 1    | 1    | 1    |
| Dominica                                 | _    | _    | _    | _    | _    | _    | _    | _    | _    | _    | _    | _    | _    | _    | _    | _    | _    | _    | _    | _    | _    | _    | _    | _    | _    | _    | _    | _    | _    | _    |
| Dominican Republic                       | _    | _    | _    | _    | _    | _    | _    | _    | _    | _    | _    | _    | _    | _    | _    | _    | _    | 1    | 1    | 1    | 1    | 1    | 1    | 1    | 1    | 1    | 1    | 2    | 2    | 2    |
| Ecuador                                  | _    | _    | _    | _    | _    | _    | _    | _    | _    | _    | _    | _    | _    | _    | _    | _    | _    | _    | _    | _    | 1    | 1    | 1    | 1    | 1    | 1    | 1    | 1    | 1    | 1    |
| Egypt                                    | _    | _    | _    | _    | _    | _    | _    | _    | 1    | 1    | _    | _    | _    | _    | _    | _    | _    | _    | _    | _    | 5    | 5    | 4    | 6    | 5    | 5    | 5    | 4    | 7    | 6    |
| El Salvador                              | _    | _    | _    | _    | _    | _    | _    | _    | _    | _    | _    | _    | _    | _    | _    | _    | _    | _    | _    | _    | 1    | 1    | _    | _    | 1    | 1    | 1    | _    | _    | 1    |
| Equatorial Guinea                        | _    | _    | _    | _    | _    | _    | _    | _    | _    | _    | _    | _    | _    | _    | _    | _    | _    | _    | _    | 1    | _    | _    | _    | _    | _    | _    | _    | _    | _    | 1    |

|                            |      |      | DSG  |      |      |      |      | USG  |      |      |      |      | ASG  |      |      |      |      | D-2  |      |      |      |      | $D\!\!-\!\!1$ |      |      |      |      | Total |      |      |
|----------------------------|------|------|------|------|------|------|------|------|------|------|------|------|------|------|------|------|------|------|------|------|------|------|---------------|------|------|------|------|-------|------|------|
| Country of nationality     | 2017 | 2018 | 2019 | 2020 | 2021 | 2017 | 2018 | 2019 | 2020 | 2021 | 2017 | 2018 | 2019 | 2020 | 2021 | 2017 | 2018 | 2019 | 2020 | 2021 | 2017 | 2018 | 2019          | 2020 | 2021 | 2017 | 2018 | 2019  | 2020 | 2021 |
| Eritrea                    | _    | _    | _    | _    | _    | _    | _    | _    | _    | _    | _    | _    | _    | _    | _    | _    | _    | _    | _    | _    | _    | _    | _             | _    | _    | _    | _    | _     | _    | _    |
| Estonia                    | _    | _    | _    | _    | _    | _    | _    | _    | _    | _    | _    | _    | _    | _    | _    | _    | _    | _    | _    | _    | _    | _    | _             | _    | _    | _    | _    | _     | _    | _    |
| Eswatini                   | _    | _    | _    | _    | _    | _    | _    | _    | _    | _    | _    | _    | _    | _    | _    | _    | _    | _    | _    | _    | _    | _    | _             | _    | _    | _    | _    | _     | _    | _    |
| Ethiopia                   | _    | _    | _    | _    | _    | 1    | _    | _    | _    | _    | 1    | 1    | _    | _    | _    | _    | _    | _    | _    | _    | _    | _    | _             | _    | _    | 2    | 1    | _     | _    | _    |
| Fiji                       | _    | _    | _    | _    | _    | _    | _    | _    | _    | _    | _    | _    | _    | _    | _    | _    | _    | _    | _    | _    | 2    | 3    | 3             | 3    | 3    | 2    | 3    | 3     | 3    | 3    |
| Finland                    | _    | _    | _    | _    | _    | _    | _    | _    | _    | _    | _    | _    | _    | _    | _    | 1    | 1    | 1    | 1    | 1    | 1    | 1    | 1             | 1    | 1    | 2    | 2    | 2     | 2    | 2    |
| France                     | _    | _    | _    | _    | _    | 1    | _    | 1    | 1    | 1    | _    | _    | _    | 1    | 1    | 5    | 5    | 6    | 5    | 5    | 8    | 8    | 10            | 9    | 9    | 14   | 13   | 17    | 16   | 16   |
| Gabon                      | _    | _    | _    | _    | _    | _    | _    | _    | _    | _    | _    | _    | _    | _    | _    | _    | _    | _    | _    | _    | _    | _    | _             | _    | _    | _    | _    | _     | _    | _    |
| Gambia                     | _    | _    | _    | _    | _    | _    | _    | _    | _    | _    | _    | _    | _    | _    | _    | _    | _    | _    | _    | 1    | _    | _    | _             | _    | _    | _    | _    | _     | _    | 1    |
| Georgia                    | _    | _    | _    | _    | _    | _    | _    | _    | _    | _    | _    | _    | _    | _    | _    | _    | _    | _    | _    | _    | 1    | 1    | 1             | 1    | 1    | 1    | 1    | 1     | 1    | 1    |
| Germany                    | _    | _    | _    | _    | _    | _    | _    | _    | _    | _    | 1    | 1    | 1    | _    | _    | 3    | 3    | 4    | 4    | 6    | 11   | 12   | 13            | 14   | 13   | 15   | 16   | 18    | 18   | 19   |
| Ghana                      | _    | _    | _    | _    | _    | _    | 1    | 1    | 1    | 1    | _    | _    | _    | _    | 1    | 3    | 3    | 3    | 3    | 3    | 2    | 2    | 2             | 2    | 1    | 5    | 6    | 6     | 6    | 6    |
| Greece                     | _    | _    | _    | _    | _    | _    | _    | _    | _    | _    | _    | _    | _    | _    | _    | _    | _    | _    | _    | _    | 2    | 2    | 2             | 2    | 1    | 2    | 2    | 2     | 2    | 1    |
| Grenada                    | _    | _    | _    | _    | _    | _    | _    | _    | _    | _    | _    | _    | _    | _    | _    | _    | _    | _    | _    | _    | _    | _    | _             | _    | _    | _    | _    | _     | _    | _    |
| Guatemala                  | _    | _    | _    | _    | _    | _    | _    | _    | _    | _    | _    | _    | _    | _    | _    | _    | _    | _    | _    | _    | 1    | 1    | 1             | 1    | 1    | 1    | 1    | 1     | 1    | 1    |
| Guinea                     | _    | _    | _    | _    | _    | _    | _    | _    | _    | _    | 1    | 1    | 1    | 1    | _    | _    | _    | _    | _    | _    | _    | _    | _             | 1    | 1    | 1    | 1    | 1     | 2    | 1    |
| Guinea-Bissau              | _    | _    | _    | _    | _    | _    | _    | _    | _    | _    | _    | _    | _    | _    | _    | _    | _    | _    | _    | _    | 2    | 2    | 2             | 2    | 2    | 2    | 2    | 2     | 2    | 2    |
| Guyana                     | _    | _    | _    | _    | _    | 1    | 1    | 1    | 1    | 1    | _    | _    | _    | _    | _    | _    | _    | _    | _    | _    | 1    | 1    | 1             | 1    | 1    | 2    | 2    | 2     | 2    | 2    |
| Haiti                      | _    | _    | _    | _    | _    | _    | _    | _    | _    | _    | _    | _    | _    | _    | _    | _    | _    | _    | _    | _    | 1    | 1    | 1             | 1    | _    | 1    | 1    | 1     | 1    | _    |
| Honduras                   | _    | _    | _    | _    | _    | _    | _    | _    | _    | _    | _    | _    | _    | _    | _    | _    | _    | _    | _    | _    | _    | _    | _             | _    | _    | _    | _    | _     | _    | _    |
| Hungary                    | _    | _    | _    | _    | _    | _    | _    | _    | _    | _    | _    | _    | _    | _    | _    | 1    | 1    | 1    | 1    | 1    | 1    | 1    | 1             | 1    | 1    | 2    | 2    | 2     | 2    | 2    |
| Iceland                    | _    | _    | _    | _    | _    | _    | _    | _    | _    | _    | _    | _    | _    | _    | _    | _    | _    | _    | _    | _    | _    | _    | _             | _    | _    | _    | _    | _     | _    | _    |
| India                      | _    | _    | _    | _    | _    | 1    | 1    | 1    | 1    | 1    | _    | 1    | 2    | 2    | 2    | 1    | _    | _    | _    | 1    | 10   | 10   | 12            | 11   | 9    | 12   | 12   | 15    | 14   | 13   |
| Indonesia                  | _    | _    | _    | _    | _    | _    | 1    | 1    | 1    | 1    | _    | _    | _    | _    | _    | _    | _    | _    | _    | _    | _    | _    | _             | _    | _    | _    | 1    | 1     | 1    | 1    |
| Iran (Islamic Republic of) | _    | _    | _    | _    | _    | _    | _    | _    | _    | _    | _    | _    | _    | _    | _    | 1    | 1    | 1    | 1    | 1    | _    | _    | _             | _    | _    | 1    | 1    | 1     | 1    | 1    |
| Iraq                       | _    | _    | _    | _    | _    | 1    | _    | _    | _    | _    | _    | _    | _    | _    | _    | _    | _    | _    | _    | _    | _    | _    | _             | _    | _    | 1    | _    | _     | _    | _    |
| Ireland                    | _    | _    | _    | _    | _    | _    | _    | _    | _    | _    | _    | 1    | 1    | 1    | _    | 2    | 2    | 1    | 1    | 2    | 4    | 4    | 5             | 5    | 3    | 6    | 7    | 7     | 7    | 5    |
| Israel                     | _    | _    | _    | _    | _    | _    | _    | _    | _    | _    | _    | _    | _    | _    | _    | 1    | 1    | 1    | _    | _    | _    | _    | 1             | 1    | 1    | 1    | 1    | 2     | 1    | 1    |
| Italy                      | _    | _    | _    | _    | _    | _    | _    | _    | _    | _    | _    | _    | 1    | 1    | 1    | 2    | 3    | 3    | 3    | 3    | 11   | 10   | 14            | 14   | 13   | 13   | 13   | 18    | 18   | 17   |
| Jamaica                    | _    | _    | _    | _    | _    | _    | _    | _    | _    | 1    | _    | _    | _    | _    | _    | 2    | 3    | 3    | 2    | 2    | 1    | 1    | 2             | 2    | 2    | 3    | 4    | 5     | 4    | 5    |
| Japan                      | _    | _    | _    | _    | _    | 1    | 1    | 1    | 1    | 1    | _    | _    | _    | _    | _    | 1    | 2    | 2    | 2    | 3    | 8    | 7    | 7             | 8    | 7    | 10   | 10   | 10    | 11   | 11   |

|                                     |      |      | DSG  |      |      |      |      | USG  |      |      |      |      | ASG  |      |      |      |      | D-2  |      |      |      |      | $D\!\!-\!\!1$ |        |      |      | 1      | Total |        |      |
|-------------------------------------|------|------|------|------|------|------|------|------|------|------|------|------|------|------|------|------|------|------|------|------|------|------|---------------|--------|------|------|--------|-------|--------|------|
| Country of nationality              | 2017 | 2018 | 2019 | 2020 | 2021 | 2017 | 2018 | 2019 | 2020 | 2021 | 2017 | 2018 | 2019 | 2020 | 2021 | 2017 | 2018 | 2019 | 2020 | 2021 | 2017 | 2018 | 2019          | 2020 . | 2021 | 2017 | 2018 2 | 019   | 2020 2 | 2021 |
| Jordan                              | _    | _    | _    | _    | _    | 1    | _    | _    | _    | _    | _    | _    | _    | 1    | 1    | _    | _    | _    | _    | _    | 3    | 3    | 3             | 3      | 3    | 4    | 3      | 3     | 4      | 4    |
| Kazakhstan                          | _    | _    | _    | _    | _    | _    | _    | _    | _    | _    | _    | _    | _    | _    | _    | _    | _    | _    | _    | _    | _    | _    | _             | _      | _    | _    | _      | _     | _      | _    |
| Kenya                               | _    | _    | _    | _    | _    | 1    | 1    | 1    | 1    | _    | 1    | 1    | 1    | 1    | _    | _    | _    | _    | _    | 2    | 2    | 3    | 3             | 4      | 2    | 4    | 5      | 5     | 6      | 4    |
| Kiribati                            | _    | _    | _    | _    | _    | _    | _    | _    | _    | _    | _    | _    | _    | _    | _    | _    | _    | _    | _    | _    | _    | _    | _             | _      | _    | _    | _      | _     | _      | _    |
| Kuwait                              | _    | _    | _    | _    | _    | _    | _    | 1    | 1    | 1    | _    | _    | _    | _    | _    | _    | _    | _    | _    | _    | _    | _    | _             | _      | _    | _    | -1     | 1     | 1      |      |
| Kyrgyzstan                          | _    | _    | _    | _    | _    | _    | _    | _    | _    | _    | _    | _    | _    | _    | _    | _    | _    | _    | _    | _    | _    | _    | _             | _      | _    | _    | _      | _     | _      | _    |
| Lao People's Democratic<br>Republic | _    | _    | _    | _    | _    | _    | _    | _    | _    | _    | _    | _    | _    | _    | _    | _    | _    | _    | _    | _    | _    | _    | _             | _      | _    | _    | _      | _     | _      | _    |
| Latvia                              | _    | _    | _    | _    | _    | _    | _    | _    | _    | _    | _    | _    | _    | 1    | 1    | _    | _    | _    | _    | _    | _    | _    | _             | _      | _    | _    | _      | _     | 1      | 1    |
| Lebanon                             | _    | _    | _    | _    | _    | _    | _    | _    | _    | _    | _    | _    | _    | _    | _    | _    | _    | _    | _    | _    | 1    | 1    | 1             | 1      | _    | 1    | 1      | 1     | 1      | _    |
| Lesotho                             | _    | _    | _    | _    | _    | _    | _    | _    | _    | _    | _    | _    | _    | _    | _    | _    | _    | _    | _    | _    | _    | _    | _             | _      | _    | _    | _      | _     | _      | _    |
| Liberia                             | _    | _    | _    | _    | _    | _    | _    | _    | _    | _    | _    | _    | _    | _    | _    | _    | _    | _    | _    | _    | 1    | 1    | 1             | 1      | 1    | 1    | 1      | 1     | 1      | 1    |
| Libya                               | _    | _    | _    | _    | _    | _    | _    | _    | _    | _    | _    | _    | _    | _    | _    | _    | _    | _    | _    | _    | _    | _    | _             | _      | _    | _    | _      | _     | _      | _    |
| Liechtenstein                       | _    | _    | _    | _    | _    | _    | _    | _    | _    | _    | _    | _    | _    | _    | _    | _    | _    | _    | _    | _    | _    | _    | _             | _      | _    | _    | _      | _     | _      | _    |
| Lithuania                           | _    | _    | _    | _    | _    | _    | _    | _    | _    | _    | _    | _    | _    | _    | _    | _    | _    | _    | _    | _    | _    | _    | _             | _      | _    | _    | _      | _     | _      | _    |
| Luxembourg                          | _    | _    | _    | _    | _    | _    | _    | _    | _    | _    | _    | _    | _    | _    | _    | _    | _    | _    | _    | _    | _    | _    | _             | _      | _    | _    | _      | _     | _      | _    |
| Madagascar                          | _    | _    | _    | _    | _    | _    | _    | _    | _    | _    | _    | _    | _    | _    | _    | _    | _    | _    | _    | _    | _    | _    | _             | _      | _    | _    | _      | _     | _      | _    |
| Malawi                              | _    | _    | _    | _    | _    | _    | _    | _    | _    | _    | _    | _    | _    | _    | _    | _    | _    | _    | _    | _    | _    | _    | _             | _      | _    | _    | _      | _     | _      | _    |
| Malaysia                            | _    | _    | _    | _    | _    | _    | 1    | 1    | 1    | 1    | _    | _    | _    | _    | _    | _    | _    | _    | _    | _    | _    | _    | _             | _      | _    | _    | 1      | 1     | 1      | 1    |
| Maldives                            | _    | _    | _    | _    | _    | _    | _    | _    | _    | _    | _    | _    | _    | _    | _    | _    | _    | _    | _    | _    | _    | _    | _             | _      | _    | _    | _      | _     | _      | _    |
| Mali                                | _    | _    | _    | _    | _    | _    | _    | _    | _    | _    | _    | _    | _    | _    | _    | _    | _    | _    | _    | _    | _    | _    | _             | _      | _    | _    | _      | _     | _      | _    |
| Malta                               | _    | _    | _    | _    | _    | _    | _    | _    | _    | _    | _    | _    | _    | _    | _    | _    | _    | _    | _    | _    | _    | _    | _             | _      | _    | _    | _      | _     | _      | _    |
| Marshall Islands                    | _    | _    | _    | _    | _    | _    | _    | _    | _    | _    | _    | _    | _    | _    | _    | _    | _    | _    | _    | _    | _    | _    | _             | _      | _    | _    | _      | _     | _      | _    |
| Mauritania                          | _    | _    | _    | _    | _    | _    | _    | _    | _    | _    | _    | _    | _    | _    | _    | _    | _    | _    | _    | _    | 1    | 1    | 1             | 1      | 1    | 1    | 1      | 1     | 1      | 1    |
| Mauritius                           | _    | _    | _    | _    | _    | 1    | 1    | 1    | 1    | 1    | _    | _    | _    | _    | _    | _    | _    | _    | _    | _    | _    | _    | _             | _      | 1    | 1    | 1      | 1     | 1      | 2    |
| Mexico                              | _    | _    | _    | _    | _    | 1    | 1    | 1    | 1    | 1    | _    | _    | _    | _    | _    | _    | _    | 1    | 1    | 1    | 2    | 2    | 3             | 3      | 3    | 3    | 3      | 5     | 5      | 5    |
| Micronesia (Federated<br>States of) | _    | _    | _    | _    | _    | _    | _    | _    | _    | _    | _    | _    | _    | _    | _    | _    | _    | _    | _    | _    | _    | _    | _             | _      | _    | _    | _      | _     | _      | _    |
| Monaco                              | _    | _    | _    | _    | _    | _    | _    | _    | _    | _    | _    | _    | _    | _    | _    | _    | _    | _    | _    | _    | _    | _    | _             | _      | _    | _    | _      | _     | _      | _    |
| Mongolia                            | _    | _    | _    | _    | _    | _    | _    | _    | _    | _    | _    | _    | _    | _    | _    | _    | _    | _    | _    | _    | 1    | 1    | 2             | 2      | 2    | 1    | 1      | 2     | 2      | 2    |
| Montenegro                          | _    | _    | _    | _    | _    | _    | _    | _    | _    | _    | _    | _    | _    | _    | _    | _    | _    | _    | _    | _    | _    | _    | _             | _      | _    | _    | _      | _     | _      | _    |

|                        |      |      | DSG  |      |      |      |      | USG  | ;    |      |      |      | ASG  |      |      |      |      | D-2  |      |      |      |      | D–1  |      |      |      |      | Total |      |      |
|------------------------|------|------|------|------|------|------|------|------|------|------|------|------|------|------|------|------|------|------|------|------|------|------|------|------|------|------|------|-------|------|------|
| Country of nationality | 2017 | 2018 | 2019 | 2020 | 2021 | 2017 | 2018 | 2019 | 2020 | 2021 | 2017 | 2018 | 2019 | 2020 | 2021 | 2017 | 2018 | 2019 | 2020 | 2021 | 2017 | 2018 | 2019 | 2020 | 2021 | 2017 | 2018 | 2019  | 2020 | 2021 |
| Morocco                | _    | _    | _    | _    | _    | _    | _    | _    | _    | _    | _    | _    | 1    | 1    | 1    | _    | _    | _    | _    | _    | _    | _    | _    | _    | 1    | _    | _    | 1     | 1    | 2    |
| Mozambique             | _    | _    | _    | _    | _    | _    | _    | _    | _    | _    | _    | _    | _    | _    | 1    | _    | _    | _    | _    | 1    | 1    | 1    | 1    | 1    | _    | 1    | 1    | 1     | 1    | 2    |
| Myanmar                | _    | _    | _    | _    | _    | _    | _    | _    | _    | _    | _    | _    | _    | _    | _    | _    | _    | _    | _    | _    | _    | _    | _    | _    | _    | _    | _    | _     | _    | _    |
| Namibia                | _    | _    | _    | _    | _    | _    | 1    | 1    | _    | _    | _    | _    | _    | _    | _    | _    | _    | _    | _    | _    | 1    | 1    | 1    | 1    | 1    | 1    | 2    | 2     | 1    | 1    |
| Nauru                  | _    | _    | _    | _    | _    | _    | _    | _    | _    | _    | _    | _    | _    | _    | _    | _    | _    | _    | _    | _    | _    | _    | _    | _    | _    | _    | _    | _     | _    | _    |
| Nepal                  | _    | _    | _    | _    | _    | _    | _    | _    | _    | _    | _    | _    | _    | _    | _    | _    | _    | _    | _    | _    | _    | _    | _    | _    | _    | _    | _    | _     | _    | _    |
| Netherlands            | _    | _    | _    | _    | _    | _    | _    | _    | _    | _    | _    | _    | _    | _    | _    | 2    | 2    | 2    | 2    | 2    | 8    | 7    | 6    | 6    | 5    | 10   | 9    | 8     | 8    | 7    |
| New Zealand            | _    | _    | _    | _    | _    | 1    | 1    | _    | _    | _    | _    | _    | _    | _    | _    | _    | _    | _    | _    | _    | 2    | 2    | 1    | 1    | 1    | 3    | 3    | 1     | 1    | 1    |
| Nicaragua              | _    | _    | _    | _    | _    | _    | _    | _    | _    | _    | _    | _    | _    | _    | _    | _    | _    | _    | _    | _    | _    | _    | _    | _    | _    | _    | _    | _     | _    | _    |
| Niger                  | _    | _    | _    | _    | _    | _    | _    | _    | _    | _    | _    | _    | _    | _    | _    | _    | _    | _    | _    | _    | _    | _    | _    | _    | _    | _    | _    | _     | _    | _    |
| Nigeria                | _    | _    | _    | _    | 1    | 1    | 1    | 1    | 1    | _    | _    | _    | _    | _    | _    | _    | _    | _    | _    | _    | 2    | 2    | 2    | 2    | 2    | 3    | 3    | 3     | 3    | 3    |
| North Macedonia        | _    | _    | _    | _    | _    | _    | _    | _    | _    | _    | _    | _    | _    | _    | _    | _    | _    | _    | _    | _    | _    | _    | _    | _    | _    | _    | _    | _     | _    | _    |
| Norway                 | _    | _    | _    | _    | _    | 1    | _    | _    | _    | _    | _    | _    | _    | _    | _    | 1    | 1    | 1    | _    | _    | 1    | 1    | 1    | 1    | _    | 3    | 2    | 2     | 1    | _    |
| Oman                   | _    | _    | _    | _    | _    | _    | _    | _    | _    | _    | _    | _    | _    | _    | _    | _    | _    | _    | _    | _    | _    | _    | _    | _    | _    | _    | _    | _     | _    | _    |
| Pakistan               | _    | _    | _    | _    | _    | 1    | _    | _    | _    | _    | _    | _    | _    | _    | _    | 2    | 2    | 2    | 2    | 2    | 2    | 2    | 4    | 4    | 4    | 5    | 4    | 6     | 6    | 6    |
| Palau                  | _    | _    | _    | _    | _    | _    | _    | _    | _    | _    | _    | _    | _    | _    | _    | _    | _    | _    | _    | _    | _    | _    | _    | _    | _    | _    | _    | _     | _    | _    |
| Panama                 | _    | _    | _    | _    | _    | _    | _    | _    | _    | _    | _    | _    | _    | _    | _    | 1    | 1    | 1    | 1    | 1    | 1    | _    | _    | 1    | 1    | 2    | 1    | 1     | 2    | 2    |
| Papua New Guinea       | _    | _    | _    | _    | _    | _    | _    | _    | _    | _    | _    | _    | _    | _    | _    | _    | _    | _    | _    | _    | 1    | 1    | _    | _    | _    | 1    | 1    | _     | _    | _    |
| Paraguay               | _    | _    | _    | _    | _    | _    | _    | _    | _    | _    | _    | _    | _    | _    | _    | _    | _    | _    | _    | _    | _    | _    | _    | _    | _    | _    | _    | _     | _    | _    |
| Peru                   | _    | _    | _    | _    | _    | _    | _    | _    | _    | _    | _    | _    | _    | _    | _    | _    | _    | _    | _    | _    | _    | _    | _    | _    | 1    | _    | _    | _     | _    | 1    |
| Philippines            | _    | _    | _    | _    | _    | 1    | 1    | _    | _    | _    | _    | _    | _    | _    | _    | _    | _    | _    | _    | _    | 2    | 2    | 2    | 2    | 2    | 3    | 3    | 2     | 2    | 2    |
| Poland                 | _    | _    | _    | _    | _    | _    | _    | _    | _    | _    | _    | _    | _    | _    | _    | _    | _    | _    | _    | _    | 1    | _    | _    | _    | _    | 1    | _    | _     | _    | _    |
| Portugal               | _    | _    | _    | _    | _    | 1    | 1    | 1    | 1    | 1    | 1    | 1    | _    | _    | _    | _    | _    | _    | 1    | 1    | 2    | 2    | 2    | 1    | 1    | 4    | 4    | 3     | 3    | 3    |
| Qatar                  | _    | _    | _    | _    | _    | _    | _    | _    | _    | _    | _    | _    | _    | _    | _    | _    | _    | _    | _    | _    | _    | _    | _    | _    | _    | _    | _    | _     | _    | _    |
| Republic of Korea      | _    | _    | _    | _    | _    | _    | _    | _    | _    | _    | _    | _    | _    | _    | _    | 2    | 1    | 1    | 1    | _    | _    | _    | 1    | 1    | 2    | 2    | 1    | 2     | 2    | 2    |
| Republic of Moldova    | _    | _    | _    | _    | _    | _    | _    | _    | _    | _    | _    | _    | _    | _    | _    | _    | _    | _    | _    | _    | _    | _    | _    | _    | _    | _    | _    | _     | _    | _    |
| Romania                | _    | _    | _    | _    | _    | _    | _    | _    | _    | _    | _    | _    | _    | _    | _    | _    | _    | _    | _    | _    | 1    | 1    | 1    | 1    | 1    | 1    | 1    | 1     | 1    | 1    |
| Russian Federation     | _    | _    | _    | _    | _    | 2    | 2    | 3    | 2    | 2    | 1    | 1    | 1    | 1    | 1    | 2    | 2    | 1    | 1    | 2    | 5    | 4    | 5    | 5    | 7    | 10   | 9    | 10    | 9    | 12   |
| Rwanda                 | _    | _    | _    | _    | _    | _    | _    | _    | _    | _    | _    | _    | _    | _    | _    | _    | _    | _    | _    | _    | _    | _    | _    | _    | _    | _    | _    | _     | _    | _    |
| Saint Kitts and Nevis  | _    | _    | _    | _    | _    | _    | _    | _    | _    | _    | _    | _    | _    | _    | _    | _    | _    | _    | _    | 1    | 3    | 3    | 3    | 3    | 2    | 3    | 3    | 3     | 3    | 3    |
| Saint Lucia            | _    | _    | _    | _    | _    | _    | _    | _    | _    | _    | _    | _    | _    | _    | _    | _    | _    | _    | _    | _    | _    | _    | _    | _    | _    | _    | _    | _     | _    | _    |

|                                  |      |      | DSG  |      |      |      |      | USG  |      |      |      |      | ASG  |      |      |      |      | D-2  |      |      |      |      | D–1  |      |      |      |      | Total |      |      |
|----------------------------------|------|------|------|------|------|------|------|------|------|------|------|------|------|------|------|------|------|------|------|------|------|------|------|------|------|------|------|-------|------|------|
| Country of nationality           | 2017 | 2018 | 2019 | 2020 | 2021 | 2017 | 2018 | 2019 | 2020 | 2021 | 2017 | 2018 | 2019 | 2020 | 2021 | 2017 | 2018 | 2019 | 2020 | 2021 | 2017 | 2018 | 2019 | 2020 | 2021 | 2017 | 2018 | 2019  | 2020 | 2021 |
| Saint Vincent and the Grenadines | _    | _    | _    | _    | _    | _    | _    | _    | _    | _    | _    | _    | _    | _    | _    | _    | _    | _    | _    | _    | _    | _    | _    | _    | _    | _    | _    | _     | _    | _    |
| Samoa                            | _    | -    | -    | _    | -    | -    | _    | _    | _    | -    | -    | _    | _    | _    | _    | _    | _    | _    | _    | _    | 1    | 1    | 1    | 1    | 1    | 1    | 1    | 1     | 1    | 1    |
| San Marino                       | _    | _    | _    | _    | _    | _    | _    | _    | _    | _    | _    | _    | _    | _    | _    | _    | _    | _    | _    | _    | _    | _    | _    | _    | _    | _    | _    | _     | _    | -    |
| Sao Tome and Principe            | _    | -    | -    | _    | -    | -    | _    | _    | _    | -    | -    | _    | _    | _    | _    | _    | _    | _    | _    | _    | _    | _    | -    | _    | -    | _    | -    | -     | _    | -    |
| Saudi Arabia                     | _    | _    | _    | _    | _    | _    | _    | _    | _    | _    | _    | _    | _    | _    | _    | _    | _    | _    | _    | _    | _    | _    | _    | _    | _    | _    | _    | _     | _    | _    |
| Senegal                          | _    | _    | _    | _    | _    | _    | _    | 1    | 1    | 1    | _    | _    | _    | _    | _    | _    | _    | _    | _    | _    | _    | _    | _    | 1    | 1    | _    | _    | 1     | 2    | 2    |
| Serbia                           | _    | _    | _    | _    | _    | _    | _    | _    | _    | _    | _    | _    | _    | _    | _    | _    | _    | _    | _    | _    | 1    | 1    | 1    | 1    | 1    | 1    | 1    | 1     | 1    | 1    |
| Seychelles                       | _    | _    | _    | _    | _    | _    | _    | _    | _    | _    | _    | _    | _    | _    | _    | _    | _    | _    | _    | _    | _    | _    | _    | 1    | 1    | _    | _    | _     | 1    | 1    |
| Sierra Leone                     | _    | _    | _    | _    | _    | _    | _    | _    | 1    | 1    | _    | _    | _    | _    | _    | _    | _    | _    | _    | _    | _    | _    | _    | _    | _    | _    | _    | _     | 1    | 1    |
| Singapore                        | _    | _    | _    | _    | _    | _    | _    | _    | _    | _    | _    | _    | _    | _    | _    | 2    | 2    | 2    | 2    | 2    | 1    | 1    | 1    | 1    | 1    | 3    | 3    | 3     | 3    | 3    |
| Slovakia                         | _    | _    | _    | _    | _    | 1    | 1    | 1    | 1    | 1    | 1    | 1    | 1    | 1    | 1    | _    | _    | _    | _    | _    | 1    | 1    | 1    | 1    | 1    | 3    | 3    | 3     | 3    | 3    |
| Slovenia                         | _    | _    | _    | _    | _    | _    | _    | _    | _    | _    | _    | _    | _    | _    | _    | _    | _    | _    | _    | _    | _    | _    | _    | _    | _    | _    | _    | _     | _    | -    |
| Solomon Islands                  | _    | _    | _    | _    | _    | _    | _    | _    | _    | _    | _    | _    | _    | _    | _    | _    | _    | _    | _    | _    | _    | _    | _    | _    | _    | _    | _    | _     | _    | _    |
| Somalia                          | _    | _    | _    | _    | _    | _    | _    | _    | _    | _    | _    | _    | _    | _    | _    | _    | _    | _    | _    | _    | _    | _    | _    | _    | _    | _    | _    | _     | _    | _    |
| South Africa                     | _    | _    | _    | _    | _    | 1    | _    | _    | _    | _    | _    | _    | _    | _    | _    | 3    | 3    | 3    | 3    | 3    | 1    | 1    | 1    | 2    | 3    | 5    | 4    | 4     | 5    | 6    |
| South Sudan                      | _    | _    | _    | _    | _    | _    | _    | _    | _    | _    | _    | _    | _    | _    | _    | _    | _    | _    | _    | _    | 1    | 1    | 1    | 1    | 1    | 1    | 1    | 1     | 1    | 1    |
| Spain                            | _    | _    | _    | _    | _    | 1    | _    | _    | _    | _    | _    | _    | _    | _    | _    | 1    | 1    | 1    | _    | _    | 5    | 5    | 6    | 5    | 7    | 7    | 6    | 7     | 5    | 7    |
| Sri Lanka                        | _    | _    | _    | _    | _    | _    | _    | _    | _    | _    | _    | _    | _    | _    | _    | _    | 1    | 1    | 1    | 1    | _    | _    | 1    | 1    | 1    | _    | 1    | 2     | 2    | 2    |
| Sudan                            | _    | _    | _    | _    | _    | _    | _    | _    | _    | _    | _    | _    | _    | _    | _    | 1    | 1    | _    | _    | _    | 1    | 1    | 1    | 1    | 1    | 2    | 2    | 1     | 1    | 1    |
| Suriname                         | _    | _    | _    | _    | _    | _    | _    | _    | _    | _    | _    | _    | _    | _    | _    | 1    | 1    | 1    | 1    | 1    | _    | _    | _    | _    | _    | 1    | 1    | 1     | 1    | 1    |
| Sweden                           | _    | _    | _    | _    | _    | _    | _    | _    | _    | _    | _    | _    | _    | _    | _    | _    | _    | _    | _    | _    | 2    | 1    | 1    | 1    | 1    | 2    | 1    | 1     | 1    | 1    |
| Switzerland                      | _    | _    | _    | _    | _    | _    | _    | _    | _    | _    | _    | _    | _    | _    | _    | _    | _    | _    | _    | _    | 1    | _    | _    | _    | _    | 1    | _    | _     | _    | _    |
| Syrian Arab Republic             | _    | _    | _    | _    | _    | _    | _    | _    | _    | _    | _    | _    | _    | _    | _    | _    | _    | _    | _    | _    | 1    | _    | 1    | 1    | 1    | 1    | _    | 1     | 1    | 1    |
| Tajikistan                       | _    | _    | _    | _    | _    | _    | _    | _    | _    | _    | _    | _    | _    | _    | _    | _    | _    | _    | _    | _    | _    | _    | _    | _    | _    | _    | _    | _     | _    | _    |
| Thailand                         | _    | _    | _    | _    | _    | _    | _    | _    | _    | _    | _    | _    | _    | _    | _    | 1    | 1    | 1    | 1    | 1    | _    | _    | _    | _    | _    | 1    | 1    | 1     | 1    | 1    |
| Timor-Leste                      | _    | _    | _    | _    | _    | _    | _    | _    | _    | _    | _    | _    | _    | _    | _    | _    | _    | _    | _    | _    | _    | _    | _    | _    | _    | _    | _    | _     | _    | _    |
| Togo                             | _    | _    | _    | _    | _    | _    | _    | _    | _    | _    | _    | _    | _    | _    | _    | _    | _    | _    | _    | _    | _    | _    | _    | _    | _    | _    | _    | _     | _    | _    |
| Tonga                            | _    | _    | _    | _    | _    | 1    | 1    | 1    | 1    | _    | _    | _    | _    | _    | _    | _    | _    | _    | _    | _    | _    | _    | _    | _    | _    | 1    | 1    | 1     | 1    | _    |
| Trinidad and Tobago              | _    | _    | _    | _    | _    | _    | _    | _    | _    | _    | 1    | 1    | 1    | 1    | 1    | _    | _    | _    | _    | _    | 3    | 3    | 3    | 3    | 1    | 4    | 4    | 4     | 4    | 2    |
| Tunisia                          |      | _    | _    | _    | _    | _    | _    | _    | _    | _    | _    | _    | 1    | 1    | 1    | _    | _    | _    | _    | _    | 1    | 1    | 1    | _    | _    | 1    | 1    | 2     | 1    | 1    |

|  |      |      | DSG  |      |      |      |      | USG  |      |      |      |      | ASG  |      |      |      |      | D-2  |      |      |      |      | D–1  |      |      |      |      | Total |      |      |
|--|------|------|------|------|------|------|------|------|------|------|------|------|------|------|------|------|------|------|------|------|------|------|------|------|------|------|------|-------|------|------|
| Country of nationality                                     | 2017 | 2018 | 2019 | 2020 | 2021 | 2017 | 2018 | 2019 | 2020 | 2021 | 2017 | 2018 | 2019 | 2020 | 2021 | 2017 | 2018 | 2019 | 2020 | 2021 | 2017 | 2018 | 2019 | 2020 | 2021 | 2017 | 2018 | 2019  | 2020 | 2021 |
| Türkiye  | _    | _    | _    | _    | _    | _    | -    | _    | _    | -    | _    | _    | _    | _    | _    | 1    | 1    | 1    | 1    | _    | _    | _    | _    | _    | _    | 1    | 1    | 1     | 1    | _    |
| Turkmenistan   | _    | _    | _    | _    | _    | _    | _    | _    | _    | _    | _    | _    | _    | _    | _    | _    | _    | _    | _    | _    | _    | _    | _    | _    | _    | _    | _    | _     | _    | _    |
| Tuvalu   | _    | _    | _    | _    | -    | _    | _    | -    | _    | _    | _    | _    | _    | -    | _    | _    | _    | -    | _    | _    | _    | _    | -    | _    | _    | _    | _    | -     | _    | _    |
| Uganda   | _    | _    | _    | _    | _    | _    | _    | _    | _    | _    | _    | _    | _    | _    | _    | _    | _    | _    | _    | _    | 2    | 2    | 2    | 2    | 2    | 2    | 2    | 2     | 2    | 2    |
| Ukraine  | _    | _    | _    | _    | _    | _    | _    | _    | _    | _    | _    | _    | _    | _    | _    | 1    | 1    | _    | _    | _    | 2    | 2    | 2    | 2    | 3    | 3    | 3    | 2     | 2    | 3    |
| United Arab Emirates                                       | _    | _    | _    | _    | _    | _    | _    | _    | _    | _    | _    | _    | _    | _    | _    | _    | _    | _    | _    | _    | _    | _    | _    | _    | _    | _    | _    | _     | _    | _    |
| United Kingdom of Great<br>Britain and Northern<br>Ireland | _    | _    | _    | _    | _    | 2    | 2    | 1    | 1    | 1    | 1    | 2    | 1    | 1    | 2    | 8    | 8    | 8    | 8    | 7    | 13   | 9    | 8    | 8    | 12   | 24   | 21   | 18    | 18   | 22   |
| United Republic of<br>Tanzania                             | _    | _    | _    | _    | _    | _    | _    | _    | _    | _    | _    | _    | _    | _    | _    | 1    | 1    | 1    | _    | _    | _    | _    | _    | _    | _    | 1    | 1    | 1     | _    | _    |
| United States of America                                   | _    | _    | _    | _    | _    | 1    | 1    | 2    | 2    | 2    | 4    | 4    | 5    | 4    | 5    | 6    | 10   | 10   | 9    | 7    | 28   | 27   | 26   | 28   | 27   | 39   | 42   | 43    | 43   | 41   |
| Uruguay  | _    | _    | _    | _    | _    | _    | _    | _    | _    | _    | 2    | 1    | 1    | 1    | _    | 1    | 1    | 1    | 1    | 1    | 2    | 2    | 1    | 1    | 2    | 5    | 4    | 3     | 3    | 3    |
| Uzbekistan   | _    | _    | _    | _    | _    | _    | _    | _    | _    | _    | _    | _    | _    | _    | _    | _    | _    | _    | _    | _    | _    | _    | _    | 1    | 1    | _    | _    | _     | 1    | 1    |
| Vanuatu  | _    | _    | _    | _    | _    | _    | _    | _    | _    | _    | _    | _    | _    | _    | _    | _    | _    | _    | _    | _    | _    | _    | _    | _    | _    | _    | _    | _     | _    | _    |
| Venezuela (Bolivarian<br>Republic of)                      | _    | _    | _    | _    | _    | _    | _    | _    | _    | _    | _    | _    | _    | _    | _    | 1    | 1    | 1    | 1    | 1    | _    | _    | _    | _    | _    | 1    | 1    | 1     | 1    | 1    |
| Viet Nam   | _    | _    | _    | _    | _    | _    | _    | _    | _    | _    | _    | _    | _    | _    | _    | _    | _    | _    | _    | _    | _    | _    | _    | _    | _    | _    | _    | _     | _    | _    |
| Yemen  | _    | _    | _    | _    | _    | _    | _    | _    | _    | _    | _    | _    | _    | _    | _    | _    | _    | _    | _    | _    | _    | _    | _    | _    | _    | _    | _    | _     | _    | _    |
| Zambia   | _    | _    | _    | _    | _    | _    | _    | _    | _    | _    | _    | _    | _    | _    | _    | _    | _    | _    | _    | _    | 1    | 1    | 1    | 1    | 1    | 1    | 1    | 1     | 1    | 1    |
| Zimbabwe   | _    | _    | _    | _    | _    | _    | _    | _    | _    | _    | 1    | _    | _    | _    | _    | _    | _    | _    | _    | _    | 1    | 1    | 1    | 2    | 1    | 2    | 1    | 1     | 2    | 1    |
| Total  | _    | -    | -    | _    | 1    | 31   | 28   | 31   | 32   | 31   | 22   | 24   | 25   | 25   | 24   | 83   | 87   | 87   | 78   | 85   | 232  | 219  | 235  | 245  | 233  | 368  | 358  | 378   | 380  | 374  |

Staff in the Professional category in posts with special language requirements by nationality, gender and grade, including appointments and separations, as at 31 December 2020 and 31 December 2021

(Population: 856)

|                        | As at 31 Decem | ber 2020 | P-    | -5   | P     | -4   | P-    | -3   | P-    | -2   | P     | .1   | Mover | nent sui | nmary |     | As a | t 31 Dec | ember 20 | )21 |       |
|------------------------|----------------|----------|-------|------|-------|------|-------|------|-------|------|-------|------|-------|----------|-------|-----|------|----------|----------|-----|-------|
| Country of nationality | Gender         | Total    | Appt. | Sep.     | Other | P-5 | P-4  | P-3      | P-2      | P-1 | Total |
| Afghanistan            | Women          | _        | _     | _    | _     | _    | _     | _    | _     | _    | _     | -    | _     | _        | _     | _   | _    | _        | _        | _   | _     |
|                        | Men            | _        | _     | _    | _     | _    | _     | _    | _     | _    | _     | _    | _     | _        | _     | _   | _    | _        | _        | _   | _     |
|                        | All            | _        | _     | _    | _     | _    | _     | _    | _     | _    | _     | _    | _     | _        | _     | _   | _    | _        | _        | _   | _     |
| Albania                | Women          | _        | _     | _    | _     | _    | _     | _    | _     | _    | _     | _    | _     | _        | _     | _   | _    | _        | _        |     | _     |
|                        | Men            | _        | _     | _    | _     | _    | _     | _    | _     | _    | _     | _    | _     | _        | _     | _   | _    | _        | _        | _   | _     |
|                        | All            | _        | _     | _    | _     | _    | _     | _    | _     | _    | _     | _    | _     | _        | _     | _   | _    | _        | _        | _   | _     |
| Algeria                | Women          | 2        | _     | _    | _     | _    | _     | _    | _     | _    | _     | _    | _     | _        | _     | _   | 1    | 1        | _        |     | 2     |
|                        | Men            | 1        | _     | _    | _     | _    | _     | _    | _     | _    | _     | _    | _     | _        | _     | _   | _    | 1        | _        | _   | 1     |
|                        | All            | 3        | _     | _    | _     | _    | _     | _    | _     | _    | _     | _    | _     | _        | _     | _   | 1    | 2        | _        | _   | 3     |
| Andorra                | Women          | _        | _     | _    | _     | _    | _     | _    | -     | _    | _     | _    | _     | _        | _     | _   | _    | _        | _        | _   | _     |
|                        | Men            | _        | _     | _    | _     | _    | _     | _    | _     | _    | _     | _    | _     | _        | _     | _   | _    | _        | _        | _   | _     |
|                        | A11            | _        | _     | _    | _     | _    | _     | _    | _     | _    | _     | _    | _     | _        | _     | _   | _    | _        | _        | _   | _     |
| Angola                 | Women          | _        | _     | _    | _     | _    | _     | _    | _     | _    | _     | _    | _     | _        | _     | _   | _    | _        | _        | _   | _     |
|                        | Men            | _        | _     | _    | _     | _    | _     | _    | -     | _    | _     | _    | _     | _        | _     | _   | _    | _        | _        | _   | _     |
|                        | A11            | _        | _     | _    | _     | _    | _     | _    | _     | _    | _     | _    | _     | _        | _     | _   | _    | _        | _        | _   | _     |
| Antigua and Barbuda    | Women          | -        | _     | -    | _     | -    | _     | -    | -     | -    | -     | _    | _     | -        | -     | _   | -    | _        | -        | _   | _     |
|                        | Men            | _        | _     | _    | _     | _    | _     | _    | _     | _    | _     | _    | _     | _        | _     | _   | _    | _        | _        | _   | _     |
|                        | All            | _        | _     | _    | _     | _    | _     | _    | _     | _    | _     | _    | _     | _        | _     | _   | _    | _        | -        | _   |       |
| Argentina              | Women          | 9        | -     | -    | -     | -    | 1     | _    | -     | -    | -     | _    | 1     | _        | -     | 2   | 4    | 4        | -        | _   | 10    |
|                        | Men            | 3        | _     | _    | _     | _    | _     | (1)  | _     | _    | _     | _    | _     | (1)      | _     | 1   | 1    | _        | _        | _   | 2     |
|                        | All            | 12       | _     | _    | _     | _    | 1     | (1)  | _     | _    | _     | _    | 1     | (1)      | _     | 3   | 5    | 4        | _        | _   | 12    |
| Armenia                | Women          | _        | _     | _    | _     | _    | _     | _    | _     | _    | _     | _    | _     | _        | _     | _   | _    | _        | _        | _   | _     |
|                        | Men            | _        | _     | _    | _     | _    | _     | _    | _     | _    | _     | _    | _     | _        | _     | _   | _    | _        | _        | _   | _     |
|                        | All            | _        | _     | _    | _     | _    | _     | _    | _     | _    | _     | _    | _     | _        | _     | _   | _    | _        | _        | _   | _     |

|                        | As at 31 Decem | ıber 2020 | P     | -5   | P-    | -4   | P-    | .3   | P-    | -2   | P-    | .1   | Mover | nent sui | nmary |     | As a | t 31 Dec | ember 20 | 921 |       |
|------------------------|----------------|-----------|-------|------|-------|------|-------|------|-------|------|-------|------|-------|----------|-------|-----|------|----------|----------|-----|-------|
| Country of nationality | Gender         | Total     | Appt. | Sep.     | Other | P-5 | P-4  | P-3      | P-2      | P-1 | Total |
| Australia              | Women          | 1         | _     | _    | _     | _    | _     | _    | _     | _    | _     | _    | _     | _        | _     | _   | 1    | _        | _        | _   | 1     |
|                        | Men            | 1         | _     | _    | _     | _    | _     | _    | _     | _    | _     | _    | _     | _        | _     | _   | 1    | _        | _        | _   | 1     |
|                        | All            | 2         | _     | _    | _     | _    | _     | _    | _     | _    | _     | _    | _     | _        | _     | _   | 2    | _        | _        | _   | 2     |
| Austria                | Women          | 3         | _     | _    | _     | (1)  | _     | _    | _     | _    | _     | _    | _     | (1)      | _     | _   | 1    | 1        | _        | _   | 2     |
|                        | Men            | 3         | _     | _    | _     | _    | _     | _    | _     | _    | _     | _    | _     | _        | _     | _   | 2    | 1        | _        | _   | 3     |
|                        | All            | 6         | _     | _    | _     | (1)  | _     | _    | _     | _    | _     | _    | _     | (1)      | _     | _   | 3    | 2        | _        | _   | 5     |
| Azerbaijan             | Women          | _         | _     | _    | _     | _    | _     | _    | _     | _    | _     | _    | _     | _        | _     | _   | _    | _        | _        | _   | _     |
|                        | Men            | _         | _     | _    | _     | _    | _     | _    | _     | _    | _     | _    | _     | _        | _     | _   | _    | _        | _        | _   | _     |
|                        | All            | _         | _     | _    | _     | _    | _     | _    | _     | _    | _     | _    | _     | _        | _     | _   | _    | _        | _        | _   | _     |
| Bahamas                | Women          | -         | _     | _    | _     | _    | _     | _    | _     | _    | _     | _    | _     | _        | _     | _   | _    | _        | _        | _   | _     |
|                        | Men            | _         | _     | _    | _     | _    | _     | _    | _     | _    | _     | _    | _     | _        | _     | _   | _    | _        | _        | _   | _     |
|                        | All            | _         | _     | _    | _     | _    | _     | _    | _     | _    | _     | _    | _     | _        | _     | _   | _    | _        | _        | _   | _     |
| Bahrain                | Women          | _         | _     | _    | _     | _    | _     | _    | _     | _    | _     | _    | _     | _        | _     | _   | _    | _        | _        | _   | _     |
|                        | Men            | _         | _     | _    | _     | _    | _     | _    | _     | _    | _     | _    | _     | _        | _     | _   | _    | _        | _        | _   | _     |
|                        | All            | _         | _     | _    | _     | _    | _     | _    | _     | _    | _     | _    | _     | _        | _     | _   | _    | _        | _        | _   | _     |
| Bangladesh             | Women          | -         | _     | _    | _     | _    | _     | _    | _     | _    | _     | _    | _     | _        | _     | _   | _    | _        | _        | _   | _     |
|                        | Men            | _         | _     | _    | _     | _    | _     | _    | _     | _    | _     | _    | _     | _        | _     | _   | _    | _        | _        | _   | _     |
|                        | All            | _         | _     | _    | _     | _    | _     | _    | _     | _    | _     | _    | _     | _        | _     | _   | _    | _        | _        | _   | _     |
| Barbados               | Women          | _         | _     | _    | _     | _    | _     | _    | _     | _    | _     | _    | _     | _        | _     | _   | _    | _        | _        | _   | _     |
|                        | Men            | _         | _     | _    | _     | _    | _     | _    | _     | _    | _     | _    | _     | _        | _     | _   | _    | _        | _        | _   | _     |
|                        | All            | _         | _     | _    | _     | _    | _     | _    | _     | _    | _     | _    | _     | _        | _     | _   | _    | _        | _        | _   | _     |
| Belarus                | Women          | 2         | _     | _    | _     | _    | _     | _    | _     | _    | _     | _    | _     | _        | _     | _   | 1    | 1        | _        | _   | 2     |
|                        | Men            | 2         | _     | _    | _     | _    | _     | _    | _     | _    | _     | _    | _     | _        | 2     | 2   | _    | 2        | _        | _   | 4     |
|                        | All            | 4         | _     | _    | _     | _    | _     | _    | _     | _    | _     | _    | _     | _        | 2     | 2   | 1    | 3        | _        | _   | 6     |
| Belgium                | Women          | 9         | _     | _    | _     | _    | 1     | _    | _     | _    | _     | _    | 1     | _        | _     | 3   | 6    | 1        | _        | _   | 10    |
|                        | Men            | 5         | _     | _    | _     | _    | 2     | _    | _     | _    | _     | _    | 2     | _        | (1)   | _   | _    | 6        | _        | _   | 6     |
|                        | All            | 14        | _     | _    | _     | _    | 3     | _    | _     | _    | _     | _    | 3     | _        | (1)   | 3   | 6    | 7        | _        | _   | 16    |
| Belize                 | Women          | _         | _     | _    | _     | _    | _     | _    | _     | _    | _     | _    | _     | _        |       | _   | _    | _        | _        | _   | _     |
|                        | Men            | _         | _     | _    | _     | _    | _     | _    | _     | _    | _     | _    | _     | _        | _     | _   | _    | _        | _        | _   | _     |
|                        | All            | _         | _     | _    | _     | _    | _     | _    | _     | _    | _     | _    | _     | _        | _     | _   | _    | _        | _        | _   | _     |

|                          | As at 31 Decem | ıber 2020 | P     | -5   | P-    | -4   | P-    | -3   | P     | -2   | P-    | -1   | Movei | nent sur | nmary |     | As a | ıt 31 Dec | ember 20 | 921 |       |
|--------------------------|----------------|-----------|-------|------|-------|------|-------|------|-------|------|-------|------|-------|----------|-------|-----|------|-----------|----------|-----|-------|
| Country of nationality   | Gender         | Total     | Appt. | Sep.     | Other | P-5 | P-4  | P-3       | P-2      | P-1 | Total |
| Cabo Verde               | Women          | _         | _     | _    | _     | _    | _     | _    | _     | _    | _     | _    | _     | _        | _     | _   | _    | _         | _        | _   | _     |
|                          | Men            | _         | _     | _    | _     | _    | _     | _    | _     | _    | _     | _    | _     | _        | _     | _   | _    | _         | _        | _   | _     |
|                          | All            | _         | _     | _    | _     | _    | _     | _    | _     | _    | _     | _    | _     | _        | _     | _   | _    | _         | _        | _   | _     |
| Cambodia                 | Women          | _         | _     | _    | _     | _    | _     | _    | _     | _    | _     | _    | _     | _        | _     | _   | _    | _         | _        | _   | _     |
|                          | Men            | _         | _     | _    | _     | _    | _     | _    | _     | _    | _     | _    | _     | _        | _     | _   | _    | _         | _        | _   | _     |
|                          | All            | _         | _     | _    | _     | _    | _     | _    | _     | _    | _     | _    | _     | _        | _     | _   | _    | _         | _        | _   | _     |
| Cameroon                 | Women          | 2         | _     | _    | _     | _    | _     | _    | _     | _    | _     | _    | _     | _        | _     | 1   | _    | 1         | _        | _   | 2     |
|                          | Men            | 2         | _     | _    | _     | _    | _     | _    | _     | _    | _     | _    | _     | _        | _     | 2   | _    | _         | _        | _   | 2     |
|                          | All            | 4         | _     | _    | _     | _    | _     | _    | _     | _    | _     | _    | _     | _        | _     | 3   | _    | 1         | _        | _   | 4     |
| Canada                   | Women          | 11        | _     | _    | _     | _    | _     | _    | _     | _    | _     | _    | _     | _        | _     | 2   | 5    | 4         | _        | _   | 11    |
|                          | Men            | 6         | _     | _    | _     | _    | _     | _    | _     | _    | _     | _    | _     | _        | _     | _   | 5    | 1         | _        | _   | 6     |
|                          | All            | 17        | _     | _    | _     | _    | _     | _    | _     | _    | _     | _    | _     | _        | _     | 2   | 10   | 5         | _        | _   | 17    |
| Central African Republic | Women          | _         | _     | _    | _     | _    | _     | _    | _     | _    | _     | _    | _     | _        | _     | _   | _    | _         | _        | _   | _     |
|                          | Men            | _         | _     | _    | _     | _    | _     | _    | _     | _    | _     | _    | _     | _        | _     | _   | _    | _         | _        | _   | _     |
|                          | All            | _         | _     | _    | _     | _    | _     | _    | _     | _    | _     | _    | _     | _        | _     | _   | _    | _         | _        | _   | _     |
| Chad                     | Women          | _         | _     | _    | _     | _    | _     | _    | _     | _    | _     | _    | _     | _        | _     | _   | _    | _         | _        | _   | _     |
|                          | Men            | _         | _     | _    | _     | _    | _     | _    | _     | _    | _     | _    | _     | _        | _     | _   | _    | _         | _        | _   | _     |
|                          | All            | _         | _     | _    | _     | _    | _     | _    | _     | _    | _     | _    | _     | _        | _     | _   | _    | _         | _        | _   | _     |
| Chile                    | Women          | _         | _     | _    | _     | _    | _     | _    | _     | _    | _     | _    | _     | _        | _     | _   | _    | _         | _        | _   | _     |
|                          | Men            | 1         | _     | _    | _     | _    | _     | (1)  | _     | _    | _     | _    | _     | (1)      | _     | _   | _    | _         | _        | _   | _     |
|                          | All            | 1         | _     | _    | _     | _    | _     | (1)  | _     | _    | _     | _    | _     | (1)      | _     | _   | _    | _         | _        | _   | _     |
| China                    | Women          | 69        | _     | _    | _     | _    | 2     | (1)  | _     | _    | _     | _    | 2     | (1)      | _     | 12  | 28   | 30        | _        | _   | 70    |
|                          | Men            | 65        | _     | (2)  | 1     | (1)  | 2     | _    | _     | _    | _     | _    | 3     | (3)      | (1)   | 17  | 32   | 15        | _        | _   | 64    |
|                          | All            | 134       | _     | (2)  | 1     | (1)  | 4     | (1)  | _     | _    | _     | _    | 5     | (4)      | (1)   | 29  | 60   | 45        | _        | _   | 134   |
| Colombia                 | Women          | 2         | _     | _    | _     | _    | _     | _    | _     | _    | _     | _    | _     | _        | _     | _   | 1    | 1         | _        | _   | 2     |
|                          | Men            | _         | _     | _    | _     | _    | _     | _    | _     | _    | _     | _    | _     | _        | _     | _   | _    | _         | _        | _   | _     |
|                          | All            | 2         | _     | _    | _     | _    | _     | _    | _     | _    | _     | _    | _     | _        | _     | _   | 1    | 1         | _        | _   | 2     |
| Comoros                  | Women          | _         | _     | _    | _     | _    | _     | _    | _     | _    | _     | _    | _     | _        | _     | _   | _    | _         | _        | _   | _     |
|                          | Men            | _         | _     | _    | _     | _    | _     | _    | _     | _    | _     | _    | _     | _        | _     | _   | _    | _         | _        | _   | _     |
|                          | All            | _         | _     | _    | _     | _    | _     | _    | _     | _    | _     | _    | _     | _        | _     | _   | _    | _         | _        | _   | _     |

|                                  | As at 31 Decem | ber 2020 | P-    | -5   | P     | -4   | P-    | -3   | P-    | -2   | P-    | -1   | Mover | nent sui | nmary |     | As a | t 31 Dec | ember 20 | 021 |       |
|----------------------------------|----------------|----------|-------|------|-------|------|-------|------|-------|------|-------|------|-------|----------|-------|-----|------|----------|----------|-----|-------|
| Country of nationality           | Gender         | Total    | Appt. | Sep.     | Other | P-5 | P-4  | P-3      | P-2      | P-1 | Total |
| Congo                            | Women          | _        | _     | _    | _     | _    | _     | _    | _     | _    | _     | _    | _     | _        | _     | _   | _    | _        | _        | _   | _     |
|                                  | Men            | _        | _     | _    | _     | _    | _     | _    | _     | _    | _     | _    | _     | _        | _     | _   | _    | _        | _        | _   | _     |
|                                  | All            | _        | _     | _    | _     | _    | _     | _    | _     | _    | _     | _    | _     | _        | _     | _   | _    | _        | _        | _   | _     |
| Costa Rica                       | Women          | _        | _     | _    | _     | _    | _     | _    | _     | _    | _     | _    | _     | _        | _     | _   | _    | _        | _        | _   | _     |
|                                  | Men            | _        | _     | _    | _     | _    | _     | _    | _     | _    | _     | _    | _     | _        | _     | _   | _    | _        | _        | _   |       |
|                                  | All            | _        | _     | _    | _     | _    | _     | _    | _     | _    | _     | _    | _     | _        | _     | _   | _    | _        | _        | _   | _     |
| Côte d'Ivoire                    | Women          | _        | _     | _    | _     | _    | _     | _    | _     | _    | _     | _    | _     | _        | _     | _   | _    | _        | _        | _   | _     |
|                                  | Men            | _        | _     | _    | _     | _    | _     | _    | _     | _    | _     | _    | _     | _        | _     | _   | _    | _        | _        | _   | _     |
|                                  | All            | _        | _     | _    | _     | _    | _     | _    | _     | _    | _     | _    | _     | _        | _     | _   | _    | _        | _        | _   | _     |
| Croatia                          | Women          | -        | _     | _    | _     | _    | _     | _    | _     | _    | _     | _    | _     | _        | _     | _   | _    | _        | _        | _   |       |
|                                  | Men            | _        | _     | _    | _     | _    | _     | _    | _     | _    | _     | _    | _     | _        | _     | _   | _    | _        | _        | _   | _     |
|                                  | All            | _        | _     | _    | _     | _    | _     | _    | _     | _    | _     | _    | _     | _        | _     | _   | _    | _        | _        | _   | _     |
| Cuba                             | Women          | 5        | _     | _    | _     | (2)  | _     | _    | _     | _    | _     | _    | _     | (2)      | _     | 1   | 1    | 1        | _        | _   | 3     |
|                                  | Men            | _        | _     | _    | _     | _    | _     | _    | _     | _    | _     | _    | _     | _        | _     | _   | _    | _        | _        | _   | _     |
|                                  | All            | 5        | _     | _    | _     | (2)  | _     | _    | _     | _    | _     | _    | _     | (2)      | _     | 1   | 1    | 1        | _        | _   | 3     |
| Cyprus                           | Women          | _        | _     | _    | _     | _    | _     | _    | _     | _    | _     | _    | _     | _        | _     | _   | _    | _        | _        | _   |       |
|                                  | Men            | _        | _     | _    | _     | _    | _     | _    | _     | _    | _     | _    | _     | _        | _     | _   | _    | _        | _        | _   | _     |
|                                  | All            | _        | _     | _    | _     | _    | _     | _    | _     | _    | _     | _    | _     | _        | _     | _   | _    | _        | _        | _   | _     |
| Czechia                          | Women          | _        | _     | _    | _     | _    | _     | _    | _     | _    | _     | _    | _     | _        | _     | _   | _    | _        | _        | _   |       |
|                                  | Men            | _        | _     | _    | _     | _    | _     | _    | _     | _    | _     | _    | _     | _        | _     | _   | _    | _        | _        | _   | _     |
|                                  | All            | _        | _     | _    | _     | _    | _     | _    | _     | _    | _     | _    | _     | _        | _     | _   | _    | _        | _        | _   | _     |
| Democratic People's Republic of  | Women          | _        | _     | _    | _     | _    | _     | _    | _     | _    | _     | _    | _     | _        | _     | _   | _    | _        | _        | _   |       |
| Korea                            | Men            | _        | _     | _    | _     | _    | _     | _    | _     | _    | _     | _    | _     | _        | _     | _   | _    | _        | _        | _   | _     |
|                                  | All            | _        | _     | _    | _     | _    | _     | _    | _     | _    | _     | _    | _     | _        | _     | _   | _    | _        | _        | _   | _     |
| Democratic Republic of the Congo |                | _        | _     | _    | _     | _    | _     | _    | _     | _    | _     | _    | _     | _        | _     | _   | _    | _        | _        | _   |       |
| 1                                | Men            | _        | _     | _    | _     | _    | _     | _    | _     | _    | _     | _    | _     | _        | _     | _   | _    | _        | _        | _   | _     |
|                                  | All            | _        | _     | _    | _     | _    | _     | _    | _     | _    | _     | _    | _     | _        | _     | _   | _    | _        | _        | _   | _     |
| Denmark                          | Women          | _        | _     | _    | _     | _    | _     | _    | _     | _    | _     | _    | _     | _        | _     | _   | _    | _        | _        | _   |       |
|                                  | Men            | _        | _     | _    | _     | _    | _     | _    | _     | _    | _     | _    | _     | _        | _     | _   | _    | _        | _        | _   | _     |
|                                  | All            | _        | _     | _    | _     | _    | _     | _    | _     | _    | _     | _    | _     | _        | _     | _   | _    | _        | _        | _   | _     |

|                        | As at 31 Decem | nber 2020 | P-    | -5   | P     | -4   | P     | -3   | P-    | -2   | P-    | -1   | Movei | nent su | mmary |     | As a | t 31 Dec | ember 20 | 021 |       |
|------------------------|----------------|-----------|-------|------|-------|------|-------|------|-------|------|-------|------|-------|---------|-------|-----|------|----------|----------|-----|-------|
| Country of nationality | Gender         | Total     | Appt. | Sep.    | Other | P-5 | P-4  | P-3      | P-2      | P-1 | Total |
| Djibouti               | Women          | _         | _     | _    | _     | _    | _     | _    | _     | _    | _     | _    | _     | _       | _     | _   | _    | _        | _        | _   | _     |
|                        | Men            | _         | _     | _    | _     | _    | _     | _    | _     | _    | _     | _    | _     | _       | _     | _   | _    | _        | _        | _   | _     |
|                        | All            | _         | _     | _    | _     | _    | _     | _    | _     | _    | _     | _    | _     | _       | _     | _   | _    | _        | _        | _   | _     |
| Dominica               | Women          | _         | _     | _    | _     | _    | _     | _    | _     | _    | _     | _    | _     | _       | _     | _   | _    | _        | _        | _   | _     |
|                        | Men            | _         | _     | _    | _     | _    | _     | _    | _     | _    | _     | _    | _     | _       | _     | _   | _    | _        | _        | _   | _     |
|                        | All            | _         | _     | _    | _     | _    | _     | _    | _     | _    | _     | _    | _     | _       | _     | _   | _    | _        | _        | _   | _     |
| Dominican Republic     | Women          | _         | _     | _    | _     | _    | _     | _    | _     | _    | _     | _    | _     | _       | _     | _   | _    | _        | _        | _   | _     |
|                        | Men            | _         | _     | _    | _     | _    | _     | _    | _     | _    | _     | _    | _     | _       | _     | _   | _    | _        | _        | _   | _     |
|                        | All            | _         | _     | _    | _     | _    | _     | _    | _     | _    | _     | _    | _     | _       | _     | _   | _    | _        | _        | _   | _     |
| Ecuador                | Women          | _         | _     | _    | _     | _    | _     | _    | _     | _    | _     | _    | _     | _       | _     | _   | _    | _        | _        | _   | _     |
|                        | Men            | 1         | _     | _    | _     | _    | _     | _    | _     | _    | _     | _    | _     | _       | _     | 1   | _    | _        | _        | _   | 1     |
|                        | All            | 1         | _     | _    | _     | _    | _     | _    | _     | _    | _     | _    | _     | _       | _     | 1   | _    | _        | _        | _   | 1     |
| Egypt                  | Women          | 14        | _     | _    | _     | (1)  | _     | _    | _     | _    | _     | _    | _     | (1)     | _     | 3   | 6    | 4        | _        | _   | 13    |
|                        | Men            | 20        | _     | _    | _     | (1)  | _     | (1)  | _     | _    | _     | _    | _     | (2)     | _     | 1   | 7    | 10       | _        | _   | 18    |
|                        | All            | 34        | _     | _    | _     | (2)  | _     | (1)  | _     | _    | _     | _    | _     | (3)     | _     | 4   | 13   | 14       | _        | _   | 31    |
| El Salvador            | Women          | _         | _     | _    | _     | _    | _     | _    | _     | _    | _     | _    | _     | _       | _     | _   | _    | _        | _        | _   | _     |
|                        | Men            | _         | _     | _    | _     | _    | _     | _    | _     | _    | _     | _    | _     | _       | _     | _   | _    | _        | _        | _   | _     |
|                        | All            | _         | _     | _    | _     | _    | _     | _    | _     | _    | _     | _    | _     | _       | _     | _   | _    | _        | _        | _   | _     |
| Equatorial Guinea      | Women          | _         | _     | _    | _     | _    | _     | _    | _     | _    | _     | _    | _     | _       | _     | _   | _    | _        | _        | _   | _     |
|                        | Men            | _         | _     | _    | _     | _    | _     | _    | _     | _    | _     | _    | _     | _       | _     | _   | _    | _        | _        | _   | _     |
|                        | All            | _         | _     | _    | _     | _    | _     | _    | _     | _    | _     | _    | _     | _       | _     | _   | _    | _        | _        | _   | _     |
| Eritrea                | Women          | _         | _     | _    | _     | _    | _     | _    | _     | _    | _     | _    | _     | _       | _     | _   | _    | _        | _        | _   | _     |
|                        | Men            | _         | _     | _    | _     | _    | _     | _    | _     | _    | _     | _    | _     | _       | _     | _   | _    | _        | _        | _   | _     |
|                        | All            | _         | _     | _    | _     | _    | _     | _    | _     | _    | _     | _    | _     | _       | _     | _   | _    | _        | _        | _   | _     |
| Estonia                | Women          | _         | _     | _    | _     | _    | _     | _    | _     | _    | _     | _    | _     | _       | _     | _   | _    | _        | _        | _   | _     |
|                        | Men            | _         | _     | _    | _     | _    | _     | _    | _     | _    | _     | _    | _     | _       | _     | _   | _    | _        | _        | _   | _     |
|                        | All            | _         | _     | _    | _     | _    | _     | _    | _     | _    | _     | _    | _     | _       | _     | _   | _    | _        | _        | _   | _     |
| Eswatini               | Women          | -         | _     | _    | _     | _    | _     | _    | _     | _    | _     | _    | _     | _       | _     | _   | _    | _        | _        | _   |       |
|                        | Men            | _         | _     | _    | _     | _    | _     | _    | _     | _    | _     | _    | _     | _       | _     | _   | _    | _        | _        | _   | _     |
|                        | All            | _         | _     | _    | _     | _    | _     | _    | _     | _    | _     | _    | _     | _       | _     | _   | _    | _        | _        | _   | _     |

|                        | As at 31 Decem | ıber 2020 | P     | -5   | P-    | -4   | P-    | -3   | P-    | -2   | P-    | -1   | Mover | nent su | mmary |     | As a | ıt 31 Dec | ember 20 | 021 |       |
|------------------------|----------------|-----------|-------|------|-------|------|-------|------|-------|------|-------|------|-------|---------|-------|-----|------|-----------|----------|-----|-------|
| Country of nationality | Gender         | Total     | Appt. | Sep.    | Other | P-5 | P-4  | P-3       | P-2      | P-1 | Total |
| Grenada                | Women          | _         | _     | _    | _     | _    | _     | _    | _     | _    | _     | _    | _     | _       | _     | _   | _    | _         | _        | _   | _     |
|                        | Men            | _         | _     | _    | _     | _    | _     | _    | _     | _    | _     | _    | _     | _       | _     | _   | _    | _         | _        | _   | _     |
|                        | All            | _         | _     | _    | _     | _    | _     | _    | _     | _    | _     | _    | _     | _       | _     | _   | _    | _         | _        | _   | _     |
| Guatemala              | Women          | _         | _     | _    | _     | _    | _     | _    | _     | _    | _     | _    | _     | _       | _     | _   | _    | _         | _        | _   | _     |
|                        | Men            | _         | _     | _    | _     | _    | _     | _    | _     | _    | _     | _    | _     | _       | _     | _   | _    | _         | _        | _   | _     |
|                        | All            | _         | _     | _    | _     | _    | _     | _    | _     | _    | _     | _    | _     | _       | _     | _   | _    | _         | _        | _   | _     |
| Guinea                 | Women          | _         | _     | _    | _     | _    | _     | _    | _     | _    | _     | _    | _     | _       | _     | _   | _    | _         | _        | _   | _     |
|                        | Men            | _         | _     | _    | _     | _    | _     | _    | _     | _    | _     | _    | _     | _       | _     | _   | _    | _         | _        | _   | _     |
|                        | All            | _         | _     | _    | _     | _    | _     | _    | _     | _    | _     | _    | _     | _       | _     | _   | _    | _         | _        | _   | _     |
| Guinea-Bissau          | Women          | -         | _     | _    | _     | _    | _     | _    | _     | _    | _     | _    | _     | _       | _     | _   | _    | _         | _        | _   |       |
|                        | Men            | _         | _     | _    | _     | _    | _     | _    | _     | _    | _     | _    | _     | _       | _     | _   | _    | _         | _        | _   | _     |
|                        | All            | _         | _     | _    | _     | _    | _     | _    | _     | _    | _     | _    | _     | _       | _     | _   | _    | _         | _        | _   | _     |
| Guyana                 | Women          | _         | _     | _    | _     | _    | _     | _    | _     | _    | _     | _    | _     | _       | _     | _   | _    | _         | _        | _   |       |
|                        | Men            | _         | _     | _    | _     | _    | _     | _    | _     | _    | _     | _    | _     | _       | _     | _   | _    | _         | _        | _   | _     |
|                        | All            | _         | _     | _    | _     | _    | _     | _    | _     | _    | _     | _    | _     | _       | _     | _   | _    | _         | _        | _   | _     |
| Haiti                  | Women          | -         | _     | _    | _     | _    | _     | _    | _     | _    | _     | _    | _     | _       | _     | _   | _    | _         | _        | _   |       |
|                        | Men            | _         | _     | _    | _     | _    | _     | _    | _     | _    | _     | _    | _     | _       | _     | _   | _    | _         | _        | _   | _     |
|                        | All            | _         | _     | _    | _     | _    | _     | _    | _     | _    | _     | _    | _     | _       | _     | _   | _    | _         | _        | _   | _     |
| Honduras               | Women          | _         | _     | _    | _     | _    | _     | _    | _     | _    | _     | _    | _     | _       | _     | _   | _    | _         | _        | _   | _     |
|                        | Men            | _         | _     | _    | _     | _    | _     | _    | _     | _    | _     | _    | _     | _       | _     | _   | _    | _         | _        | _   | _     |
|                        | A11            | _         | _     | _    | _     | _    | _     | _    | _     | _    | _     | _    | _     | _       | _     | _   | _    | _         | _        | _   | _     |
| Hungary                | Women          | _         | _     | _    | _     | _    | _     | _    | _     | _    | _     | _    | _     | _       | _     | _   | _    | _         | _        | _   | _     |
|                        | Men            | _         | _     | _    | _     | _    | _     | _    | _     | _    | _     | _    | _     | _       | _     | _   | _    | _         | _        | _   | _     |
|                        | All            | _         | _     | _    | _     | _    | _     | _    | _     | _    | _     | _    | _     | _       | _     | _   | _    | _         | _        | _   | _     |
| Iceland                | Women          | _         | _     | _    | _     | _    | _     | _    | _     | _    | _     | _    | _     | _       | _     | _   | _    | _         | _        | _   | _     |
|                        | Men            | _         | _     | _    | _     | _    | _     | _    | _     | _    | _     | _    | _     | _       | _     | _   | _    | _         | _        | _   | _     |
|                        | All            | _         | _     | _    | _     | _    | _     | _    | _     | _    | _     | _    | _     | _       | _     | _   | _    | _         | _        | _   | _     |
| India                  | Women          | _         | _     | _    | _     | _    | _     | _    | _     | _    | _     | _    | _     | _       | _     | _   | _    | _         | _        | _   |       |
|                        | Men            | _         | _     | _    | _     | _    | _     | _    | _     | _    | _     | _    | _     | _       | _     | _   | _    | _         | _        | _   | _     |
|                        | All            | _         | _     | _    | _     | _    | _     | _    | _     | _    | _     | _    | _     | _       | _     | _   | _    | _         | _        | _   | _     |

|                            | As at 31 Decem | iber 2020 | P-    | -5   | P-    | -4   | P-    | .3   | P-    | -2   | P     | -1   | Moven | nent sur | nmary |     | As a | t 31 Dec | ember 20 | 921 |       |
|----------------------------|----------------|-----------|-------|------|-------|------|-------|------|-------|------|-------|------|-------|----------|-------|-----|------|----------|----------|-----|-------|
| Country of nationality     | Gender         | Total     | Appt. | Sep.     | Other | P-5 | P-4  | P-3      | P-2      | P-I | Total |
| Indonesia                  | Women          | _         | _     | _    | _     | _    | _     | _    | _     | _    | _     | _    | _     | _        | _     | _   | _    | _        | _        | _   | _     |
|                            | Men            | _         | _     | _    | _     | _    | _     | _    | _     | _    | _     | _    | _     | _        | _     | _   | _    | _        | _        | _   | _     |
|                            | All            | _         | _     | _    | _     | _    | _     | _    | _     | _    | _     | _    | _     | _        | _     | _   | _    | _        | _        | _   | _     |
| Iran (Islamic Republic of) | Women          | 1         | _     | _    | _     | _    | _     | _    | _     | _    | _     | _    | _     | _        | _     | 1   | _    | _        | _        | _   | 1     |
|                            | Men            | _         | _     | _    | _     | _    | _     | _    | _     | _    | _     | _    | _     | _        | _     | _   | _    | _        | _        | _   | _     |
|                            | All            | 1         | _     | _    | _     | _    | _     | _    | _     | _    | _     | _    | _     | _        | _     | 1   | _    | _        | _        | _   | 1     |
| Iraq                       | Women          | _         | _     | _    | _     | _    | _     | _    | _     | _    | _     | _    | _     | _        | _     | _   | _    | _        | _        | _   | _     |
|                            | Men            | _         | _     | _    | _     | _    | _     | _    | _     | _    | _     | _    | _     | _        | _     | _   | _    | _        | _        | _   | _     |
|                            | All            | _         | _     | _    | _     | _    | _     | _    | _     | _    | _     | _    | _     | _        | _     | _   | _    | _        | _        | _   | _     |
| Ireland                    | Women          | 4         | _     | _    | _     | _    | _     | _    | _     | _    | _     | _    | _     | _        | _     | 1   | 3    | _        | _        | _   | 4     |
|                            | Men            | 2         | _     | _    | _     | _    | 1     | _    | _     | _    | _     | _    | 1     | _        | _     | _   | 2    | 1        | _        | _   | 3     |
|                            | All            | 6         | _     | _    | _     | _    | 1     | _    | _     | _    | _     | _    | 1     | _        | _     | 1   | 5    | 1        | _        | _   | 7     |
| Israel                     | Women          | -         | _     | _    | _     | _    | _     | _    | _     | _    | _     | _    | _     | _        | 1     | _   | _    | 1        | _        | _   | 1     |
|                            | Men            | _         | _     | _    | _     | _    | _     | _    | _     | _    | _     | _    | _     | _        | _     | _   | _    | _        | _        | _   | _     |
|                            | All            | _         | _     | _    | _     | _    | _     | _    | _     | _    | _     | _    | _     | _        | 1     | _   | _    | 1        | _        | _   | 1     |
| Italy                      | Women          | -         | _     | _    | _     | _    | _     | _    | _     | _    | _     | _    | _     | _        | _     | _   | _    | _        | _        | _   | _     |
|                            | Men            | _         | _     | _    | _     | _    | _     | _    | _     | _    | _     | _    | _     | _        | _     | _   | _    | _        | _        | _   | _     |
|                            | All            | _         | _     | _    | _     | _    | _     | _    | _     | _    | _     | _    | _     | _        | _     | _   | _    | _        | _        | _   | _     |
| Jamaica                    | Women          | _         | _     | _    | _     | _    | _     | _    | _     | _    | _     | _    | _     | _        | _     | _   | _    | _        | _        | _   | _     |
|                            | Men            | 1         | _     | _    | _     | _    | _     | _    | _     | _    | _     | _    | _     | _        | _     | _   | 1    | _        | _        | _   | 1     |
|                            | All            | 1         | _     | _    | _     | _    | _     | _    | _     | _    | _     | _    | _     | _        | _     | _   | 1    | _        | _        | _   | 1     |
| Japan                      | Women          | _         | _     | _    | _     | _    | _     | _    | _     | _    | _     | _    | _     | _        | _     | _   | _    | _        | _        | _   | _     |
|                            | Men            | _         | _     | _    | _     | _    | _     | _    | _     | _    | _     | _    | _     | _        | _     | _   | _    | _        | _        | _   | _     |
|                            | All            | _         | _     | _    | _     | _    | _     | _    | _     | _    | _     | _    | _     | _        | _     | _   | _    | _        | _        | _   | _     |
| Jordan                     | Women          | 3         | _     | _    | _     | _    | _     | _    | _     | _    | _     | _    | _     | _        | _     | 2   | 1    | _        | _        | _   | 3     |
|                            | Men            | 2         | _     | _    | _     | _    | _     | _    | _     | _    | _     | _    | _     | _        | _     | _   | 2    | _        | _        | _   | 2     |
|                            | All            | 5         | _     | _    | _     | _    | _     | _    | _     | _    | _     | _    | _     | _        | _     | 2   | 3    | _        | _        | _   | 5     |
| Kazakhstan                 | Women          | _         | _     | _    | _     | _    | _     | _    | _     | _    | _     | _    | _     | _        | _     | _   | _    | _        | _        | _   |       |
|                            | Men            | _         | _     | _    | _     | _    | _     | _    | _     | _    | _     | _    | _     | _        | _     | _   | _    | _        | _        | _   | _     |
|                            | All            | _         | _     | _    | _     | _    | _     | _    | _     | _    | _     | _    | _     | _        | _     | _   | _    | _        | _        | _   | _     |

|                         | As at 31 Decem | aber 2020 | P     | -5   | P-    | -4   | P-    | -3   | P-    | -2   | P-    | -1   | Mover | nent sui | nmary |     | As a | t 31 Dec | ember 20 | 021 |       |
|-------------------------|----------------|-----------|-------|------|-------|------|-------|------|-------|------|-------|------|-------|----------|-------|-----|------|----------|----------|-----|-------|
| Country of nationality  | Gender         | Total     | Appt. | Sep.     | Other | P-5 | P-4  | P-3      | P-2      | P-1 | Total |
| Kenya                   | Women          | _         | _     | _    | _     | _    | _     | _    | _     | _    | _     | _    | _     | _        | _     | _   | _    | _        | _        | _   | _     |
|                         | Men            | 1         | _     | _    | _     | _    | _     | _    | _     | _    | _     | _    | _     | _        | _     | _   | _    | 1        | _        | _   | 1     |
|                         | All            | 1         | _     | _    | _     | _    | _     | _    | _     | _    | _     | _    | _     | _        | _     | _   | _    | 1        | _        | _   | 1     |
| Kiribati                | Women          | _         | _     | _    | _     | _    | -     | _    | _     | _    | _     | _    | _     | _        | _     | _   | _    | _        | _        | _   | -     |
|                         | Men            | _         | _     | _    | _     | _    | _     | _    | _     | _    | _     | _    | _     | _        | _     | _   | _    | _        | _        | _   | _     |
|                         | All            | _         | _     | _    | _     | _    | _     | _    | _     | _    | _     | _    | _     | _        | _     | _   | _    | _        | _        | _   | _     |
| Kuwait                  | Women          | _         | _     | _    | _     | _    | _     | _    | _     | _    | _     | _    | _     | _        | _     | _   | _    | _        | _        | _   | _     |
|                         | Men            | _         | _     | _    | _     | _    | _     | _    | _     | _    | _     | _    | _     | _        | _     | _   | _    | _        | _        | _   | _     |
|                         | All            | _         | _     | _    | _     | _    | _     | _    | _     | _    | _     | _    | _     | _        | _     | _   | _    | _        | _        | _   | _     |
| Kyrgyzstan              | Women          | _         | _     | _    | _     | _    | _     | _    | _     | _    | _     | _    | _     | _        | _     | _   | _    | _        | _        | _   | _     |
|                         | Men            | _         | _     | _    | _     | _    | _     | _    | _     | _    | _     | _    | _     | _        | _     | _   | _    | _        | _        | _   |       |
|                         | All            | _         | _     | _    | _     | _    | _     | _    | _     | _    | _     | _    | _     | _        | _     | _   | _    | _        | _        | _   | _     |
| Lao People's Democratic | Women          | -         | _     | _    | _     | _    | -     | _    | _     | _    | _     | _    | _     | _        | _     | _   | _    | _        | _        | _   | _     |
| Republic                | Men            | _         | _     | _    | _     | _    | _     | _    | _     | _    | _     | _    | _     | _        | _     | _   | _    | _        | _        | _   | _     |
|                         | All            | _         | _     | _    | _     | _    | _     | _    | _     | _    | _     | _    | _     | _        | _     | _   | _    | _        | _        | _   | _     |
| Latvia                  | Women          | _         | _     | _    | _     | _    | _     | _    | _     | _    | _     | _    | _     | _        | _     | _   | _    | _        | _        | _   |       |
|                         | Men            | _         | _     | _    | _     | _    | _     | _    | _     | _    | _     | _    | _     | _        | _     | _   | _    | _        | _        | _   | _     |
|                         | All            | _         | _     | _    | _     | _    | _     | _    | _     | _    | _     | _    | _     | _        | _     | _   | _    | _        | _        | _   | _     |
| Lebanon                 | Women          | 24        | _     | _    | _     | _    | _     | _    | _     | _    | _     | _    | _     | _        | _     | 5   | 12   | 7        | _        | _   | 24    |
|                         | Men            | 2         | _     | _    | _     | _    | _     | _    | _     | _    | _     | _    | _     | _        | _     | _   | 1    | 1        | _        | _   | 2     |
|                         | A11            | 26        | _     | _    | _     | _    | _     | _    | _     | _    | _     | _    | _     | _        | _     | 5   | 13   | 8        | _        | _   | 26    |
| Lesotho                 | Women          | _         | _     | _    | _     | _    | _     | _    | _     | _    | _     | _    | _     | _        | _     | _   | _    | _        | _        | _   | _     |
|                         | Men            | _         | _     | _    | _     | _    | _     | _    | _     | _    | _     | _    | _     | _        | _     | _   | _    | _        | _        | _   | _     |
|                         | A11            | _         | _     | _    | _     | _    | _     | _    | _     | _    | _     | _    | _     | _        | _     | _   | _    | _        | _        | _   | _     |
| Liberia                 | Women          | _         | _     | _    | _     | _    | _     | _    | _     | _    | _     | _    | _     | _        | _     | _   | _    | _        | _        | _   | _     |
|                         | Men            | _         | _     | _    | _     | _    | _     | _    | _     | _    | _     | _    | _     | _        | _     | _   | _    | _        | _        | _   | _     |
|                         | A11            | _         | _     | _    | _     | _    | _     | _    | _     | _    | _     | _    | _     | _        | _     | _   | _    | _        | _        | _   | _     |
| Libya                   | Women          | _         | _     | _    | _     | _    | _     | _    | _     | _    | _     | _    | _     | _        | _     | _   | _    | _        | _        | _   |       |
|                         | Men            | _         | _     | _    | _     | _    | _     | _    | _     | _    | _     | _    | _     | _        | _     | _   | _    | _        | _        | _   | _     |
|                         | All            | _         | _     | _    | _     | _    | _     | _    | _     | _    | _     | _    | _     | _        | _     | _   | _    | _        | _        | _   | _     |

|                        | As at 31 Decem | ber 2020 | P-    | -5   | P     | -4   | P-    | -3   | P-    | -2   | P     | -1   | Mover | nent su | nmary |     | As a | t 31 Dec | ember 20 | 921 |       |
|------------------------|----------------|----------|-------|------|-------|------|-------|------|-------|------|-------|------|-------|---------|-------|-----|------|----------|----------|-----|-------|
| Country of nationality | Gender         | Total    | Appt. | Sep.    | Other | P-5 | P-4  | P-3      | P-2      | P-1 | Total |
| Liechtenstein          | Women          | _        | _     | _    | _     | _    | _     | _    | _     | _    | _     | _    | _     | _       | _     | _   | _    | _        | _        | _   | _     |
|                        | Men            | _        | _     | _    | _     | _    | _     | _    | _     | _    | _     | _    | _     | _       | _     | _   | _    | _        | _        | _   | _     |
|                        | All            | _        | _     | _    | _     | _    | _     | _    | _     | _    | _     | _    | _     | _       | _     | _   | _    | _        | _        | _   | _     |
| Lithuania              | Women          | _        | _     | _    | _     | _    | _     | _    | _     | _    | _     | _    | _     | _       | _     | _   | _    | _        | _        | _   | _     |
|                        | Men            | _        | _     | _    | _     | _    | _     | _    | _     | _    | _     | _    | _     | _       | _     | _   | _    | _        | _        | _   | _     |
|                        | All            | _        | _     | _    | _     | _    | _     | _    | _     | _    | _     | _    | _     | _       | _     | _   | _    | _        | _        | _   | _     |
| Luxembourg             | Women          | -        | _     | _    | _     | _    | _     | _    | _     | _    | _     | _    | _     | _       | _     | _   | _    | _        | _        | _   | _     |
|                        | Men            | _        | _     | _    | _     | _    | _     | _    | _     | _    | _     | _    | _     | _       | _     | _   | _    | _        | _        | _   | _     |
|                        | All            | _        | _     | _    | _     | _    | _     | _    | _     | _    | _     | _    | _     | _       | _     | _   | _    | _        | _        | _   | _     |
| Madagascar             | Women          | _        | _     | _    | _     | _    | _     | _    | _     | _    | _     | _    | _     | _       | _     | _   | _    | _        | _        | _   | _     |
|                        | Men            | 1        | _     | _    | _     | _    | _     | _    | _     | _    | _     | _    | _     | _       | _     | _   | 1    | _        | _        | _   | 1     |
|                        | All            | 1        | _     | _    | _     | _    | _     | _    | _     | _    | _     | _    | _     | _       | _     | _   | 1    | _        | _        | _   | 1     |
| Malawi                 | Women          | _        | _     | _    | _     | _    | _     | _    | _     | _    | _     | _    | _     | _       | _     | _   | _    | _        | _        | _   |       |
|                        | Men            | _        | _     | _    | _     | _    | _     | _    | _     | _    | _     | _    | _     | _       | _     | _   | _    | _        | _        | _   | _     |
|                        | All            | _        | _     | _    | _     | _    | _     | _    | _     | _    | _     | _    | _     | _       | _     | _   | _    | _        | _        | _   | _     |
| Malaysia               | Women          | _        | _     | _    | _     | _    | _     | _    | _     | _    | _     | _    | _     | _       | _     | _   | _    | _        | _        | _   |       |
|                        | Men            | _        | _     | _    | _     | _    | _     | _    | _     | _    | _     | _    | _     | _       | _     | _   | _    | _        | _        | _   | _     |
|                        | All            | _        | _     | _    | _     | _    | _     | _    | _     | _    | _     | _    | _     | _       | _     | _   | _    | _        | _        | _   | _     |
| Maldives               | Women          | _        | _     | _    | _     | _    | _     | _    | _     | _    | _     | _    | _     | _       | _     | _   | _    | _        | _        | _   |       |
|                        | Men            | _        | _     | _    | _     | _    | _     | _    | _     | _    | _     | _    | _     | _       | _     | _   | _    | _        | _        | _   | _     |
|                        | All            | _        | _     | _    | _     | _    | _     | _    | _     | _    | _     | _    | _     | _       | _     | _   | _    | _        | _        | _   | _     |
| Mali                   | Women          | _        | _     | _    | _     | _    | _     | _    | _     | _    | _     | _    | _     | _       | _     | _   | _    | _        | _        | _   |       |
|                        | Men            | _        | _     | _    | _     | _    | _     | _    | _     | _    | _     | _    | _     | _       | _     | _   | _    | _        | _        | _   | _     |
|                        | All            | _        | _     | _    | _     | _    | _     | _    | _     | _    | _     | _    | _     | _       | _     | _   | _    | _        | _        | _   | _     |
| Malta                  | Women          | _        | _     | _    | _     | _    | _     | _    | _     | _    | _     | _    | _     | _       | _     | _   | _    | _        | _        | _   |       |
|                        | Men            | _        | _     | _    | _     | _    | _     | _    | _     | _    | _     | _    | _     | _       | _     | _   | _    | _        | _        | _   | _     |
|                        | All            | _        | _     | _    | _     | _    | _     | _    | _     | _    | _     | _    | _     | _       | _     | _   | _    | _        | _        | _   | _     |
| Marshall Islands       | Women          | _        | _     | _    | _     | _    | _     | _    | _     | _    | _     | _    | _     | _       | _     | _   | _    | _        | _        | _   |       |
|                        | Men            | _        | _     | _    | _     | _    | _     | _    | _     | _    | _     | _    | _     | _       | _     | _   | _    | _        | _        | _   | _     |
|                        | All            | _        | _     | _    | _     | _    | _     | _    | _     | _    | _     | _    | _     | _       | _     | _   | _    | _        | _        | _   | _     |

|                                  | As at 31 Decem | ıber 2020 | P-    | -5   | P-    | -4   | P-    | .3   | P-    | -2   | P-    | -1   | Move  | ment sui | nmary |     | As a | t 31 Dec | ember 20 | 21  |       |
|----------------------------------|----------------|-----------|-------|------|-------|------|-------|------|-------|------|-------|------|-------|----------|-------|-----|------|----------|----------|-----|-------|
| Country of nationality           | Gender         | Total     | Appt. | Sep.     | Other | P-5 | P-4  | P-3      | P-2      | P-I | Total |
| Mauritania                       | Women          | _         | _     | _    | _     | _    | _     | _    | _     | _    | _     | _    | _     | _        | _     | _   | _    | _        | _        | _   | _     |
|                                  | Men            | 2         | _     | _    | _     | _    | _     | _    | _     | _    | _     | _    | _     | _        | _     | _   | 2    | _        | _        | _   | 2     |
|                                  | All            | 2         | _     | _    | _     | _    | _     | _    | _     | _    | _     | _    | _     | _        | _     | _   | 2    | _        | _        | _   | 2     |
| Mauritius                        | Women          | _         | _     | _    | _     | _    | _     | _    | _     | _    | _     | _    | _     | _        | _     | _   | _    | _        | _        | _   | _     |
|                                  | Men            | _         | _     | _    | _     | _    | _     | _    | _     | _    | _     | _    | _     | _        | _     | _   | _    | _        | _        | _   | _     |
|                                  | All            | _         | _     | _    | _     | _    | _     | _    | _     | _    | _     | _    | _     | _        | _     | _   | _    | _        | _        | _   | _     |
| Mexico                           | Women          | 1         | _     | _    | _     | _    | _     | _    | _     | _    | _     | _    | _     | _        | _     | _   | 1    | _        | _        | -   | 1     |
|                                  | Men            | 2         | _     | _    | _     | _    | _     | _    | _     | _    | _     | _    | _     | _        | _     | 1   | _    | 1        | _        | _   | 2     |
|                                  | All            | 3         | _     | _    | _     | _    | _     | _    | _     | _    | _     | _    | _     | _        | _     | 1   | 1    | 1        | _        | _   | 3     |
| Micronesia (Federated States of) | Women          | _         | _     | _    | _     | _    | _     | _    | _     | _    | _     | _    | _     | _        | _     | _   | _    | _        | _        | _   | _     |
|                                  | Men            | _         | _     | _    | _     | _    | _     | _    | _     | _    | _     | _    | _     | _        | _     | _   | _    | _        | _        | _   | _     |
|                                  | All            | _         | _     | _    | _     | _    | _     | _    | _     | _    | _     | _    | _     | _        | _     | _   | _    | _        | _        | _   | _     |
| Monaco                           | Women          | _         | _     | _    | _     | _    | -     | _    | _     | _    | _     | _    | _     | _        | _     | _   | _    | _        | _        | _   |       |
|                                  | Men            | _         | _     | _    | _     | _    | _     | _    | _     | _    | _     | _    | _     | _        | _     | _   | _    | _        | _        | _   | _     |
|                                  | All            | _         | _     | _    | _     | _    | _     | _    | _     | _    | _     | _    | _     | _        | _     | _   | _    | _        | _        | _   | _     |
| Mongolia                         | Women          | _         | _     | _    | _     | _    | _     | _    | _     | _    | _     | _    | _     | _        | _     | _   | _    | _        | _        | _   | _     |
|                                  | Men            | _         | _     | _    | _     | _    | _     | _    | _     | _    | _     | _    | _     | _        | _     | _   | _    | _        | _        | _   | _     |
|                                  | All            | _         | _     | _    | _     | _    | _     | _    | _     | _    | _     | _    | _     | _        | _     | _   | _    | _        | _        | _   | _     |
| Montenegro                       | Women          | _         | _     | _    | _     | _    | _     | _    | _     | _    | _     | _    | _     | _        | _     | _   | _    | _        | _        | _   | _     |
|                                  | Men            | _         | _     | _    | _     | _    | _     | _    | _     | _    | _     | _    | _     | _        | _     | _   | _    | _        | _        | _   | _     |
|                                  | All            | _         | _     | _    | _     | _    | _     | _    | _     | _    | _     | _    | _     | _        | _     | _   | _    | _        | _        | _   | _     |
| Morocco                          | Women          | 8         | _     | _    | _     | _    | _     | _    | _     | _    | _     | _    | _     | _        | _     | 4   | 2    | 2        | _        | _   | 8     |
|                                  | Men            | 26        | _     | _    | _     | _    | _     | _    | _     | _    | _     | _    | _     | _        | _     | 8   | 11   | 7        | _        | _   | 26    |
|                                  | All            | 34        | _     | _    | _     | _    | _     | _    | _     | _    | _     | _    | _     | _        | _     | 12  | 13   | 9        | _        | _   | 34    |
| Mozambique                       | Women          | _         | _     | _    | _     | _    | _     | _    | _     | _    | _     | _    | _     | _        | _     | _   | _    | _        | _        | _   | _     |
|                                  | Men            | _         | _     | _    | _     | _    | _     | _    | _     | _    | _     | _    | _     | _        | _     | _   | _    | _        | _        | _   | _     |
|                                  | All            | _         | _     | _    | _     | _    | _     | _    | _     | _    | _     | _    | _     | _        | _     | _   | _    | _        | _        | _   | _     |
| Myanmar                          | Women          | _         | _     | _    | _     | _    | _     | _    | _     | _    | _     | _    | _     | _        | _     | _   | _    | _        | _        | _   |       |
|                                  | Men            | _         | _     | _    | _     | _    | _     | _    | _     | _    | _     | _    | _     | _        | _     | _   | _    | _        | _        | _   | _     |
|                                  | All            | _         | _     | _    | _     | _    | _     | _    | _     | _    | _     | _    | _     | _        | _     | _   | _    | _        | _        | _   | _     |

|                        | As at 31 Decem | iber 2020 | P-    | -5   | P     | -4   | P-    | -3   | P     | -2   | P     | -1   | Movei | nent su | nmary |     | As a | t 31 Dec | ember 20 | 021 |       |
|------------------------|----------------|-----------|-------|------|-------|------|-------|------|-------|------|-------|------|-------|---------|-------|-----|------|----------|----------|-----|-------|
| Country of nationality | Gender         | Total     | Appt. | Sep.    | Other | P-5 | P-4  | P-3      | P-2      | P-1 | Total |
| Namibia                | Women          | _         | _     | _    | _     | _    | _     | _    | _     | _    | _     | _    | _     | _       | _     | _   | _    | _        | _        | _   | _     |
|                        | Men            | _         | _     | _    | _     | _    | _     | _    | _     | _    | _     | _    | _     | _       | _     | _   | _    | _        | _        | _   | _     |
|                        | All            | _         | _     | _    | _     | _    | _     | _    | _     | _    | _     | _    | _     | _       | _     | _   | _    | _        | _        | _   | _     |
| Nauru                  | Women          | -         | _     | _    | _     | _    | _     | _    | _     | _    | _     | _    | _     | _       | _     | _   | _    | _        | _        | _   | _     |
|                        | Men            | _         | _     | _    | _     | _    | _     | _    | _     | _    | _     | _    | _     | _       | _     | _   | _    | _        | _        | _   | _     |
|                        | All            | _         | _     | _    | _     | _    | _     | _    | _     | _    | _     | _    | _     | _       | _     | _   | _    | _        | _        | _   | _     |
| Nepal                  | Women          | _         | _     | _    | _     | _    | _     | _    | _     | _    | _     | _    | _     | _       | _     | _   | _    | _        | _        | _   | _     |
|                        | Men            | _         | _     | _    | _     | _    | _     | _    | _     | _    | _     | _    | _     | _       | _     | _   | _    | _        | _        | _   | _     |
|                        | All            | _         | _     | _    | _     | _    | _     | _    | _     | _    | _     | _    | _     | _       | _     | _   | _    | _        | _        | _   | _     |
| Netherlands            | Women          | 2         | _     | _    | _     | _    | _     | _    | _     | _    | _     | _    | _     | _       | (1)   | _   | _    | 1        | _        | _   | 1     |
|                        | Men            | 1         | _     | _    | _     | _    | _     | _    | _     | _    | _     | _    | _     | _       | _     | _   | 1    | _        | _        | _   | 1     |
|                        | All            | 3         | _     | _    | _     | _    | _     | _    | _     | _    | _     | _    | _     | _       | (1)   | _   | 1    | 1        | _        | _   | 2     |
| New Zealand            | Women          | _         | _     | _    | _     | _    | _     | _    | _     | _    | _     | _    | _     | _       | _     | _   | _    | _        | _        | _   |       |
|                        | Men            | 1         | _     | _    | _     | _    | _     | _    | _     | _    | _     | _    | _     | _       | _     | _   | _    | 1        | _        | _   | 1     |
|                        | All            | 1         | _     | _    | _     | _    | _     | _    | _     | _    | _     | _    | _     | _       | _     | _   | _    | 1        | _        | _   | 1     |
| Nicaragua              | Women          | _         | _     | _    | _     | _    | _     | _    | _     | _    | _     | _    | _     | _       | _     | _   | _    | _        | _        | _   |       |
|                        | Men            | _         | _     | _    | _     | _    | _     | _    | _     | _    | _     | _    | _     | _       | _     | _   | _    | _        | _        | _   | _     |
|                        | All            | _         | _     | _    | _     | _    | _     | _    | _     | _    | _     | _    | _     | _       | _     | _   | _    | _        | _        | _   | _     |
| Niger                  | Women          | _         | _     | _    | _     | _    | _     | _    | _     | _    | _     | _    | _     | _       | _     | _   | _    | _        | _        | _   | _     |
|                        | Men            | 1         | _     | _    | _     | _    | _     | _    | _     | _    | _     | _    | _     | _       | _     | _   | 1    | _        | _        | _   | 1     |
|                        | All            | 1         | _     | _    | _     | _    | _     | _    | _     | _    | _     | _    | _     | _       | _     | _   | 1    | _        | _        | _   | 1     |
| Nigeria                | Women          | _         | _     | _    | _     | _    | _     | _    | _     | _    | _     | _    | _     | _       | _     | _   | _    | _        | _        | _   |       |
|                        | Men            | _         | _     | _    | _     | _    | _     | _    | _     | _    | _     | _    | _     | _       | _     | _   | _    | _        | _        | _   | _     |
|                        | All            | _         | _     | _    | _     | _    | _     | _    | _     | _    | _     | _    | _     | _       | _     | _   | _    | _        | _        | _   | _     |
| North Macedonia        | Women          | _         | _     | _    | _     | _    | _     | _    | _     | _    | _     | _    | _     | _       | _     | _   | _    | _        | _        | _   | _     |
|                        | Men            | _         | _     | _    | _     | _    | _     | _    | _     | _    | _     | _    | _     | _       | _     | _   | _    | _        | _        | _   | _     |
|                        | All            | _         | _     | _    | _     | _    | _     | _    | _     | _    | _     | _    | _     | _       | _     | _   | _    | _        | _        | _   | _     |
| Norway                 | Women          | _         | _     | _    | _     | _    | _     | _    | _     | _    | _     | _    | _     | _       | _     | _   | _    | _        | _        | _   |       |
| •                      | Men            | _         | _     | _    | _     | _    | _     | _    | _     | _    | _     | _    | _     | _       | _     | _   | _    | _        | _        | _   | _     |
|                        | All            | _         | _     | _    | _     | _    | _     | _    | _     | _    | _     | _    | _     | _       | _     | _   | _    | _        | _        | _   | _     |

|                        | As at 31 Decem | ber 2020 | P-    | -5   | P     | -4   | P-    | 3    | P-    | -2   | P-    | -1   | Movei | nent su | mmary |     | As a | t 31 Dec | ember 20 | 021 |       |
|------------------------|----------------|----------|-------|------|-------|------|-------|------|-------|------|-------|------|-------|---------|-------|-----|------|----------|----------|-----|-------|
| Country of nationality | Gender         | Total    | Appt. | Sep.    | Other | P-5 | P-4  | P-3      | P-2      | P-1 | Total |
| Oman                   | Women          | _        | _     | _    | _     | _    | _     | _    | _     | _    | _     | _    | _     | _       | _     | _   | _    | _        | _        | _   | _     |
|                        | Men            | _        | _     | _    | _     | _    | _     | _    | _     | _    | _     | _    | _     | _       | _     | _   | _    | _        | _        | _   | _     |
|                        | All            | _        | _     | _    | _     | _    | _     | _    | _     | _    | _     | _    | _     | _       | _     | _   | _    | _        | _        | _   | _     |
| Pakistan               | Women          | _        | _     | _    | _     | _    | _     | _    | _     | _    | _     | _    | _     | _       | _     | _   | _    | _        | _        | _   | _     |
|                        | Men            | _        | _     | _    | _     | _    | _     | _    | _     | _    | _     | _    | _     | _       | _     | _   | _    | _        | _        | _   | _     |
|                        | All            | _        | _     | _    | _     | _    | _     | _    | _     | _    | _     | _    | _     | _       | _     | _   | _    | _        | _        | _   | _     |
| Palau                  | Women          | _        | _     | _    | _     | _    | _     | _    | _     | _    | _     | _    | _     | _       | _     | _   | _    | _        | _        | _   | _     |
|                        | Men            | _        | _     | _    | _     | _    | _     | _    | _     | _    | _     | _    | _     | _       | _     | _   | _    | _        | _        | _   | _     |
|                        | All            | _        | _     | _    | _     | _    | _     | _    | _     | _    | _     | _    | _     | _       | _     | _   | _    | _        | _        | _   | _     |
| Panama                 | Women          | -        | _     | _    | _     | _    | _     | _    | _     | _    | _     | _    | _     | _       | _     | _   | _    | _        | _        | _   | _     |
|                        | Men            | _        | _     | _    | _     | _    | _     | _    | _     | _    | _     | _    | _     | _       | _     | _   | _    | _        | _        | _   | _     |
|                        | All            | _        | _     | _    | _     | _    | _     | _    | _     | _    | _     | _    | _     | _       | _     | _   | _    | _        | _        | _   | _     |
| Papua New Guinea       | Women          | -        | _     | _    | _     | _    | _     | _    | _     | _    | _     | -    | _     | _       | _     | _   | _    | _        | _        | _   |       |
|                        | Men            | _        | _     | _    | _     | _    | _     | _    | _     | _    | _     | _    | _     | _       | _     | _   | _    | _        | _        | _   | _     |
|                        | All            | _        | _     | _    | _     | _    | _     | _    | _     | _    | _     | _    | _     | _       | _     | _   | _    | _        | _        | _   | _     |
| Paraguay               | Women          | _        | _     | _    | _     | _    | _     | _    | _     | _    | _     | _    | _     | _       | _     | _   | _    | _        | _        | _   |       |
|                        | Men            | _        | _     | _    | _     | _    | _     | _    | _     | _    | _     | _    | _     | _       | _     | _   | _    | _        | _        | _   | _     |
|                        | All            | _        | _     | _    | _     | _    | _     | _    | _     | _    | _     | _    | _     | _       | _     | _   | _    | _        | _        | _   | _     |
| Peru                   | Women          | _        | _     | _    | _     | _    | _     | _    | _     | _    | _     | _    | _     | _       | _     | _   | _    | _        | _        | _   |       |
|                        | Men            | _        | _     | _    | _     | _    | _     | _    | _     | _    | _     | _    | _     | _       | _     | _   | _    | _        | _        | _   | _     |
|                        | All            | _        | _     | _    | _     | _    | _     | _    | _     | _    | _     | _    | _     | _       | _     | _   | _    | _        | _        | _   | _     |
| Philippines            | Women          | 1        | _     | _    | _     | _    | _     | _    | _     | _    | _     | _    | _     | _       | _     | 1   | _    | _        | _        | _   | 1     |
|                        | Men            | _        | _     | _    | _     | _    | _     | _    | _     | _    | _     | _    | _     | _       | _     | _   | _    | _        | _        | _   | _     |
|                        | All            | 1        | _     | _    | _     | _    | _     | _    | _     | _    | _     | _    | _     | _       | _     | 1   | _    | _        | _        | _   | 1     |
| Poland                 | Women          | _        | _     | _    | _     | _    | _     | _    | _     | _    | _     | _    | _     | _       | _     | _   | _    | _        | _        | _   |       |
|                        | Men            | _        | _     | _    | _     | _    | _     | _    | _     | _    | _     | _    | _     | _       | _     | _   | _    | _        | _        | _   | _     |
|                        | All            | _        | _     | _    | _     | _    | _     | _    | _     | _    | _     | _    | _     | _       | _     | _   | _    | _        | _        | _   | _     |
| Portugal               | Women          | _        | _     | _    | _     | _    | _     | _    | _     | _    | _     | _    | _     | _       | _     | _   | _    | _        | _        | _   |       |
| -                      | Men            | 1        | _     | _    | _     | _    | _     | _    | _     | _    | _     | _    | _     | _       | _     | _   | 1    | _        | _        | _   | 1     |
|                        | All            | 1        | _     | _    | _     | _    | _     | _    | _     | _    | _     | _    | _     | _       | _     | _   | 1    | _        | _        | _   | 1     |

|                                  | As at 31 Decem | ber 2020 | P-    | -5   | P     | -4   | P-    | -3   | P-    | -2   | P-    | -1   | Mover | nent sur | nmary |     | As a | t 31 Dec | ember 20 | 021 |       |
|----------------------------------|----------------|----------|-------|------|-------|------|-------|------|-------|------|-------|------|-------|----------|-------|-----|------|----------|----------|-----|-------|
| Country of nationality           | Gender         | Total    | Appt. | Sep.     | Other | P-5 | P-4  | P-3      | P-2      | P-I | Total |
| Qatar                            | Women          | _        | _     | _    | _     | _    | _     | _    | _     | _    | _     | _    | _     | _        | _     | _   | _    | _        | _        | _   | _     |
|                                  | Men            | _        | _     | _    | _     | _    | _     | _    | _     | _    | _     | _    | _     | _        | _     | _   | _    | _        | _        | _   | _     |
|                                  | All            | _        | _     | _    | _     | _    | _     | _    | _     | _    | _     | _    | _     | _        | _     | _   | _    | _        | _        | _   | _     |
| Republic of Korea                | Women          | -        | -     | -    | _     | -    | -     | _    | -     | -    | -     | -    | _     | -        | _     | -   | -    | -        | -        | -   | _     |
|                                  | Men            | _        | _     | _    | _     | _    | _     | _    | _     | _    | _     | _    | _     | _        | _     | _   | _    | _        | _        | _   | _     |
|                                  | All            | _        | _     | _    | _     | _    | _     | _    | _     | _    | _     | _    | _     | _        | _     | _   | _    | _        | _        | _   | _     |
| Republic of Moldova              | Women          | -        | -     | -    | _     | -    | -     | _    | -     | -    | -     | -    | _     | -        | _     | -   | -    | -        | -        | -   | _     |
|                                  | Men            | _        | _     | _    | _     | _    | _     | _    | _     | _    | _     | _    | _     | _        | _     | _   | _    | _        | _        | _   | _     |
|                                  | All            | _        | _     | _    | _     | _    | _     | _    | _     | _    | _     | _    | _     | _        | _     | _   | _    | _        | _        | _   | _     |
| Romania                          | Women          | _        | _     | _    | _     | _    | _     | _    | _     | _    | _     | _    | _     | _        | _     | _   | _    | _        | _        | _   | _     |
|                                  | Men            | _        | _     | _    | _     | _    | _     | _    | _     | _    | _     | _    | _     | _        | _     | _   | _    | _        | _        | _   | _     |
|                                  | All            | _        | _     | _    | _     | _    | _     | _    | _     | _    | _     | _    | _     | _        | _     | _   | _    | _        | _        | _   | _     |
| Russian Federation               | Women          | 51       | _     | _    | _     | _    | _     | (2)  | 2     | _    | _     | _    | 2     | (2)      | (1)   | 6   | 19   | 23       | 2        | _   | 50    |
|                                  | Men            | 78       | _     | (1)  | _     | (2)  | 1     | (2)  | _     | _    | _     | _    | 1     | (5)      | _     | 29  | 34   | 11       | _        | _   | 74    |
|                                  | All            | 129      | _     | (1)  | _     | (2)  | 1     | (4)  | 2     | _    | _     | _    | 3     | (7)      | (1)   | 35  | 53   | 34       | 2        | _   | 124   |
| Rwanda                           | Women          | 1        | _     | _    | _     | _    | _     | _    | _     | _    | _     | _    | _     | _        | _     | _   | 1    | _        | _        | _   | 1     |
|                                  | Men            | _        | _     | _    | _     | _    | _     | _    | _     | _    | _     | _    | _     | _        | _     | _   | _    | _        | _        | _   | _     |
|                                  | All            | 1        | _     | _    | _     | _    | _     | _    | _     | _    | _     | _    | _     | _        | _     | _   | 1    | _        | _        | _   | 1     |
| Saint Kitts and Nevis            | Women          | -        | _     | _    | _     | _    | _     | _    | _     | _    | _     | _    | _     | _        | _     | _   | _    | _        | _        | _   | _     |
|                                  | Men            | _        | _     | _    | _     | _    | _     | _    | _     | _    | _     | _    | _     | _        | _     | _   | _    | _        | _        | _   | _     |
|                                  | All            | _        | _     | _    | _     | _    | _     | _    | _     | _    | _     | _    | _     | _        | _     | _   | _    | _        | _        | _   | _     |
| Saint Lucia                      | Women          | 1        | _     | _    | _     | _    | _     | _    | _     | _    | _     | _    | _     | _        | _     | _   | _    | 1        | _        | _   | 1     |
|                                  | Men            | _        | _     | _    | _     | _    | _     | _    | _     | _    | _     | _    | _     | _        | _     | _   | _    | _        | _        | _   | _     |
|                                  | All            | 1        | _     | _    | _     | _    | _     | _    | _     | _    | _     | _    | _     | _        | _     | _   | _    | 1        | _        | _   | 1     |
| Saint Vincent and the Grenadines | Women          | _        | _     | _    | _     | _    | _     | _    | _     | _    | _     | _    | _     | _        | _     | _   | _    | _        | _        | _   |       |
|                                  | Men            | _        | _     | _    | _     | _    | _     | _    | _     | _    | _     | _    | _     | _        | _     | _   | _    | _        | _        | _   | _     |
|                                  | All            | _        | _     | _    | _     | _    | _     | _    | _     | _    | _     | _    | _     | _        | _     | _   | _    | _        | _        | _   | _     |
| Samoa                            | Women          | _        | _     | _    | _     | _    | _     | _    | _     | _    | _     | _    | _     | _        | _     | _   | _    | _        | _        | _   |       |
|                                  | Men            | _        | _     | _    | _     | _    | _     | _    | _     | _    | _     | _    | _     | _        | _     | _   | _    | _        | _        | _   | _     |
|                                  | All            | _        | _     | _    | _     | _    | _     | _    | _     | _    | _     | _    | _     | _        | _     | _   | _    | _        | _        | _   | _     |

|                        | As at 31 Decem | ber 2020 | P-    | -5   | P     | -4   | P-    | -3   | P-    | -2   | P-    | -1   | Movei | nent su | nmary |     | As a | t 31 Dec | ember 20 | 021 |       |
|------------------------|----------------|----------|-------|------|-------|------|-------|------|-------|------|-------|------|-------|---------|-------|-----|------|----------|----------|-----|-------|
| Country of nationality | Gender         | Total    | Appt. | Sep.    | Other | P-5 | P-4  | P-3      | P-2      | P-1 | Total |
| San Marino             | Women          | _        | _     | _    | _     | _    | _     | _    | _     | _    | _     | _    | _     | _       | _     | _   | _    | _        | _        | _   | _     |
|                        | Men            | _        | _     | _    | _     | _    | _     | _    | _     | _    | _     | _    | _     | _       | _     | _   | _    | _        | _        | _   | -     |
|                        | All            | _        | _     | _    | _     | _    | _     | _    | _     | _    | _     | _    | _     | _       | _     | _   | _    | _        | _        | _   | _     |
| Sao Tome and Principe  | Women          | _        | _     | _    | _     | _    | _     | _    | _     | _    | _     | _    | _     | _       | _     | _   | _    | _        | _        | _   | _     |
|                        | Men            | _        | _     | _    | _     | _    | _     | _    | _     | _    | _     | _    | _     | _       | _     | _   | _    | _        | _        | _   | _     |
|                        | All            | _        | _     | _    | _     | _    | _     | _    | _     | _    | _     | _    | _     | _       | _     | _   | _    | _        | _        | _   | _     |
| Saudi Arabia           | Women          | _        | _     | _    | _     | _    | _     | _    | _     | _    | _     | _    | _     | _       | _     | _   | _    | _        | _        | _   | _     |
|                        | Men            | _        | _     | _    | _     | _    | _     | _    | _     | _    | _     | _    | _     | _       | _     | _   | _    | _        | _        | _   | _     |
|                        | All            | _        | _     | _    | _     | _    | _     | _    | _     | _    | _     | _    | _     | _       | _     | _   | _    | _        | _        | _   | _     |
| Senegal                | Women          | -        | _     | _    | _     | _    | _     | _    | _     | _    | _     | _    | _     | _       | _     | _   | _    | _        | _        | _   | _     |
|                        | Men            | 3        | _     | _    | _     | _    | _     | _    | _     | _    | _     | _    | _     | _       | _     | _   | _    | 3        | _        | _   | 3     |
|                        | All            | 3        | _     | _    | _     | _    | _     | _    | _     | _    | _     | _    | _     | _       | _     | _   | _    | 3        | _        | _   | 3     |
| Serbia                 | Women          | _        | _     | _    | _     | _    | _     | _    | _     | _    | _     | _    | _     | _       | _     | _   | _    | _        | _        | _   | _     |
|                        | Men            | _        | _     | _    | _     | _    | _     | _    | _     | _    | _     | _    | _     | _       | _     | _   | _    | _        | _        | _   | _     |
|                        | All            | _        | _     | _    | _     | _    | _     | _    | _     | _    | _     | _    | _     | _       | _     | _   | _    | _        | _        | _   | _     |
| Seychelles             | Women          | -        | _     | _    | _     | _    | _     | _    | _     | _    | _     | _    | _     | _       | _     | _   | _    | _        | _        | _   | _     |
|                        | Men            | _        | _     | _    | _     | _    | _     | _    | _     | _    | _     | _    | _     | _       | _     | _   | _    | _        | _        | _   | _     |
|                        | All            | _        | _     | _    | _     | _    | _     | _    | _     | _    | _     | _    | _     | _       | _     | _   | _    | _        | _        | _   | _     |
| Sierra Leone           | Women          | _        | _     | _    | _     | _    | _     | _    | _     | _    | _     | _    | _     | _       | _     | _   | _    | _        | _        | _   | _     |
|                        | Men            | _        | _     | _    | _     | _    | _     | _    | _     | _    | _     | _    | _     | _       | _     | _   | _    | _        | _        | _   | _     |
|                        | All            | _        | _     | _    | _     | _    | _     | _    | _     | _    | _     | _    | _     | _       | _     | _   | _    | _        | _        | _   | _     |
| Singapore              | Women          | -        | _     | _    | _     | _    | _     | _    | _     | _    | _     | _    | _     | _       | _     | _   | _    | _        | _        | _   | _     |
|                        | Men            | _        | _     | _    | _     | _    | _     | _    | _     | _    | _     | _    | _     | _       | _     | _   | _    | _        | _        | _   | _     |
|                        | All            | _        | _     | _    | _     | _    | _     | _    | _     | _    | _     | _    | _     | _       | _     | _   | _    | _        | _        | _   | _     |
| Slovakia               | Women          | _        | _     | _    | _     | _    | _     | _    | _     | _    | _     | _    | _     | _       | _     | _   | _    | _        | _        | _   | _     |
|                        | Men            | _        | _     | _    | _     | _    | _     | _    | _     | _    | _     | _    | _     | _       | _     | _   | _    | _        | _        | _   | _     |
|                        | All            | _        | _     | _    | _     | _    | _     | _    | _     | _    | _     | _    | _     | _       | _     | _   | _    | _        | _        | _   | _     |
| Slovenia               | Women          | _        | _     | _    | _     | _    | _     | _    | _     | _    | _     | _    | _     | _       | _     | _   | _    | _        | _        | _   |       |
|                        | Men            | _        | _     | _    | _     | _    | _     | _    | _     | _    | _     | _    | _     | _       | _     | _   | _    | _        | _        | _   | _     |
|                        | All            | _        | _     | _    | _     | _    | _     | _    | _     | _    | _     | _    | _     | _       | _     | _   | _    | _        | _        | _   | _     |

|                        | As at 31 Decem | ber 2020 | P-    | -5   | P     | -4   | P-    | .3   | P     | -2   | P-    | -1   | Move  | ment sun | nmary |     | As a | t 31 Dec | ember 20 | 021 |       |
|------------------------|----------------|----------|-------|------|-------|------|-------|------|-------|------|-------|------|-------|----------|-------|-----|------|----------|----------|-----|-------|
| Country of nationality | Gender         | Total    | Appt. | Sep.     | Other | P-5 | P-4  | P-3      | P-2      | P-1 | Total |
| Solomon Islands        | Women          | _        | _     | _    | _     | _    | _     | _    | _     | _    | _     | _    | _     | _        | _     | _   | _    | _        | _        | _   |       |
|                        | Men            | _        | _     | _    | _     | _    | _     | _    | _     | _    | _     | _    | _     | _        | _     | _   | _    | _        | _        | _   | _     |
|                        | All            | _        | _     | _    | _     | _    | _     | _    | _     | _    | _     | _    | _     | _        | _     | _   | _    | _        | _        | _   | _     |
| Somalia                | Women          | _        | _     | _    | _     | _    | _     | _    | _     | _    | _     | _    | _     | _        | _     | _   | _    | _        | _        | _   | _     |
|                        | Men            | _        | _     | _    | _     | _    | _     | _    | _     | _    | _     | _    | _     | _        | _     | _   | _    | _        | _        | _   | _     |
|                        | All            | _        | _     | _    | _     | _    | _     | _    | _     | _    | _     | _    | _     | _        | _     | _   | _    | _        | _        | _   | _     |
| South Africa           | Women          | 2        | _     | _    | _     | _    | _     | _    | _     | _    | _     | _    | _     | _        | _     | 1   | 1    | _        | _        | _   | 2     |
|                        | Men            | _        | _     | _    | _     | _    | _     | _    | _     | _    | _     | _    | _     | _        | _     | _   | _    | _        | _        | _   | _     |
|                        | All            | 2        | _     | _    | _     | _    | _     | _    | _     | _    | _     | _    | _     | _        | _     | 1   | 1    | _        | _        | _   | 2     |
| South Sudan            | Women          | -        | _     | _    | _     | _    | _     | _    | _     | _    | _     | _    | -     | _        | _     | _   | _    | _        | _        | _   | _     |
|                        | Men            | _        | _     | _    | _     | _    | _     | _    | _     | _    | _     | _    | _     | _        | _     | _   | _    | _        | _        | _   | _     |
|                        | All            | _        | _     | _    | _     | _    | _     | _    | _     | _    | _     | _    | _     | _        | _     | _   | _    | _        | _        | _   | _     |
| Spain                  | Women          | 61       | _     | (2)  | _     | _    | 1     | _    | _     | _    | _     | _    | 1     | (2)      | (1)   | 8   | 33   | 17       | 1        | _   | 59    |
|                        | Men            | 42       | _     | _    | _     | _    | 2     | _    | _     | _    | _     | _    | 2     | _        | _     | 12  | 16   | 16       | _        | _   | 44    |
|                        | All            | 103      | _     | (2)  | _     | _    | 3     | _    | _     | _    | _     | _    | 3     | (2)      | (1)   | 20  | 49   | 33       | 1        | _   | 103   |
| Sri Lanka              | Women          | -        | _     | _    | _     | _    | _     | _    | _     | _    | _     | _    | -     | _        | _     | _   | _    | _        | _        | _   | _     |
|                        | Men            | _        | _     | _    | _     | _    | _     | _    | _     | _    | _     | _    | _     | _        | _     | _   | _    | _        | _        | _   | _     |
|                        | All            | _        | _     | _    | _     | _    | _     | _    | _     | _    | _     | _    | _     | _        | _     | _   | _    | _        | _        | _   | _     |
| Sudan                  | Women          | _        | _     | _    | _     | _    | _     | _    | _     | _    | _     | _    | _     | _        | _     | _   | _    | _        | _        | _   |       |
|                        | Men            | 4        | _     | _    | _     | _    | _     | _    | _     | _    | _     | _    | _     | _        | _     | 1   | 2    | 1        | _        | _   | 4     |
|                        | All            | 4        | _     | _    | _     | _    | _     | _    | _     | _    | _     | _    | _     | _        | _     | 1   | 2    | 1        | _        | _   | 4     |
| Suriname               | Women          | -        | _     | _    | _     | _    | _     | _    | _     | _    | _     | _    | _     | _        | _     | _   | _    | _        | _        | _   |       |
|                        | Men            | _        | _     | _    | _     | _    | _     | _    | _     | _    | _     | _    | _     | _        | _     | _   | _    | _        | _        | _   | _     |
|                        | All            | _        | _     | _    | _     | _    | _     | _    | _     | _    | _     | _    | _     | _        | _     | _   | _    | _        | _        | _   | _     |
| Sweden                 | Women          | _        | _     | _    | _     | _    | _     | _    | _     | _    | _     | _    | _     | _        | _     | _   | _    | _        | _        | _   | _     |
|                        | Men            | _        | _     | _    | _     | _    | _     | _    | _     | _    | _     | _    | _     | _        | _     | _   | _    | _        | _        | _   | _     |
|                        | All            | _        | _     | _    | _     | _    | _     | _    | _     | _    | _     | _    | _     | _        | _     | _   | _    | _        | _        | _   | _     |
| Switzerland            | Women          | 9        | _     | _    | _     | (1)  | _     | _    | _     | _    | _     | _    | _     | (1)      | _     | _   | 7    | 1        | _        | _   | 8     |
|                        | Men            | 6        | _     | (1)  | _     | _    | _     | (1)  | _     | _    | _     | _    | _     | (2)      | _     | 1   | 1    | 2        | _        | _   | 4     |
|                        | All            | 15       | _     | (1)  | _     | (1)  | _     | (1)  | _     | _    | _     | _    | _     | (3)      | _     | 1   | 8    | 3        | _        | _   | 12    |

|                        | As at 31 Decem | ber 2020 | P-    | -5   | P     | -4   | P-    | P-3 P-2 |       | -2 P- |       | -1   | Mover | nent sur | nmary | As at 31 December 2021 |     |     |     |     |       |
|------------------------|----------------|----------|-------|------|-------|------|-------|---------|-------|-------|-------|------|-------|----------|-------|------------------------|-----|-----|-----|-----|-------|
| Country of nationality | Gender         | Total    | Appt. | Sep. | Appt. | Sep. | Appt. | Sep.    | Appt. | Sep.  | Appt. | Sep. | Appt. | Sep.     | Other | P-5                    | P-4 | P-3 | P-2 | P-1 | Total |
| Syrian Arab Republic   | Women          | 3        | _     | _    | _     | _    | _     | _       | _     | _     | _     | _    | _     | _        | _     | 2                      | 1   | _   | _   | _   | 3     |
|                        | Men            | 5        | _     | _    | _     | _    | _     | _       | _     | _     | _     | _    | _     | _        | _     | _                      | 2   | 3   | _   | _   | 5     |
|                        | All            | 8        | _     | _    | _     | _    | _     | _       | _     | _     | _     | _    | _     | _        | _     | 2                      | 3   | 3   | _   | _   | 8     |
| Tajikistan             | Women          | _        | _     | _    | _     | _    | _     | _       | _     | _     | _     | _    | _     | _        | _     | _                      | _   | _   | _   | _   | _     |
|                        | Men            | _        | _     | _    | _     | _    | _     | _       | _     | _     | _     | _    | _     | _        | _     | _                      | _   | _   | _   | _   | _     |
|                        | All            | _        | _     | _    | _     | _    | _     | _       | _     | _     | _     | _    | _     | _        | _     | _                      | _   | _   | _   | _   | _     |
| Thailand               | Women          | _        | _     | _    | _     | _    | _     | _       | _     | _     | _     | _    | _     | _        | _     | _                      | _   | _   | _   | _   | _     |
|                        | Men            | _        | _     | _    | _     | _    | _     | _       | _     | _     | _     | _    | _     | _        | _     | _                      | _   | _   | _   | _   | _     |
|                        | All            | _        | _     | _    | _     | _    | _     | _       | _     | _     | _     | _    | _     | _        | _     | _                      | _   | _   | _   | _   | -     |
| Timor-Leste            | Women          | -        | _     | _    | -     | _    | _     | _       | _     | _     | _     | _    | _     | _        | _     | _                      | _   | _   | _   | _   | _     |
|                        | Men            | _        | _     | _    | _     | _    | _     | _       | _     | _     | _     | _    | _     | _        | _     | _                      | _   | _   | _   | _   | -     |
|                        | All            | _        | _     | _    | _     | _    | _     | _       | _     | _     | _     | _    | _     | _        | _     | _                      | _   | _   | _   | _   | -     |
| Togo                   | Women          | _        | _     | _    | _     | _    | _     | _       | _     | _     | _     | _    | _     | _        | _     | _                      | _   | _   | _   | _   | _     |
|                        | Men            | _        | _     | _    | _     | _    | _     | _       | _     | _     | _     | _    | _     | _        | _     | _                      | _   | _   | _   | _   | -     |
|                        | All            | _        | _     | _    | _     | _    | _     | _       | _     | _     | _     | _    | _     | _        | _     | _                      | _   | _   | _   | _   | -     |
| Tonga                  | Women          | -        | _     | _    | _     | _    | _     | _       | _     | _     | _     | _    | _     | _        | _     | _                      | _   | _   | _   | _   | -     |
|                        | Men            | _        | _     | _    | _     | _    | _     | _       | _     | _     | _     | _    | _     | _        | _     | _                      | _   | _   | _   | _   | _     |
|                        | All            | _        | _     | _    | _     | _    | _     | _       | _     | _     | _     | _    | _     | _        | _     | _                      | _   | _   | _   | _   | _     |
| Trinidad and Tobago    | Women          | 2        | _     | _    | _     | _    | _     | _       | _     | _     | _     | _    | _     | _        | _     | 1                      | 1   | _   | _   | _   | 2     |
|                        | Men            | _        | _     | _    | _     | _    | _     | _       | _     | _     | _     | _    | _     | _        | _     | _                      | _   | _   | _   | _   | -     |
|                        | All            | 2        | _     | _    | _     | _    | _     | _       | _     | _     | _     | _    | _     | _        | _     | 1                      | 1   | _   | _   | _   | 2     |
| Tunisia                | Women          | 3        | _     | _    | _     | _    | _     | _       | _     | _     | _     | _    | _     | _        | _     | _                      | 3   | _   | _   | _   | 3     |
|                        | Men            | 4        | _     | _    | _     | _    | _     | _       | _     | _     | _     | _    | _     | _        | _     | _                      | 3   | 1   | _   | _   | 4     |
|                        | All            | 7        | _     | _    | _     | _    | _     | _       | _     | _     | _     | _    | _     | _        | _     | _                      | 6   | 1   | _   | _   | 7     |
| Türkiye                | Women          | _        | _     | _    | _     | _    | _     | _       | _     | _     | _     | _    | _     | _        | _     | _                      | _   | _   | _   | _   | _     |
|                        | Men            | _        | _     | _    | _     | _    | _     | _       | _     | _     | _     | _    | _     | _        | _     | _                      | _   | _   | _   | _   | _     |
|                        | All            | _        | _     | _    | _     | _    | _     | _       | _     | _     | _     | _    | _     | _        | _     | _                      | _   | _   | _   | _   | _     |
| Turkmenistan           | Women          | _        | _     | _    | _     | _    | _     | _       | _     | _     | _     | _    | _     | _        | _     | _                      | _   | _   | _   | _   |       |
|                        | Men            | _        | _     | _    | _     | _    | _     | _       | _     | _     | _     | _    | _     | _        | _     | _                      | _   | _   | _   | _   | _     |
|                        | All            | _        | _     | _    | _     | _    | _     | _       | _     | _     | _     | _    | _     | _        | _     | _                      | _   | _   | _   | _   | _     |

|  | As at 31 Decem | ber 2020 | P-    | -5   | P-    | -4   | P-3   |      | P-2   |      | P-I   |      | Movement summary |      |       | As at 31 December 2021 |     |     |     |     |       |
|--|----------------|----------|-------|------|-------|------|-------|------|-------|------|-------|------|------------------|------|-------|------------------------|-----|-----|-----|-----|-------|
| Country of nationality                               | Gender         | Total    | Appt. | Sep. | Appt.            | Sep. | Other | P-5                    | P-4 | P-3 | P-2 | P-1 | Total |
| Tuvalu   | Women          | _        | _     | _    | _     | _    | _     | _    | _     | _    | _     | _    | _                | _    | _     | _                      | _   | _   | _   | _   | _     |
|  | Men            | _        | _     | _    | _     | _    | _     | _    | _     | _    | _     | _    | _                | _    | _     | _                      | _   | _   | _   | _   | _     |
|  | All            | _        | _     | _    | _     | _    | _     | _    | _     | _    | _     | _    | _                | _    | _     | _                      | _   | _   | _   | _   | _     |
| Uganda   | Women          | -        | -     | -    | -     | _    | -     | _    | -     | -    | -     | -    | _                | _    | _     | -                      | _   | -   | -   | -   | _     |
|  | Men            | _        | _     | _    | _     | _    | _     | _    | _     | _    | _     | _    | _                | _    | _     | _                      | _   | _   | _   | _   | _     |
|  | All            | _        | _     | _    | _     | _    | _     | _    | _     | _    | _     | _    | _                | _    | _     | _                      | _   | _   | _   | _   | _     |
| Ukraine  | Women          | _        | _     | _    | _     | _    | _     | _    | _     | _    | _     | _    | _                | _    | _     | _                      | _   | _   | _   | _   | _     |
|  | Men            | 3        | _     | _    | _     | _    | _     | _    | _     | _    | _     | _    | _                | _    | _     | _                      | 2   | 1   | _   | _   | 3     |
|  | All            | 3        | _     | _    | _     | _    | _     | _    | _     | _    | _     | _    | _                | _    | _     | _                      | 2   | 1   | _   | _   | 3     |
| United Arab Emirates                                 | Women          | -        | _     | _    | _     | _    | _     | _    | _     | _    | _     | _    | _                | _    | _     | _                      | _   | _   | _   | _   |       |
|  | Men            | _        | _     | _    | _     | _    | _     | _    | _     | _    | _     | _    | _                | _    | _     | _                      | _   | _   | _   | _   | _     |
|  | All            | _        | _     | _    | _     | _    | _     | _    | _     | _    | _     | _    | _                | _    | _     | _                      | _   | _   | _   | _   | _     |
| United Kingdom of Great Britain and Northern Ireland | Women          | 40       | _     | _    | _     | _    | 1     | (1)  | _     | _    | _     | _    | 1                | (1)  | _     | 10                     | 18  | 12  | _   | _   | 40    |
|  | Men            | 33       | _     | _    | _     | _    | _     | _    | _     | _    | _     | _    | _                | _    | _     | 5                      | 13  | 15  | _   | _   | 33    |
|  | All            | 73       | _     | _    | _     | _    | 1     | (1)  | _     | _    | _     | _    | 1                | (1)  | _     | 15                     | 31  | 27  | _   | _   | 73    |
| United Republic of Tanzania                          | Women          | _        | _     | _    | _     | _    | _     | _    | _     | _    | _     | _    | _                | _    | _     | _                      | _   | _   | _   | _   |       |
|  | Men            | _        | _     | _    | _     | _    | _     | _    | _     | _    | _     | _    | _                | _    | _     | _                      | _   | _   | _   | _   | _     |
|  | All            | _        | _     | _    | _     | _    | _     | _    | _     | _    | _     | _    | _                | _    | _     | _                      | _   | _   | _   | _   | _     |
| United States of America                             | Women          | 36       | _     | _    | _     | (1)  | _     | (1)  | _     | _    | _     | _    | _                | (2)  | _     | 6                      | 12  | 15  | 1   | _   | 34    |
|  | Men            | 28       | _     | _    | _     | (1)  | 2     | _    | _     | _    | _     | _    | 2                | (1)  | 1     | 8                      | 13  | 9   | _   | _   | 30    |
|  | All            | 64       | _     | _    | _     | (2)  | 2     | (1)  | _     | _    | _     | _    | 2                | (3)  | 1     | 14                     | 25  | 24  | 1   | _   | 64    |
| Uruguay  | Women          | 5        | _     | _    | _     | _    | _     | _    | _     | _    | _     | _    | _                | _    | _     | _                      | 5   | _   | _   | _   | 5     |
|  | Men            | 1        | _     | _    | _     | _    | _     | _    | _     | _    | _     | _    | _                | _    | _     | _                      | 1   | _   | _   | _   | 1     |
|  | All            | 6        | _     | _    | _     | _    | _     | _    | _     | _    | _     | _    | _                | _    | _     | _                      | 6   | _   | _   | _   | 6     |
| Uzbekistan   | Women          | _        | _     | _    | _     | _    | _     | _    | _     | _    | _     | _    | _                | _    | _     | _                      | _   | _   | _   | _   |       |
|  | Men            | _        | _     | _    | _     | _    | _     | _    | _     | _    | _     | _    | _                | _    | _     | _                      | _   | _   | _   | _   | _     |
|  | All            | _        | _     | _    | _     | _    | _     | _    | _     | _    | _     | _    | _                | _    | _     | _                      | _   | _   | _   | _   | _     |
| Vanuatu  | Women          | _        | _     | _    | _     | _    | _     | _    | _     | _    | _     | _    | _                | _    | _     | _                      | _   | _   | _   | _   |       |
|  | Men            | _        | _     | _    | _     | _    | _     | _    | _     | _    | _     | _    | _                | _    | _     | _                      | _   | _   | _   | _   | _     |
|  | All            | _        | _     | _    | _     | _    | _     | _    | _     | _    | _     | _    | _                | _    | _     | _                      | _   | _   | _   | _   | _     |

|                                    | As at 31 Decem | ber 2020 | P-5   |      | P     | -4         | P     | P-3  |       | P-2  |       | P-1  |       | Movement summary |       |     | As at 31 December 2021 |     |     |     |      |  |
|------------------------------------|----------------|----------|-------|------|-------|------------|-------|------|-------|------|-------|------|-------|------------------|-------|-----|------------------------|-----|-----|-----|------|--|
| Country of nationality             | Gender         | Total    | Appt. | Sep. | Appt. | Sep.       | Appt. | Sep. | Appt. | Sep. | Appt. | Sep. | Appt. | Sep.             | Other | P-5 | P-4                    | P-3 | P-2 | P-1 | Tota |  |
| Venezuela (Bolivarian Republic of) | Women          | 1        | _     | (1)  | _     | _          | _     | _    | _     | _    | _     | _    | _     | (1)              | _     | _   | _                      | _   | _   | _   | -    |  |
|                                    | Men            | _        | _     | _    | _     | _          | _     | _    | _     | _    | _     | _    | _     | _                | _     | _   | _                      | _   | _   | _   | _    |  |
|                                    | All            | 1        | _     | (1)  | _     | _          | _     | _    | _     | _    | _     | _    | _     | (1)              | _     | _   | _                      | _   | _   | _   | _    |  |
| Viet Nam                           | Women          | _        | _     | _    | _     | _          | _     | _    | _     | _    | _     | _    | _     | _                | _     | _   | _                      | _   | _   | _   | -    |  |
|                                    | Men            | _        | _     | _    | _     | _          | _     | _    | _     | _    | _     | _    | _     | _                | _     | _   | _                      | _   | _   | _   | -    |  |
|                                    | All            | _        | _     | _    | _     | _          | _     | _    | _     | _    | _     | _    | _     | _                | _     | _   | _                      | _   | _   | _   | -    |  |
| Yemen                              | Women          | _        | _     | _    | _     | _          | _     | _    | _     | _    | _     | _    | _     | _                | _     | _   | _                      | _   | _   | _   | -    |  |
|                                    | Men            | _        | _     | _    | _     | _          | _     | _    | _     | _    | _     | _    | _     | _                | _     | _   | _                      | _   | _   | _   | -    |  |
|                                    | All            | _        | _     | _    | _     | _          | _     | _    | _     | _    | _     | _    | _     | _                | _     | _   | _                      | _   | _   | _   | -    |  |
| Zambia                             | Women          | _        | _     | _    | _     | _          | _     | _    | _     | _    | _     | _    | _     | _                | _     | _   | _                      | _   | _   | _   | _    |  |
|                                    | Men            | _        | _     | _    | _     | _          | _     | _    | _     | _    | _     | _    | _     | _                | _     | _   | _                      | _   | _   | _   | -    |  |
|                                    | All            | _        | _     | _    | _     | _          | _     | _    | _     | _    | _     | _    | _     | _                | _     | _   | _                      | _   | _   | _   | -    |  |
| Zimbabwe                           | Women          | _        | _     | _    | _     | _          | _     | _    | _     | _    | _     | _    | _     | _                | _     | _   | _                      | _   | _   | _   | _    |  |
|                                    | Men            | _        | _     | _    | _     | _          | _     | _    | _     | _    | _     | _    | _     | _                | _     | _   | _                      | _   | _   | _   | -    |  |
|                                    | All            | _        | _     | _    | _     | _          | _     | _    | _     | _    | _     | _    | _     | _                | _     | _   | _                      | _   | _   | _   | -    |  |
| Subtotal                           | Women          | 472      | -     | (5)  | -     | (9)        | 11    | (8)  | 3     | -    | -     | -    | 14    | (22)             | (3)   | 89  | 208                    | 159 | 5   | -   | 461  |  |
|                                    | Men            | 399      | _     | (5)  | 1     | <b>(7)</b> | 12    | (6)  | _     | _    | _     | _    | 13    | (18)             | 1     | 97  | 175                    | 123 | _   | _   | 395  |  |
|                                    | All            | 871      | _     | (10) | 1     | (16)       | 23    | (14) | 3     | _    | _     | _    | 27    | (40)             | (2)   | 186 | 383                    | 282 | 5   | _   | 856  |  |
| State of Palestine                 | Women          | -        | -     | -    | -     | _          | _     | _    | _     | -    | -     | _    | _     | -                | -     | -   | -                      | -   | -   | _   | -    |  |
|                                    | Men            | _        | _     | _    | _     | _          | _     | _    | _     | _    | _     | _    | _     | _                | _     | _   | _                      | _   | _   | _   | -    |  |
|                                    | All            | _        | _     | _    | _     | _          | _     | _    | _     | _    | _     | _    | _     | _                | _     | _   | _                      | _   | _   | _   | -    |  |
| Stateless                          | Women          | _        | _     | _    | _     | _          | _     | _    | _     | _    | _     | _    | _     | _                | _     | _   | _                      | _   | _   | _   | _    |  |
|                                    | Men            | _        | _     | _    | _     | _          | _     | _    | _     | _    | _     | _    | _     | _                | _     | _   | _                      | _   | _   | _   | -    |  |
|                                    | All            | _        |       |      |       |            |       |      |       |      |       |      |       |                  |       |     |                        |     |     |     |      |  |
| Total                              | Women          | 472      | _     | (5)  | _     | (9)        | 11    | (8)  | 3     | _    | _     | _    | 14    | (22)             | (3)   | 89  | 208                    | 159 | 5   | _   | 461  |  |
|                                    | Men            | 399      | _     | (5)  | 1     | <b>(7)</b> | 12    | (6)  | _     | _    | _     | _    | 13    | (18)             | 1     | 97  | 175                    | 123 | _   | _   | 395  |  |
|                                    | All            | 871      | _     | (10) | 1     | (16)       | 23    | (14) | 3     | _    | _     | _    | 27    | (40)             | (2)   | 186 | 383                    | 282 | 5   | _   | 856  |  |

Table 3
Secretariat staff by category, grade and funding source as at 31 December 2021

| Total  | Staff administered<br>by UNDP (not in<br>Umoja) | Position funding from other assessed and jointly funded activities | Extrabudgetary  | Peacekeeping<br>budget | Regular budget <sup>a</sup> | Category/grade              |
|--------|---|--|-----------------|------------------------|-----------------------------|-----------------------------|
| 10141  | e moju)   | Jonney Januara delivines   | 2m we wage wary |                        | riegarar oaager             |                             |
| _      | _   | _  | _               | _                      | _                           | Professional and higher     |
| 1      | _   | -  | -               | _                      | 1                           | DSG                         |
| 72     | _   | 1  | 18              | 4                      | 49                          | USG                         |
| 73     | 2   | 2  | 9               | 14                     | 46                          | ASG                         |
| 196    | 3   | 5  | 50              | 36                     | 102                         | D-2                         |
| 601    | 2   | 16   | 178             | 103                    | 302                         | D-1                         |
| 1 917  | 5   | 96   | 505             | 348                    | 963                         | P-5                         |
| 4 293  | 4   | 391  | 1 267           | 950                    | 1 681                       | P-4                         |
| 4 624  | 15  | 376  | 1 420           | 1 136                  | 1 677                       | P-3                         |
| 1 290  | _   | 91   | 604             | 145                    | 450                         | P-2                         |
| 27     | _   | 4  | 9               | 1                      | 13                          | P-1                         |
| 390    | _   | 181  | 9               | _                      | 200                         | INT                         |
| 11     | _   | _  | _               | _                      | 11                          | R                           |
| 146    | _   | 25   | 28              |                        | 93                          | T                           |
| 13 641 | 31  | 1 188  | 4 097           | 2 737                  | 5 588                       | Subtotal                    |
| -      | _   | _  | _               | -                      | _                           | Field Service               |
| 32     | _   | _  | _               | 26                     | 6                           | FS-7                        |
| 424    | _   | 3  | 2               | 323                    | 96                          | FS-6                        |
| 1 490  | _   | 23   | 7               | 1 092                  | 368                         | FS-5                        |
| 1 184  | _   | 33   | 1               | 889                    | 261                         | FS-4                        |
| 9      | _   | 2  | _               | 6                      | 1                           | FS-3                        |
| 3 139  | _   | 61   | 10              | 2 336                  | 732                         | Subtotal                    |
| _      | _   | _  | _               | _                      | _                           | General Service and related |
| 80     | 10  | 2  | 49              | 6                      | 13                          | NPO-D                       |
| 574    | 105   | 17   | 220             | 122                    | 110                         | NPO-C                       |
| 1 358  | 351   | 15   | 182             | 506                    | 304                         | NPO-B                       |
| 651    | 402   | 2  | 44              | 104                    | 99                          | NPO-A                       |
| 958    | 97  | 87   | 153             | 55                     | 566                         | G-7                         |
| 3 595  | 224   | 685  | 637             | 476                    | 1 573                       | G-6                         |
| 4 671  | 121   | 399  | 540             | 1 966                  | 1 645                       | G-5                         |
| 3 927  | 78  | 351  | 159             | 2 249                  | 1 090                       | G-4                         |
| 1 925  | 135   | 78   | 52              | 1 151                  | 509                         | G-3                         |
| 799    | 333   | 31   | 13              | 89                     | 333                         | G-2                         |
| 24     | 3   | 15   | _               | _                      | 6                           | G-1                         |
| 83     | _   | 2  | _               | _                      | 81                          | TC                          |
| 286    | _   | 7  | _               | 3                      | 276                         | SS                          |
| 33     | _   | _  | _               | _                      | 33                          | LT                          |
| 18     | _   | _  | _               | _                      | 18                          | PIA                         |
| 18 982 | 1 859   | 1 691  | 2 049           | 6 727                  | 6 656                       | Subtotal                    |
| 35 762 | 1 890   | 2 940  | 6 156           | 11 800                 | 12 976                      | Total                       |

<sup>&</sup>lt;sup>a</sup> The 5,588 Professional staff in posts funded from the regular budget include 3,116 staff members serving against posts subject to geographical distribution.

**188/189** 22-25063

Table 4
Summary of high-level changes to previous report, including to tables and figures

| Sections                            | Main changes   |  |  |  |  |  |  |  |
|-------------------------------------|--|--|--|--|--|--|--|--|
| All                                 | Information on the Deputy Secretary-General is presented in separate columns and rows across all tables, rather than being included under the Under-Secretary-General category.  |  |  |  |  |  |  |  |
|                                     | The Analytical section introduced in the reports for 2019 (A/75/591) and 2020 (A/76/570 and A/76/570/Corr.1) has been superseded by the recommendation of the Advisory Committee on Administrative and Budgetary Questions to include more analysis of the changes in the staff population, which has been embedded throughout the report. |  |  |  |  |  |  |  |
|                                     | Lines have been added in tables throughout the report to aid the reading of data in tables.  |  |  |  |  |  |  |  |
| II ("All staff of the Secretariat") | The following tables and figures have been updated:  |  |  |  |  |  |  |  |
|                                     | • Table 5: Beirut now shown as a "C" hardship category duty station, a change from "D" in the previous report (A/76/570 and A/76/570/Corr.1)   |  |  |  |  |  |  |  |
|                                     | • Table 9: New table introduced to show the number and percentage of staff in the Professional and higher categories by grade as at 31 December for 2017 to 2021   |  |  |  |  |  |  |  |
|                                     | • Table 10: "Change from 2020" column added  |  |  |  |  |  |  |  |
|                                     | • Figure IV: Comparable data for 2020 provided   |  |  |  |  |  |  |  |
|                                     | • Table 12: "Change from 2020" column added  |  |  |  |  |  |  |  |
|                                     | • Figure VI: Comparable figure for 2020 removed and data for 2020 added in parentheses   |  |  |  |  |  |  |  |
|                                     | • Table 14: "Change from 2020" column added  |  |  |  |  |  |  |  |
|                                     | • Table 15: "Change from 2020" column added  |  |  |  |  |  |  |  |
|                                     | • Table 16: Comparable data for 2020 provided in columns   |  |  |  |  |  |  |  |
|                                     | • Table 31 of the previous report removed  |  |  |  |  |  |  |  |
| III ("Staff movements")             | The following tables and figures are new or have been updated:   |  |  |  |  |  |  |  |
|                                     | • Table 19: Reassignment data included under "Internal movements" with accompanying footnote   |  |  |  |  |  |  |  |
| IV ("Staff subject to the           | The following tables and figures are new or have been updated:   |  |  |  |  |  |  |  |
| system of desirable ranges")        | • Table 28: "Change from 2020" added to "Total" column   |  |  |  |  |  |  |  |
| Annex                               | Former table 1.D in the annex to the previous report has been moved to section II as table 8; former table 22 in the previous report has been moved to the annex as new table 1.D  |  |  |  |  |  |  |  |

22-25063 **189/189**